

...power in your garden



Product Range www.webbgardenpower.co.uk



Power in your garden...

Webb stands for quality; Finely crafted machines enhanced by modern technology. Our products are some of the best on the market for the perfect finish, whatever your needs.

Webb products are built with practicality in mind, they are easy to use and maintain; designed for people who want a machine that will suit their needs.

You can also be assured that Webb are concerned with more than just the cut of your grass, we offer environmentally friendly petrol products with energyefficient, low emission engines plus a range of push, electric & cordless machines too.

To find out more information about the products featured in this brochure visit *www.webbgardenpower.co.uk.*

Webb...Naturally

Contents

Cordless



Lawnmower	3
Linetrimmer	3
Hedgetrimmers	4
Tiller	4 5
Battery	5
Rear Roller Lawnmowers	6
	-
Lawnmowers	
Cylinders	8
Electric	10
Petrol	13
Ride-On	23
Scarifiers & Rakers	
Electric	26
Petrol	26
Tillers	
Petrol	28
Linetrimmers	
Electric	30
Petrol	32
Brushcutters	
Petrol	33
Hedgetrimmers	
Electric	35
Petrol	36
	50
Multi Cutter	
Petrol	38
Blower & Vacuums	
Petrol	39
Shredders	
Electric	41
Chainsaws	
Electric	43
Petrol	43
Features	
Lawnmowers	46



Cordless Range Zero Cables, Zero Emissions.



Give yourself the freedom away from cables & the hassle of petrol machines with the cordless range from Webb.

There are two different voltages in the Webb range, the lightweight 20V range & the more powerful 40V range for our Rear Rollers.

The light but powerful Webb 20V cordless range of garden tools offers customers convenience and flexibility. Each tool in the range comes complete with a battery charger that features a fast-charging 1.5Ah slot, so a battery only takes 80 minutes to charge (2Ah only).

The Lithium-ion batteries hold their charge and don't degrade in storage, which is an important consideration for choosing garden tools, which may not be used on a daily basis. However, if you do find yourself with an uncharged battery and don't want to wait, you can easily swap it with the battery of any other Webb 20V products in the range as they have been designed to use the same, easily interchangeable battery.

Lightweight and compact, all products in the range can be easily stored in a garage or a garden shed while taking up minimum room when not in use.

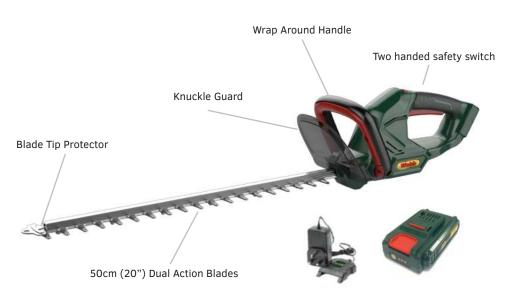
With no emissions and lower running and maintenance costs than petrol equivalents and no power cables to contend with, the new Webb Cordless range provides total convenience and ease of use.

The 40V range features two Rear Roller mowers. The roller mower is ideal for a more formal garden, as you'll be left with a traditional British lawn stripe; and, thanks to a 43cm cut, it will cover a small to medium sized area in quick time.

Moving over to a cordless Lawnmower also means you can be freed from not only the cable, when using an electric mower, or the majority of the annual maintance associated with a petrol engine.







50cm (20") 20V Cordless **Hedgetrimmer with Battery** & 1.5Ah Charger

WEV20HT

Equipped with expansive 50cm-long doublesided blades and harnessing a substantial 20v of cutting-edge lithium-ion battery-power, the high-performance Webb WEV20HT is a fast, fuss-free way to keep your hedges and shrubs in trim! Charger and 2Ah battery included.

Powered By

Up to 45 Minutes Runtime



Blade Tip Protector

Double Sided Cutting Blades





20V Long Reach Hedgetrimmer with Battery & 1.5Ah Charger WEV20PHT

Featuring a high-performance 20v lithiumion battery and combining an extendable shaft with an articulating cutter-head, the Webb WEV20PHT is a powerful, comfortable and safe way to look-after high and/ or awkwardly positioned hedges! Battery (2Ah) and charger supplied as standard.

Up to 45 Minutes Runtime





Extendable Shaft 1.96-2.56m Telescopic Range

50cm (20") Dual Action Blades







Weight



Four position pivoting head (90° to -45°)



Double safety trigger



20V 2Ah Lithium-ion Battery WEV20B2

A 20v lithium-ion battery-pack compatible with all the machines in Webb's cordless handheld range. Fits: WEV20LT Line Trimmer, WEV20HT Hedgetrimmer & WEV20PHT Long Reach Hedgetrimmer, WEV20TIL Garden Tiller & WEV20LM33 Lawnmower



Interchangeable with all of the 20V Webb products




20v 2Ah Lithium Battery (Samsung Cells)



rear-discharging and mulching, so it's highly ABS deck Neb 40\ Split rear roller Single lever height of cut adjustment

3 in 1: Collect, Mulch or Rear Discharge





versatile for a roller-mower; and it comes with a spacious 60-litre grass-collector that delivers a substantial cut in downtime. The Webb WERR17LISPX2 runs for up to 20 minutes on with one battery and is based around a light robust ABS deck.

Supplied with

2 x Batteries & Charger

Sanli 40V 4Ah Battery Mower cutting standard = Up to 20mins with One 4Ah Battery



Cylinder Mowers For the traditional cut





Webb hand-push cylinder mowers are a perfect addition to your garden - you'll enjoy tool-less height adjustment, roomy front-mounted collection-bags and a stripe-producing rear rollers. These mowers have been equipped to give an expert finish with minimal maintenance-requirements compared to a petrol-powered mower.

46cm (18") 'Contact Free' Sidewheel Lawnmower WEH18

With no cable to hold you back, no noisy engine to disturb your neighbours and a widest-in-class 46cm cut, this traditional hand-push cylinder-mower from Webb is the ideal choice for those maintaining a large lawn in a built-up residential area. Its contactless blade design reduces wear for stay-sharp durability; while its rear-roller will furnish your lawn with an attractive striped finish. The Webb WEH18 comes with a roomy grass-collector and weighs a mere 21kg.

Side wheels for longer grass

Webb

46cm (18") 5 bladed hardened steel contact less cutting cylinder

18 inch 46 Cutting Width



Tool free height of cut adjustment

22 Litre Collection Bag

2 piece rear roller

Simple cylinder adjustment



30cm (12") Roller Hand Lawnmower WEH12R

Boasting a precision-machined five-blade cylinder and a large rear-roller, this designclassic from long-established British brand Webb will produce a super-neat striped finish that will be the envy of your neighbours! Durability-features include a chain-drive and a steel/alloy deck; convenience-features include tool-free cylinder-adjustment and an 18-litre grassbag. The Webb WEH12R weighs-in at only 11.1kg.

Large rear roller for stripes







Electric Mowers Convenient and simple mowers









Classic 40cm (16") Electric Rotary Lawnmower WEER40

Enjoy the powerful performance provided by a hefty 1800w electric motor and cover a mid-sized lawn in quick-time with this top-of-the-range 40cm mains rotarymower from Webb's superior 'Classic' line! Durability-features include a robust poly cutter-deck and a cable-pull protector; convenience-features include single-lever cutting-height selection and a 'bag full' indicator. The Webb WEER40 comes with a 50-litre catcher and a 10-metre power-lead.



Single Lever Height Adjustment





Soft Grip Handles



Classic Mowers Quality and Value Range





Webb Classic mowers have been designed and built with quality and value in mind. Featuring durable steel cutter-decks, large mesh collection-bags and sharp, clean-cutting metal blades, these machines are great if you're just starting-out with a garden.

Steel Deck

Our 'Classic'-range petrol lawnmowers are based around steel decks these are lightweight and resistant to impact damage and corrosion.

Webb Engines

Webb overhead valve engines power all of the lawnmowers in this range. These four stroke air cooled motors have many benefits compared to older 'flathead' types, including improved emissions-performance and reduced oil consumption.

Metal Blades

Metal blades are generally sharper than plastic ones, which means cleaner, neater and more precise results with less stress on the grass. They can also be easily sharpened for increased blade life.









Classic 41cm (16") Self Propelled Petrol Rotary Lawnmower WER410SP

Offering effort-saving self-propulsion and boasting a compact 41cm working-width, this classic petrol rotary-mower from trusted British brand Webb will come into its own on smaller lawns with slopes and/ or rough-grass areas to negotiate. Quality features include simple single-point cuttingheight adjustment; a space-saving foldable handlebar; and a powerful but fuel-efficient Webb DVO130 132cc Engine. The Webb WER410SP is built around a robust steel deck, but nevertheless weighs-in at just 26kg.




Cutting Width

Powered By

25-75mm

7 Cutting Heights

Collection Ca



Classic 51cm (20") Self Propelled Petrol Rotary Lawnmower WER510SP

A wide 51cm cut works with power-driven rear-wheels to make the British-designed Webb WER510SP 'Classic' a great choice for gardeners looking to quickly cover a large area with minimal effort expended! It is superbly well-equipped, featuring as it does four-in-one mowing; a large-displacement Webb DV0173 173cc Engine; a downtimecutting 65-litre grassbag; and large, manoeuvrability-enhancing drive-wheels. The following cutting-options are provided: bagging; mulching; side/rear-discharge.

Powered By

25-75mm

7 Cuttina Heiaht









Supreme Mowers Supreme in it's standards





Webb Supreme mowers are a great addition to your garden-machinery collection! With industry leading Briggs & Stratton engines, quick-release folding handles and large bagging capacities across the entire range, these machines are a powerful, convenient and fast way to manage your lawn.

Steel Deck

Our 'Supreme' range petrol lawnmowers are based around steel decks, these are lightweight and resistant to impact damage and corrosion.

Briggs & Stratton Engines

Powered by engines from the world's largest producer of air cooled petrol motors for outdoor power equipment. You know you'll be able to rely on the engine for years to come; that's why 9 out of 10 leading lawnmower brands count on Briggs & Stratton to power more of their products than any other manufacturer.


Wash Port

A simple and effective way to clean the underside of your cutter deck after use. All that's required is to hook up a hosepipe, turn on the tap, run the engine briefly, and the job's done!





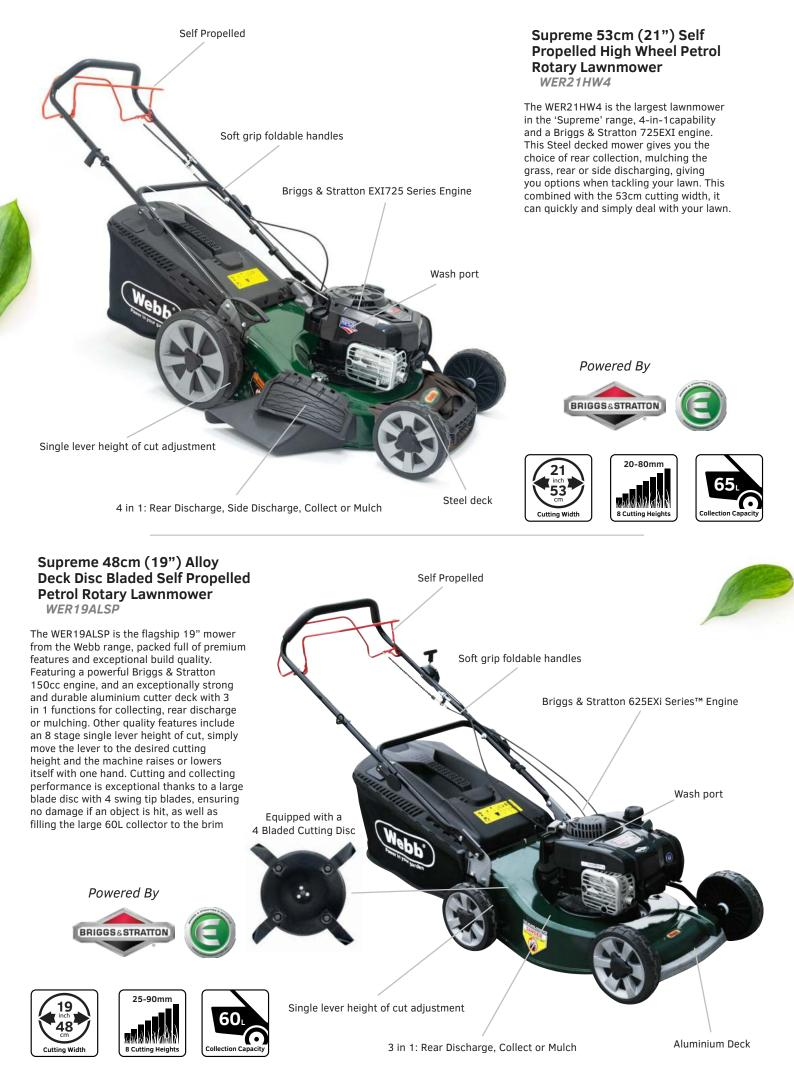




affordable price, this superbly well-equipped petrol rotary-mower from long-established British brand Webb is worth serious consideration if you're looking to get that bit of extra quality for your money. With an option to either side-discharge, collection or mulching the grass this steel-decked, Briggs & Stratton powered 46cm lawnmower can easily tackle any job your garden lawn presents.



Supreme 46cm (18") Petrol





Equipped with a rear-mounted roller and constructed around a hard wearing ABS cutter-deck, this superbly well-engineered machine from leading UK brand Webb will appeal to gardeners who appreciate a classic striped finish and rugged build-quality. It employs top-end Briggs & Stratton power, so you can be sure of superior performance and unwavering reliability; and it's able to either mulch, rear-discharge or collect, so it's ideally placed to handle typically variable British conditions. The self-propelled Webb WERR17SP 'Supreme' has a 43cm width-ofcut and is supplied with a 60-litre catcher; a combination that makes it suitable for medium- to large-scale domestic use.

6 Cutting Heights



Ride-On Mowers For the larger gardens







76cm (30") Ride-On Lawnmower with Collector

One of the most compact ride-ons in production, the 76cm Webb WE12530 is the ideal machine for gardeners looking to make their first step-up from a larger walk-behind mower! It offers three-in-one mowing and features a multi-speed manual transmission, so it will prove highly adaptable; and it boasts a tight 60cm turning-radius that works with its compact dimensions to optimise manoeuvrability. A 176-litre catcher means lengthy runs between emptyingbreaks; while Webb's employment of premium Briggs & Stratton power guarantees superior performance and reliability.

24-75mm

ollection C

76cm (30") Ride-On Lawnmower with Collector & Hydrostatic Drive

WE12530HYDRO

Webb brings you a true ride-on mower with the flexibility of a rotary mower, the performance of a Briggs & Stratton 344cc PowerBuilt[™] engine and a 76cm cutting deck, making this mower ideal for the larger garden. Our ride-on comes with all of the quality features that you would expect from any Webb mower including 10" front and 15" rear wheels, electric start, a hydrostatic transmission and a fully enclosed engine for quieter operation.

Powered By

BRIGGS&STRATTON

24-75mm

6 Cutting Heights

lection Ca



Scarifiers & Rakers For that lawn tidy up








178mm Wheel Diameter

ball bearing wheels


Tillers A great tool for your grow-your-own project





Hand Held Machines Power in your hands





Looking after your garden is about more than just mowing your lawn, so we've developed a range of hand-held machines that will assist you in tackling all those other jobs; from hedgetrimming and leaf clearance, through to edge tidying and brushcutting.

With a choice between electric, petrol or cordless power, you can be confident you'll find the perfect work partner for your particular garden; and whichever machine you choose, it will enable you to spend a whole lot more time enjoying your outdoor space.









Cutting Head included



56cm (22") Petrol Wheeled Line Trimmer WEPWT

The Webb WEPWT, with its 56cm cutting width and four 4mm nylon line, is perfectly equipped for when you need to clear weeds and long grass from your large garden or open space, where a handheld line trimmer is either not powerful or big enough. The 35cm wheels ensure it can easily navigate over uneven ground & the 161cc Webb engine gives you an impressive cutting power.



Powered By







26cc 2 Stroke Petrol Curved Shaft Linetrimmer WELT26

High-powered, but nevertheless lightweight and easy to handle, this entry-level curved-shaft petrol grass-trimmer from Webb is worth serious consideration if you're looking to upgrade from your old, under performing mains-driven strimmer. An anti-vibration system combines with a harness and 'loop'-type handle to ensure it ticks every box in terms of user-comfort; while its high-performance full-crank engine and large-diameter line (2.4mm) work to provide excellent cutting-capability. Weighs only 5.4kg.

Fitted with

CHAMPIO

Spark Plug

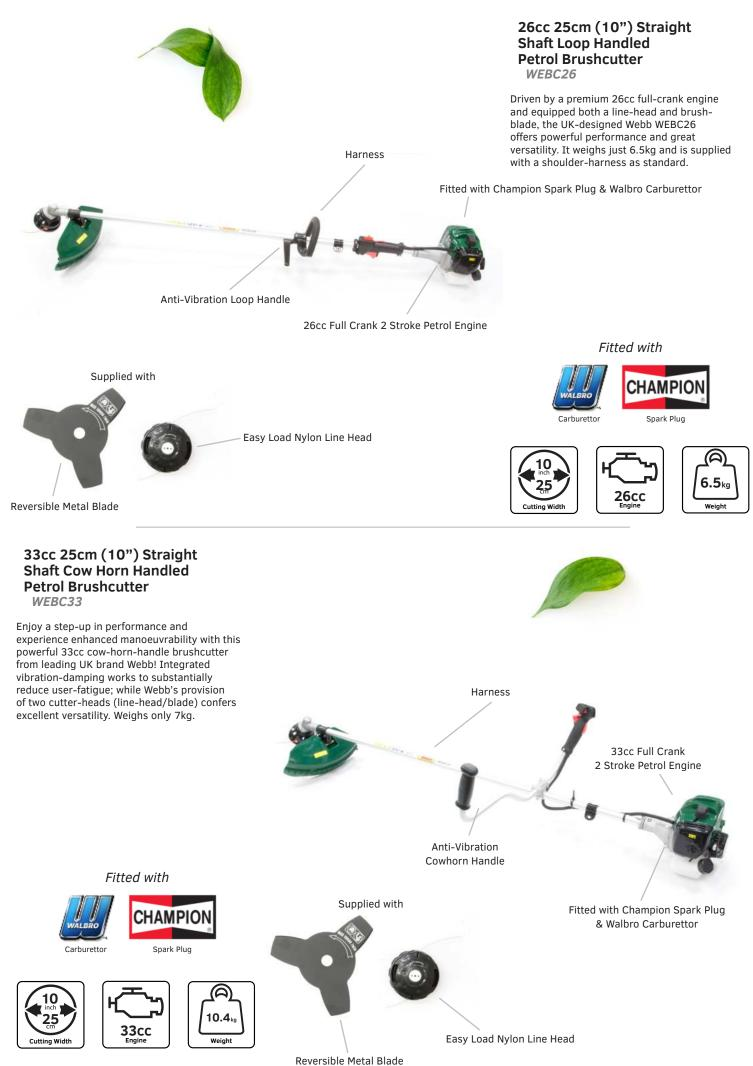


Carburettor






4 x 4mm cutting Line




Discover more at www.webbgardenpower.co.uk





500w





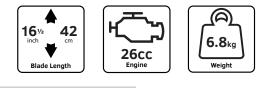
26cc Petrol Split Shaft Long Reach Petrol Hedgetrimmer WEPHT26

Perfectly balanced and with an overall length of 230cm, this long-reach machine from trusted British brand Webb makes the job of taming tall hedges both comfortable and safe! Quality features include a high-torque 26cc full-crank engine; a 90 degree cutter-head for enhanced flexibility; and vibration-damping for low-effort operation. Harness included.



Fitted with







42cm (16.5") Dual Action Blades

Max Cutting Diameter: 25mm

28 Teeth

WEPKLRT

Enjoy the ultimate in hedgecutting convenience and experience premium Kawasaki power with this 27cc pro-duty long-reach machine from venerable British brand Webb! It offers a raft of attractive features, including an articulating cutter-head that makes it possible to achieve the perfect working-angle; an anti-vibration system for low-effort operation; and lengthy double-sided blades for a speedy work-rate. Weighs 8.7kg.



26cc Full Crank 2 Stroke Petrol Engine

Loop Handle

Fitted with Champion Spark Plug

Anti Vibration Harness











Equipped with a premium 140cc Briggs & Stratton engine, offering a sizeable 58cm working-width and supplied with a sizable 150-litre Collector, the top-quality Webb WEWBVAC Petrol Vacuum is a powerful, fast and convenient way to clear leaves and debris from both lawn and hard standing areas! It features ball-bearing wheels for easy pushing; an adjustable working-height for superior flexibility of use, The optional hose kit enables the user to reach all the hard reach areas and the scarifier cassette is optional extra to allow you to manicure your lawn. The Optional brush aids the lifting of wet leaves and debris.

Powered By











Petrol Walk Behind Vacuum Hose WEWBVACHOSE

Giving you an easy way to accurately clear up leaves and debris which is then mulched and collected by the vacuum.



Petrol Walk Behind Blower Brush Cassette WEWBVACBRUSH

This brush cassette means you can easily remove debris on hard standing areas using the walk behind vacuum.



Petrol Walk Behind Vacuum Scarifier Cassette WEWBVACSCAR

This scarifier cassette means you can deal with the thatch, surface debris & dead moss whilst you are using the walk behind vacuum.


Shredders For the tidying up







Chainsaws For pruning, felling & harvesting...



40cm (16") 2200 Watt **Electric Chainsaw** WEECS402200


Offering great power from a 2200w motor and boasting a large 40cm bar & chain, this high-performance mains-electric chainsaw

2200w

Bar Length

Ш

6m Cable



40cm (16") 45cc **Petrol Chainsaw** WEPCS16

With a 45cc 2-Stroke engine & 16" (40cm) guide bar makes this WEPCS16 a lightweight yet power machine. Capable of tackling your garden jobs; such as chopping firewood, pruning & DIY tasks.





46cm (18") 50cc Petrol Chainsaw WEPCS18

With a 50cc 2-Stroke engine & 18" (44cm) guide bar makes this WEPCS18 a lightweight yet power machine. Capable of tackling your garden jobs; such as chopping firewood, pruning & DIY tasks.







18 ΔΔ Bar Length





















We know that buying a lawnmower can be a confusing time...

There are many different features to consider, so we've explained some of the key aspects and attributes of our lawnmowers in order to help you decide which machine best meets your needs.



Electric Start

Forget about strenuous pull-starts and get mowing with zero hassle when you get your hands on an advanced electric-start machine.



Rear Roller

Our line of rear-roller machines will lay-down a traditional British stripe as you mow. The roller also has the advantage of enabling you to cut up to and over the lawn edge, thereby doing away with the need to tidy-up with a strimmer.



Single Lever Height Adjustment

All of our Webb rotary-mowers feature a single height-adjustment lever - this is the quickest and easiest way to adapt to the condition of your lawn; simply set the lever to the required height and start mowing!



Mulch Plug

A mulch plug enables you to recycle grassclippings back into the soil. Once you have your mower equipped with a mulch plug, clippings are not collected, but are instead finely chopped and forced at high speed into the turf where they'll be practically invisible. The decomposing clippings then return nutrients to the soil, meaning you'll be simultaneously mowing and fertilising.



Metal Blades

Metal blades are generally sharper than plastic ones, which means cleaner, neater and more precise results with less stress on the grass. They can also be easily sharpened for increased blade-life.



Side Discharge

The side-discharge chute is perfect if you're mowing those rougher areas of your garden where collection isn't required. You simply lift the side-discharge flap, add the chute, fit the mulch plug ,and you're ready to go!



Wash Port

Most of our Supreme mowers are fitted with a deck-wash port that makes it quick and easy to remove corrosive, performance-limiting debris from the under-deck area after mowing. All that's required is to hook-up a hosepipe, turn-on the tap, run the engine briefly, and the job's done!



Quick Release Folding Handles


Models within the Supreme lawnmower ranges come equipped with quick-release handlebars, which fold down to make the machine more compact ready for storage or transport.



Cylinder Blades

It's an indisputable fact that cylinder blades deliver a superior cut compared to that produced by a rotary blade. This is because the grass is forced between the spinning cylinder-blades and the fixed straight blade, enabling it to be cut with a super-clean 'scissor'-like action. The sole disadvantage of the cylinder blade is that they're only suited for flat, uniform and stone-free lawns.

Notes







Power in your garden...

