

2023-2024




Teemore Engineering has been at the heart of innovation within the agricultural engineering sector for almost 50 years. During this time the products sourced, designed and produced have evolved to meet the requirements of modern dairy and beef farmers.

All manufactured goods are produced at Teemore's head office site based outside the village of Derrylin in Fermanagh where large stocks of finished products are stored ready for distribution. In more recent years a new storage depot was opened at Whitchurch in Shropshire in the heart of England where again goods are stock piled ready for distribution.

Teemore are a market leader in the design and production of cow cubicles. Our focus has revolved around the comfort of the cow and engineered to stand the test of time.

TEEMORE ENGINEERING QR CODES





OPEN YOUR PHONE CAMERA



FOCUS ON THE PRODUCT QR CODE



TAP THE POP-UP
TO OPEN THE
PRODUCT PAGE



BEEF PRODUCT BROCHURE

GATES & BARRIERS	.4
CUBICLES	.20
MATS & MATTRESSES	.24
RUBBER FLOORING	.28
DRINKERS	.32
CRUSHES & HANDLING	.38
FEEDERS	.52
VENTILATION	.56
PRODUCT INDEX	60

BEEF PRODUCT BROCHURE

GATES & BARRIERS

WE OFFER BOTH BESPOKE AND OFF THE SHELF GATING SOLUTIONS TO MEET ALL YOUR PENNING AND HANDLING NEEDS, WITH THE SAFETY OF BOTH LIVESTOCK AND HANDLERS A PRIORITY.

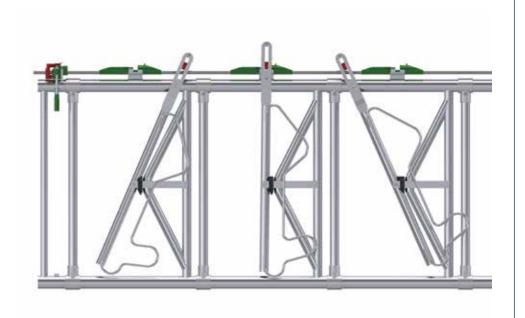
HEADLOCKS



handle has two positions; lock and feed



patented locking mechanism



Jourdain Safety IV Headlocks



Designed and manufactured to suit a wide range of ages and breeds of livestock maximising the safety and comfort for both the farmer and the animal. Unbeatable quality and durability these sturdy headlocks are built to last.

- Link up to 6 panels together
- Heifer/calf guards to close small dangerous spaces
- Anti-choke system to release a fallen animal
- Adjustable end pieces for ease of installation
- Pendulum bar is bushed at pivot point for increased longevity
- Adjustable collar width
- Hot dipped galvanised (ISO 9002 Certified)
- Release animals one by one or release all together





HEADLOCKS

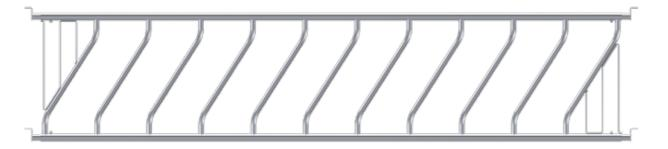




Bull Headlock

Reinforced headlock specifically designed for bulls. A must have for any bull pen creating a safe working environment when cleaning or bedding.

BARRIER





60mm & 76mm **Diagonal Feed Barrier**

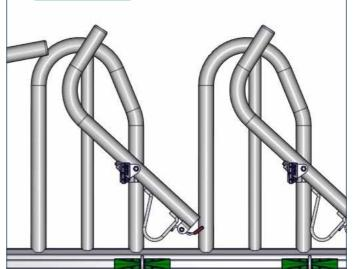


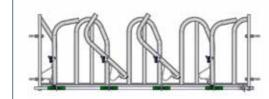
while reducing feed wastage. All standard sizes are kept in stock. Cost effective feed barrier option and suitable for various animal sizes making it a very popular choice by farmers.



Diagonal barrier complete with timber base is designed to swing open as a complete gate. Ideal for feed passages where access to penning is required on a regular basis. Standard sizes available in stock with bespoke sizes available on request.

HEADLOCKS





Feston Headlocks

The Feston headlock is constructed from 60mm tube welded to 76mm beam, ensuring durability when dealing with heavier cattle.

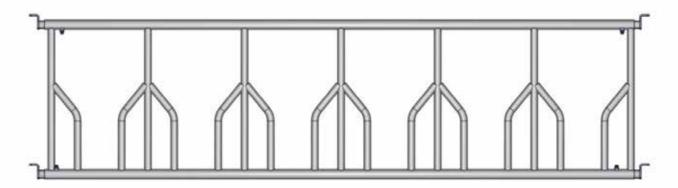
CUSTOMER TESTIMONIAL



"I've already been recommending it to fellow longhorn breeders! I haven't met a single other breeder who uses such a system. They either use ring feeders inside conventional open sheds, or dairy-style open sided feed fences with a single rail along the top. The Feston system has proved a real talking point for visitors on our farm. Blonde breeders, corn delivery drivers and sales reps alike have all been intrigued."

Jane Mycock Sycamore longhorns

BARRIER

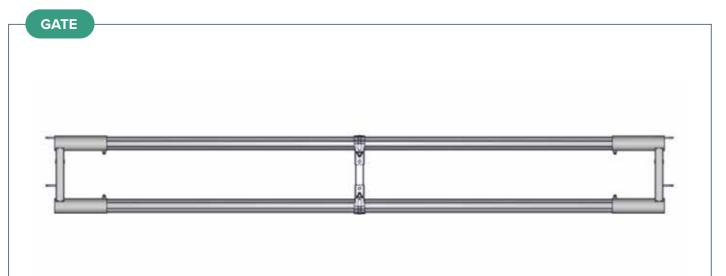


Feston Barrier

Feed Barrier option for horned cattle while reducing the possibility of calves escaping.

- spring steel top and bottom rail
- · adjustable end pieces for ease of fitting







2 Bar Fattening Feed Rail

The Jourdain 2 bar fattening feed rail is produced from 101mm octagonal tube and designed for beef cattle. It is extremely heavy duty and can be raise by rotation without having to remove it, making it ideal for a store to beef finishing shed.










3 Bar Fattening Feed Rail


The Jourdain 3 bar feed rail offers easy adjustment for different stock sizes. The three settings of the rail allow for greater adaptability to match stock sizes. The barrier is extremely heavy duty and works well for beef cattle and high stock ratios







5 bar standard back



5 bar drinker back

*Each gate comes in two parts – the Gate Back and the Gate End



5 Bar Standard Back


5 tubes made from tube ø 60mm, length 2.5m. Compatible with all 5 Bar Ends.



5 Bar Drinker Back

5 tubes made from tube ø 60mm, length 2.5m. Compatible with all 5 Bar Ends.





5 Bar Panel Gate

The Jourdain 5 Bar Panel Gate is most suited towards calves and young heifers. It is 1.15 meters in height and is available in various lengths from 0.6 – 7.0 meters.

GATE



Surlock 101 Brackets

Range of Surlock brackets for use with spring latch receivers.





5 Bar Square Gate

Heavy duty 5 bar centre latch square gate end is designed with 1 metre of telescopic adjustment within each size. This flexibility allows any opening to be catered for up to 7 metres.



GATE

GATE


Heavy duty 5 bar spring latch gate end is designed with 1 metre of telescopic adjustment within each size. This flexibility allows any opening to be fitted up to 7 metres.

5 Bar Drinker Trough Gate

Heavy duty 5 bar trough panel is designed with 1 metre

of telescopic adjustment within each size. This flexibility

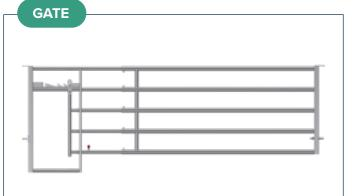
allows any opening to be catered for up to 7.3 metres.





Jourdain Heavy duty 5 bar drinker bowl panel is designed with 1 metre of telescopic adjustment within each size. This flexibility allows any opening to be catered for up to 7.3 metres.








Heavy duty 5 bar creep panel is designed with 1 metre of telescopic adjustment within each size. This flexibility allows any opening to be catered for up to 7.5 metres.

GATE **5 Bar Short Calf Creep Gate** Teemore heavy duty 5 bar creep panel is designed with 700mm of telescopic adjustment. This creep end is designed for short openings but can be incorporated into a longer panel if the size option is available.



1 metre of telescopic adjustment within each size. This flexibility allows any opening to be fitted up to 7.3 metres.



telescopic adjustment within each size. Ideal for dividing pens. 2 metre extension available by using long panel end.




4 Bar Square Gate

GATE

GATE

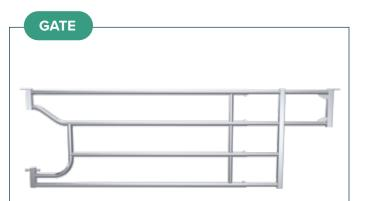
Heavy duty 4 bar centre latch square gate end is designed with 1 or 2 metres of telescopic adjustment within each size. 2 metre extension available by using long panel end.



metre extension available by using long panel end.

4 Bar Drinker Bowl Gate

Heavy duty 4 bar drinker bowl panel area designed with 1 metre of telescopic adjustment within each size. 2 metre extension available by using long panel end.

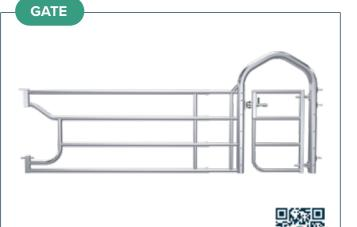


4 Bar Drinker Trough Gate

Heavy duty 4 bar trough panel is designed with 1 metre of telescopic adjustment within each size. 2 metre extension available by using long panel end.



Heavy duty 4 bar creep panel is designed with 700mm of telescopic adjustment. This creep end is designed for short openings but can be incorporated into a longer panel if the



4 Bar Access Arch Gate

Heavy duty 4 bar access arch panel is designed with 1 metre of telescopic adjustment within each size. Access gate available as separate piece



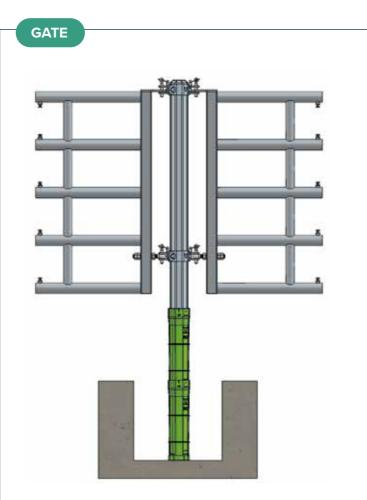
Heavy duty 4 bar creep panel is designed with 1 metre of telescopic adjustment within each size. This flexibility allows any opening to be catered for, up to 7.5 metres.



CUSTOMER TESTIMONIAL

"The use of the 5- bar access arch was crucial for this shed in County Cavan, "What we wanted was a good, natural flow, to keep animals calm when they go up the crush". The access arch was the ideal solution for this requirement."

Killashandra County Cavan





4 direction strap hanger

Strap Hangers

Range of strap hangers for use with Jourdain 101mm and 140mm octagonal posts.



Octagonal Posts & Clamps

Jourdain 101mm and 140mm stock friendly octagonal posts. The patented 8-sided shape eliminates the chance of rotating when either set in a socket or concrete.





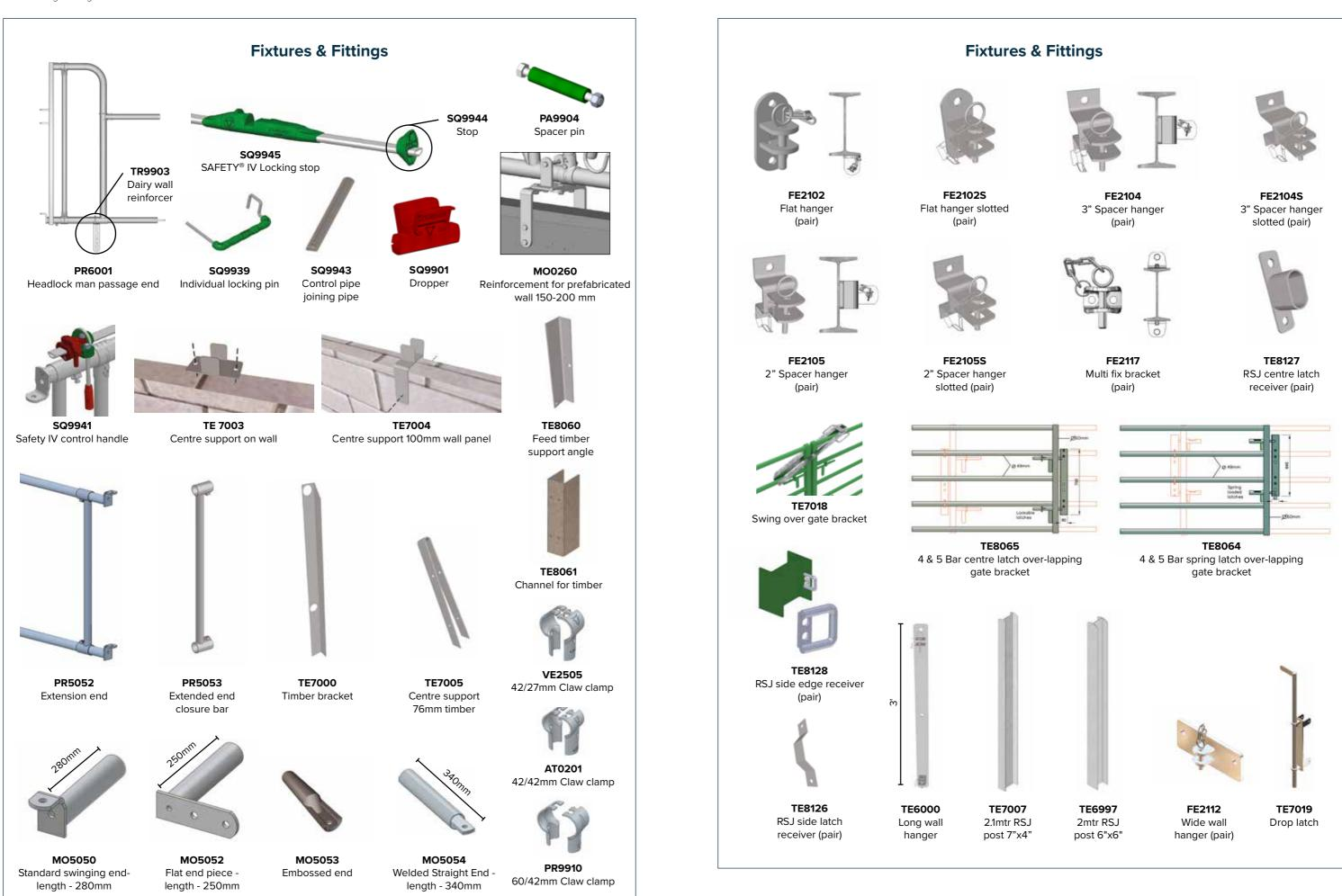
4 direction post hanger

Hangers

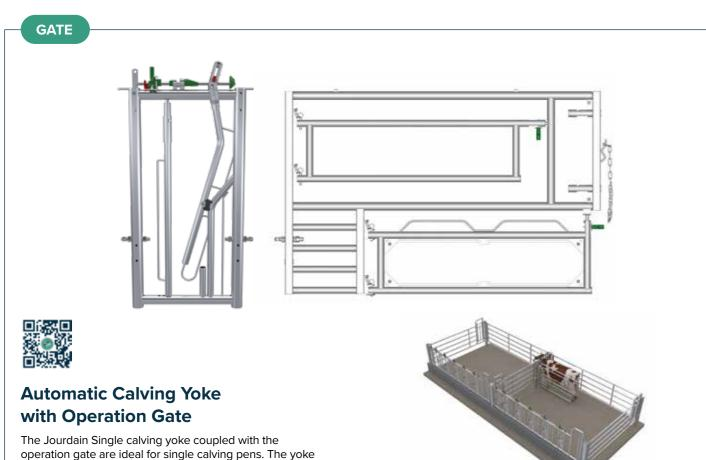
Range of hangers for use with 120mm box posts.

120mm Box Posts

The box post is ideal for any penning situation, especially in areas where gates are opened continuously. This is because the box post is a lot more secure, and eliminates posts turning.



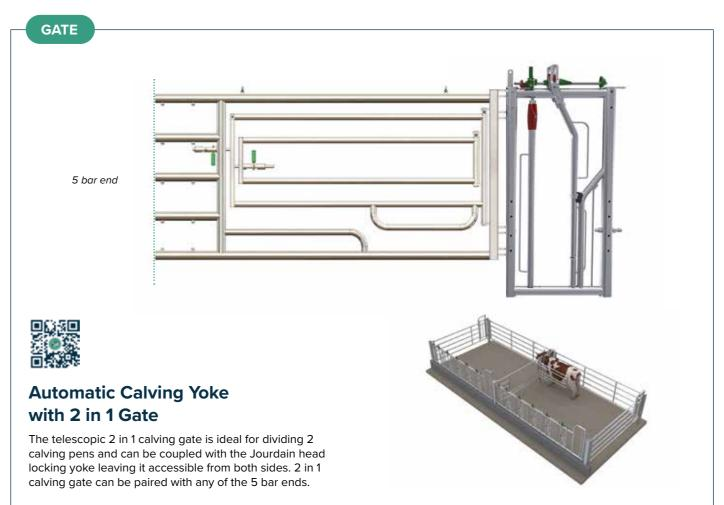
Teemore Engineering – **BEEF Product Brochure**

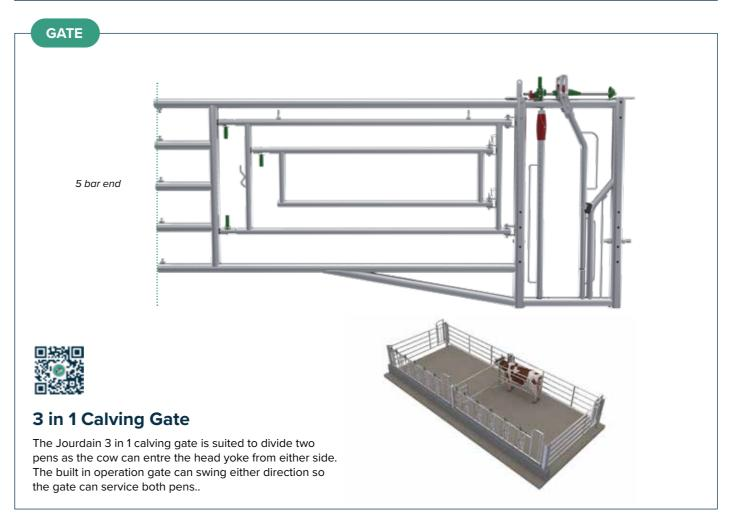


with the quick release mechanism and the lower bottom bar

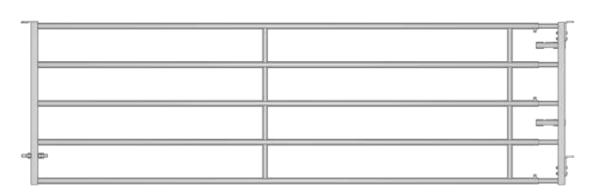
ensures the animals safety during calving.

Ex 5 Calving Gate and Operation Gate The Telescopic Jourdain Ex 5 Calving yoke can be incorporated into any of the 5 bar backs to create a pen divide. Hangers can be mounted on either side of the yoke on which to mount the operation gate.






GATE



Field Panel

Teemore's country style field gates are suitable for use in gaps ranging from 3.65m-4.87m. Ideal for entrances to fields around the farm.






Spring Latch Field Gate

Jourdain telescopic 5 bar field gate is commonly used for field access or smaller animal sheds. The Jourdain autolock latch ensures secure yet easy to use closure.



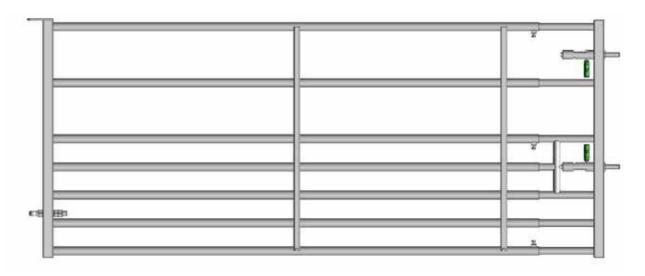


Drinker Bowl Field Panel

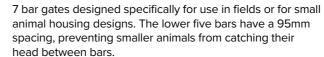
Jourdain telescopic 5 bar drinker bowl panel is ideal for dividing pens of small animals allowing them to share a drinker between the 2 groups.

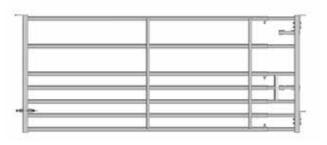


GATE



7 Bar Gate / Panel





GATE



Extendable Sheeted Doors 5ft + 6ft

Extendable sheeted doors are premanufactured on-site and sheeted once the specific size required is available. Made from 60 x 60mm with 50 x 50mm box insert, with double spring latches for secure closure.





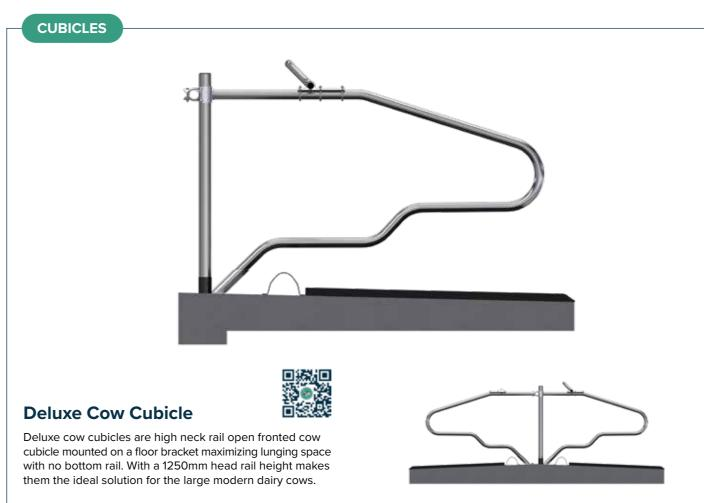
Teemore Engineering – **BEEF Product Brochure**

BEEF PRODUCT BROCHURE

CUBICLES

WORKING WITH FARMING EXPERTS, WE CONTINUE TO DEVELOP INNOVATIVE COW CUBICLE SOLUTIONS TO SUIT THE UK AND IRISH BEEF FARMING MARKETS.





Teemore Engineering – **BEEF Product Brochure**Cubicles

CUBICLES



Zig-Zag Head Rail

Zig zag neck rail increases neck rail height in the centre of each cubicle, creating a comfortable standing position, straighter lying and promotes cleaner cubicles. Can be retro fitted onto low neck rail cubicles to increase cow comfort.




Brisket Board Timber Bracket



Adjustable bracket, U-bolting to the bottom of cubicle loop, for attaching timber to act as a brisket board mounted at 45-degree angle to cubicle bed.





Teemore Engineering – BEEF Product Brochure

Mats & Mattresses

BEEF PRODUCT BROCHURE

MATS & MATTRESSES

WE CARRY A RANGE OF COW MATTRESSES THAT ALLOW YOUR HERD TO FEEL SAFE AND SECURE IN A CLEAN AND COMFORTABLE ENVIRONMENT, WITH CONFIDENCE IN THEIR FOOTING.

MATTRESSES




- 300kg/m³ (density)
- · 40mm Thickness with Cover
- 1,700mm Depth



Elista Mattress

A high density 100% latex mattress system designed to maximise heifer comfort. Covered with the new generation non slip top cover ensures an easy clean hygienic top surface.

MATTRESSES



- 240kg/m³ (density)
- 45mm Thickness with Cover
- First Generation Top Cover



Tempa Mattress

Tempa mattress is a 45mm thick, 100% latex mattress system. Covered with the 1st generation top cover, which has a granulated surface, this mattress provides grip and longevity.

Teemore Engineering – **BEEF Product Brochure** Mats & Mattresses

MATS • 23mm Thick • 5'10" x 3'9" Straight Edge • 5'10" x 3'8" Interlocking

The standard cow mat provides a good level of cow comfort suitable for dairy and suckler cows. The underside has a honeycomb design providing shock absorption with a hammer top design for increased grip.



The economy cow mat is a straight edge rubber cubicle mat. Ideal for shorter housing periods giving a vast improvement over concrete. This mat is 17mm thick with small impact studs on the bottom side.



Silage Pit Bags

The Silage Pit Bags are an environmentally friendly alternative for covering the base layer of polythene on grass or maize silage pits.




Dairy Scratchy -**Rubber Animal Scratcher**



The dairy scratchy allows cows to satisfy their natural need to scratch in order to shed parasites, scabs and mites. Ideal for farms where tail painting is used as a method of heat detection.

MATS

Standard Cow Mat



- 30mm Thick
- 1.8m x 1.14m
- 4% Slope

Interlocking Super Soft Mat

The super soft interlocking cow mat with a studded under surface provides maximum comfort for the modern dairy cow. This mat is 30mm thick, and 1.8m long. Spacers are available to ensure the mat aligns with the cubicle space.

MATS



- 38mm Thick
- 1.8m, 1.7m or 1.5m Depth
- Continuous Roll

Studded Rubber Roll



Continuous 18mm studded roll is ideal for use in cow, heifer and calf cubicle with sizes available to suit the various bed lengths. This continuous roll system is ideal for non-standard cubicle widths.

Teemore Engineering – BEEF Product Brochure


Rubber Flooring

BEEF PRODUCT BROCHURE

RUBBER FLOGRING

AT TEEMORE WE OFFER RUBBER FLOORINGS WHICH NOT ONLY SIGNIFICANTLY IMPROVE THE GRIP AND COMFORT FOR THE ANIMALS BUT SOME HAVE BEEN PROVEN TO REDUCE AMMONIA





Teemore Engineering – **BEEF Product Brochure** Rubber Flooring

RUBBER FLOORING



Max Grip 4 & 8

· x4 sides interlocking

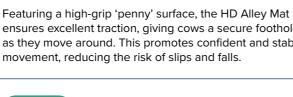
The max grip mat has a penny grip surface and is ideal for use in milking parlours, walkways and collecting yards providing a comfortable confident walking surface for dairy carousel-widget.





HD Alley Mat

ensures excellent traction, giving cows a secure foothold as they move around. This promotes confident and stable movement, reducing the risk of slips and falls.



MATS



- 18mm Thick
- 2210mm (w) x 305mm, 610mm, 915mm, 1,220mm (I)
- · 2 sides interlocking



Toe Piece Matting

The toe piece matting is designed for high volume areas. This mat is ideal for feeding areas especially. Provides excellent grip and comfort.



- 4.5mm Thick, 7kgm² (standard)
- 7.0mm Thick, 10kgm2 (heavy-duty)
- 1,200mm or 1,800mm x custom length

V Rubber Ramp Matting

Heavy duty rubber roll with high grip V shapes on top surface. Ideal for steep walkways or loading ramps.



Calving Pen Elista Mattress

The Elista calving mattress offers exceptional comfort, permanent hygiene and safety for your animals during birthing. Thanks to the rubber surface the product is waterproof, it improves sanitary conditions.



Sani-Feed

The acidic nature of animal feed has a damaging and corrosive effect of concrete, The Sani-Feed is an easy to clean barrier which protects the concrete.



Teemore Engineering – **BEEF Product Brochure**Drinkers

BEEF PRODUCT BROCHURE

DRINKERS

AT TEEMORE ENGINEERING, WE SUPPLY A FULL RANGE OF DRINKERS, TROUGHS AND BOWLS TO THE AGRICULTURE MARKET THAT CATERS FOR A WIDE VARIETY OF INSTALLATIONS TYPES AND SPECIFIC REQUIREMENTS.





Teemore Engineering – **BEEF Product Brochure** Drinkers

DRINKERS 2 Mtr Stainless Steel Bolt to Wall Drinker Bolt to wall drinker with screw cap for emptying. The drinker is tapered towards the emptying valve to ensure faster flow and a better wash out.

DRINKERS



DRINKERS

Bolt to Wall Drinker

The drinker is fully galvanised.



Teemore Stainless Steel Drinker

Single stainless-steel drinker complete with self-fill valve and bottom bung for easy draining/cleaning. Suitable for beef housing and calving pens. Water connection can be used from either side.



DRINKERS



Teemore Stainless Steel Single Bowl

The Teemore Stainless single bowl is ideal to place between two pens of beef stock, due to its stainless-steel design, paired if its ease of access for the animal to drink. Can also be easily used in heifer and calf housing units.

DRINKERS





Teemore Stainless Steel Double Bowl

The Teemore Stainless Double bowl is ideal to place between two pens of beef stock, due to its stainless-steel design, paired if its ease of access for the animal to drink. Can also be easily used in heifer and calf housing units.

DRINKERS





La Buvette Single Bowl

Single cast iron bowl with easy access ball valve.

DRINKERS





La Buvette Double Bowl

Double cast iron bowl complete with stainless steel valve cover. Ideally suited to mount between two pens.

Teemore Engineering – **BEEF Product Brochure**Drinkers





Standard Drinker

Self-filling plastic drinking bowl with optional rump rail, suitable for beef housing/ calving pen. Fitted with a bottom bung for easy drain, and water connection from the side.





Nozzle Drinker


Single cast iron nozzle fill bowl that can be plumbed from either top to bottom. The drinker is operated by the animal pressing its nose into the drinker, which opens the fill valve allowing water into the bowl.





Dumpy Drinker

JFC "Dumpy Tip-over Drinker' is a 3.5 litre tipping drinker bowl that allows the farmer to empty the bowl by the press of a button.



BEEF PRODUCT BROCHURE

CRUSHES & HANDLING

WITH YEARS OF ON-FARM EXPERIENCE, OUR TEAM CAN ADVISE ON THE MOST EFFECTIVE AND EFFICIENT OPTIONS FOR YOUR LIVESTOCK HANDLING NEEDS, FROM CALF DEHORNING CRATES TO HEAVY DUTY CRUSH AND RACE EQUIPMENT.





Teemore Crush Gate



The Teemore Engineering side lever gate with 3-piece front cage is the ideal gate for working with varied stock sizes and types, and those with larger horns.





Clipex Crush Gate



Clipex crush gate is a squeeze crush gate ideal for use with heavy cattle. Product is manufactured and galvanised to provide the best finish. Clipex crush gate is extremely heavy duty.

Teemore Engineering – BEEF Product Brochure



Universal Crush Gate

This crush gate designed for a one-man operation with automatic locking. Robust build to suit all types of beef or dairy animals.





Semi-Auto Crush Gate



This popular gate is a cost-effective solution to crush all races. The semi-automatic gate is suitable for one-man operations, with simple one lever operation.





Fully Automatic Crush Gate



Fully automatic crush gate, simple one-man operation, making it easier to handle larger numbers of cattle through the crush.





Morris Head Gate with One Piece Cage



Available with optional on-piece cage. This manually operated gate include the ability to adjust gate width to suit all stock types.





Head Scoop



Designed to take the challenging work out of dosing and treating cattle, ensuring both operator and animal safety.





Clipex Head Scoop



Designed to take the challenging work out of dosing and treating cattle, ensuring both operator and animal safety.

CRUSHES



Gallagher Load Bars

Load bars are an absolutely essential component if you want to start weighing your animals. The load bars are mounted under a platform or other flat surface that the animal walks on.

CRUSHES



EID data collection.



These high Performance Readers provide a super fast read of both HDX & FBX-B tags, and with an ergonomic and hard wearing design they are the perfect toll for portable



Gallagher Clocks

Gallagher's weigh-scales for animals are the first on the market to have integrated EID readers that simplify the weighing process and the collection of data from your livestock.



Anti-backing Bar

This portable anti backing bar is ideal for retaining the animals when in the crush race. Spring loaded operation.



Teemore Weigh Platform kit

Teemore's weigh platform is ideal for a fitted race and crush. Made from 4.5mm non-slip chequered aluminium and with a width of 660mm and 2139mm in length it is suited to any standard crush set-up. Kit comes as standard with WO data clock and 580/1500KG Cells.

CRUSHES



Crush Back / **Side Access Gate**

Simple robust gate ideal for the back or side access in any crush race. Incorporating a spring latch for extra security.


CRUSHES

CRUSHES



Guillotine Gate

This sliding gate is ideal for the back or centre of any modern handling system. Gives full control of livestock without entering the penning.





Post & Rail System

The post and rail system offers robust fixed railing with various design options available. Teemore offer a design service to aid our customer in designing their dream facilities. Teemore put handler and animal safety at the forefront of its handling facilities design.





Post & Panel System


The post and panel option offers a strong flexible crush, with excellent access to allow animals out at any point in the race. Ideal for drafting or releasing a down animal.



Jourdain Circular Handling System



Range of Jourdain handling system components such as the circular forcing pen, chicane and race.






Easy Handler

The easy handler is the ideal solution for any handling system. This product helps to direct cattle toward the race with minimal stress.





HANDLING





Maxi Handler

The maxi handler is the ideal solution for any handling system. This product helps to direct cattle toward the race with minimal stress.



CRUSHES



Clipex HDX 1100 Crush

The Clipex 1100 series is the ideal cattle crush to help keep cattle calm by creating a quiet environment.

CRUSHES





Clipex HDX 1500 Crush

1500 Series Cattle Crush Double Squeeze. Increase Animal, Vet & Farmer Safety with Reduced Animal Stress.

CRUSHES





Universal Cattle Tech

This Nugent beef crush provides a safe working environment with excellent access for working with all stock types.

CRUSHES



Uni 2000

The Uni 2000 crush is available with either the universal or fully automatic crush gate. This crush provides good side access with removable top bars.

CRUSHES





This cost-effective cattle crush is ideal for transporting between farms, with a semi-automatic front gate as standard.

CRUSHES





Morris Beef Crush

Robust heavy-duty crush, ideal for beef farmers. Incorporates the Morris one piece crush head.

CRUSHES Marechalle Portable Race This portable crush system is designed to be moved from farm to farm towed by a tractor. This race is 6.50 metres in length with a variable width option to immobilise cattle when working with.

CRUSHES







The Teemore Engineering crate is designed to make dehorning a simple one-man operation, with both calf and operator safety the number one priority.



CRUSHES



Coral Panels



portable hurdle, linked by chain for quick and simple assembly. Ideal for portable cattle handling, with the option of a holding arch to create temporary crush races.

Teemore Engineering – **BEEF Product Brochure**

BEEF PRODUCT BROCHURE

FEEDERS

DECADES OF WORKING CLOSELY WITH FARMERS MEANS OUR ATTENTION TO QUALITY AND DETAIL IS MATCHED BY THE STRENGTH AND ROBUSTNESS OF OUR FEEDERS, ENSURING THEY ARE BOTH LONG LASTING AND SECURE.



FEEDERS



Headlock Feeder

This Jourdain covered square feeder equipped with the Jourdain safety 4 headlock is designed to catch cattle when feeding in a yard or field. This is ideal for Al or scanning, significantly reducing stress on both animal and operator.

FEEDERS



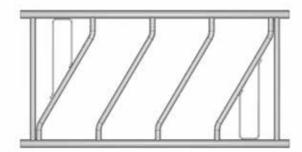
4-Sided Tombstone Feeder

This Jourdain covered square feeder equipped with the tomb stone barrier has no top rail, ideal for feeding the long-horned animals reducing the risk of harm or injury.

Teemore Engineering – **BEEF Product Brochure**

FEEDERS



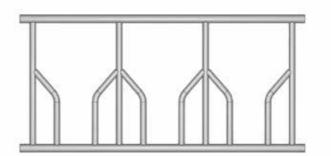


Diagonal Feeder

This Jourdain covered square feeder equipped with the diagonal barrier, reduces feed wastage when feeding bailed hay or silage.

FEEDERS



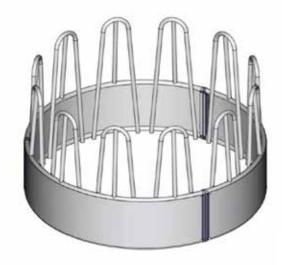




Horned Cattle Feeder

The Jourdain covered square feeder equipped with the feston feed fence provides a strong solution to feeding those larger animals with long horns or bigger heads.

FEEDERS

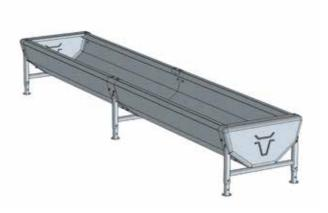




Round Tombstone Feeder

Jourdain round feeder, ideal for all animal types including horned cattle, bulls & horses.

FEEDERS



Modular Trough

This Jourdain galvanised trough system is ideal for feeding in passageways. The trough sheets can be joined together with the intermediate chairs to form a trough to create a full length trough.

FEEDERS



Modular Hay Rack

The Jourdain modular hay rack is ideal for use with calves and sheep. The hayrack is extremely heavy duty, incorporating 70mm bar spacing, allowing easier access to hay and straw, as those with mesh.

FEEDERS



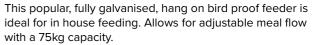
Hang on Trough

Jourdain's barrier-mounted trough is a feeding trough that is designed to be mounted on a barrier or fence. It is a popular choice for use in livestock feeding applications, as it provides a safe and efficient way to feed animals.

FEEDERS



Hang on Gate Feeder





Teemore Engineering – **BEEF Product Brochure**Ventilation

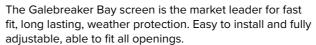
BEEF PRODUCT BROCHURE

VENTILATION

AT TEEMORE WE REALISE THAT THE VARIATIONS WITHIN THE UK AND IRISH CLIMATES DEMANDS FLEXIBILITY TO ANY VENTILATION SYSTEM.



Bay Screen





Roller Screen

The Galebreaker Rollerscreen system is a spring-operated windbreak allowing for variable ventilation as well as weather protection.



Agri Door Manual

An industry leading solution providing easy access to all types of farm buildings, the Agridoor Manual works on either the inside or outside of buildings.




Teemore Engineering – BEEF Product Brochure





Agri Door Electric

The Agridoor Electric is a sectional, fast operating door with the features and benefits of our Manual Agridoor.





Maxi Door


Maxidoor folding door system provides weather protection and ventilation for large openings of up to 20 metres wide. Designed for multi-purpose use, suitable for grain storage, feed stores, livestock buildings and general purpose buildings.





Roller Door

Fast opening, chain driven door – the safe, affordable alternative to large, sheeted doors.



PRODUCT INDEX

GATES & BARRIERS	
Jourdain Safety IV Headlocks	5
Bull Headlock	
60mm & 76mm Diagonal Feed Barrier	
Timber Diagonal Gate	
Feston HeadlocksFeston Barrier	
2 Bar Fattening Feed Rail	
3 Bar Fattening Feed Rail	
5 Bar Standard Back	
5 Bar Drinker Back	
5 Bar Panel Gate	9
Surlock 101 Brackets	
5 Bar Square Gate	
5 Bar Spring Gate	
5 Bar Drinker Bowl Gate	
5 Bar Drinker Trough Gate5 Bar Calf Creep Gate	
5 Bar Short Calf Creep Gate5	
5 Bar Man Escape Gate	
5 Bar Access Arch Gate	
4 Bar Panel Gate	
4 Bar Square Gate	
4 Bar Spring Gate	11
4 Bar Drinker Bowl Gate	
4 Bar Drinker Trough Gate	
4 Bar Calf Creep Gate	
4 Bar Short Calf Creep Gate4 Bar Man Escape Gate	
4 Bar Access Arch Gate4	
Octagonal Posts & Clamps	
120mm Box Posts	
Fixtures & Fittings	
Automatic Calving Yoke with Operation Gate	16
Ex 5 Calving Gate and Operation Gate	16
Automatic Calving Yoke with 2 in 1 Gate	16 17
Automatic Calving Yoke with 2 in 1 Gate3 in 1 Calving Gate	16 17 17
Automatic Calving Yoke with 2 in 1 Gate3 in 1 Calving GateField Panel	16 17 17 18
Automatic Calving Yoke with 2 in 1 Gate	16 17 17 18 18
Automatic Calving Yoke with 2 in 1 Gate3 in 1 Calving GateField Panel	16 17 17 18 18
Automatic Calving Yoke with 2 in 1 Gate	16 17 17 18 18 18
Automatic Calving Yoke with 2 in 1 Gate	16 17 17 18 18 18 19
Automatic Calving Yoke with 2 in 1 Gate	16 17 18 18 18 19 19
Automatic Calving Yoke with 2 in 1 Gate	16 17 18 18 18 19 19
Automatic Calving Yoke with 2 in 1 Gate	16 17 17 18 18 19 19 20 21 21 22
Automatic Calving Yoke with 2 in 1 Gate	16 17 17 18 18 19 19 20 21 21 22
Automatic Calving Yoke with 2 in 1 Gate	16 17 17 18 18 19 19 21 21 22 22
Automatic Calving Yoke with 2 in 1 Gate	16 17 17 18 18 19 19 20 21 21 22 22 22
Automatic Calving Yoke with 2 in 1 Gate	16 17 17 18 18 19 19 21 21 22 22 22 24
Automatic Calving Yoke with 2 in 1 Gate	16 17 18 18 18 19 19 21 21 22 22 24 25 25
Automatic Calving Yoke with 2 in 1 Gate	16 17 17 18 18 19 19 21 22 22 22 25 26 26
Automatic Calving Yoke with 2 in 1 Gate	16 17 17 18 18 19 19 21 22 22 25 26 26 26 26
Automatic Calving Yoke with 2 in 1 Gate	16 17 17 18 18 19 19 20 21 22 22 25 26 26 26 26
Automatic Calving Yoke with 2 in 1 Gate	16 17 18 18 19 19 21 21 22 22 25 26 26 26 27
Automatic Calving Yoke with 2 in 1 Gate	16 17 17 18 18 19 19 21 22 22 25 26 26 26 27 27
Automatic Calving Yoke with 2 in 1 Gate	16 17 17 18 18 19 19 21 21 22 22 25 26 26 26 27 27
Automatic Calving Yoke with 2 in 1 Gate	16 17 18 18 19 19 21 22 22 25 26 26 26 26 27 27 29
Automatic Calving Yoke with 2 in 1 Gate	16 17 18 18 19 21 22 22 25 26 26 26 26 27 27 29 29
Automatic Calving Yoke with 2 in 1 Gate	16 17 18 18 19 21 22 22 25 26 26 26 27 27 29 30
Automatic Calving Yoke with 2 in 1 Gate	16 17 18 18 19 21 22 22 25 26 26 26 27 27 29 29 30 30
Automatic Calving Yoke with 2 in 1 Gate	16 17 18 18 19 21 22 22 25 26 26 26 27 27 29 30 30 30
Automatic Calving Yoke with 2 in 1 Gate	16 17 18 18 18 19 21 22 22 25 26 26 26 27 27 29 29 30 30 30 30
Automatic Calving Yoke with 2 in 1 Gate	16 17 18 18 18 19 21 22 22 25 26 26 26 27 27 29 30 30 30 31

DRINKERS32	
Stainless Steel Fast Empty33	
Galvanised Fast Empty33	
2 Mtr Stainless Steel Bolt to Wall Drinker34	
Bolt to Wall Drinker	
Teemore Stainless Steel Drinker	
Teemore Stainless Steel Single Bowl	
La Buvette Single Bowl35	
La Buvette Double Bowl35	
Standard Drinker	
Nozzle Drinker36	
Dumpy Drinker36	
CRUSHES & HANDLING38	
Teemore Crush Gate	
Clipex Crush Gate39	
Universal Crush Gate40	
Semi-Auto Crush Gate40	
Fully Automatic Crush Gate40	
Morris Head Gate with One Piece Cage41	
Head Scoop41	
Clipex Head Scoop41 Gallagher Load Bars42	
Gallagher EID Reader	
Gallagher Clocks	
Anti-backing Bar43	
Teemore Weigh Platform kit43	
Crush Back / Side Access Gate43	
Guillotine Gate43	
Post & Rail System	
Post & Panel System	
Jourdain Circular Handling System45 Economy Handler45	
Easy Handler	
Maxi Handler	
Clipex HDX 900 Crush47	
Clipex HDX 1100 Crush	
Clipex HDX 1500 Crush48	
Universal Cattle Tech48	
Uni 2000	
Economy Crush	
Marechalle Portable Race	
Dehorning Crate51	
Coral Panels51	
FEEDERS52	
2 & 3 Metre Creep Feeder53	
Headlock Feeder	
4-Sided Tombstone Feeder	
Diagonal Feeder54	
Horned Cattle Feeder54	
Round Tombstone Feeder 54	
Modular Trough55	
Modular Hay Rack55	
Hang on Trough55 Hang on Gate Feeder55	
_	
VENTILATION56	
Bay Screen	
Roller Screen	
Agri Door Nanual	
Maxi Door58	
Roller Door58	

TEEMORE ENGINEERING LTD

Derrylin, Enniskillen, Co. Fermanagh, N. Ireland, BT92 9BL

Tel: 028 6774 8377 (NI/UK) / 048 6774 8377 (IRE) Email: info@teemoreengineering.com

www.teemoreengineering.com









