





#### **BULK SOLIDS**

#### **INTERCEPTION TECHNOLOGY**

The flow of bulk solids may be intercepted with valves designed for controlled flow interception rates, under silos, hoppers, mechanical conveying systems or on pneumatic conveying lines.

#### The choice of the right valve for a specific application must be made after taking into consideration the following main factors:

- ✓ Physical and chemical characteristics of the material
- ✓ Air flow pressure in case of applications on pneumatic conveying lines
- ✓ Degree of sealing required
- Required flow section with valve completely open
- ✓ Overall dimensional limits if any
- ✓ Type of valve: process control valve, shut-off valve for maintenance
- How many operating cycles are required over the entire service life of the valve
- ✓ Legislation in force

#### The WAM® VALVE range consists of:

- Butterfly Valves
- Slide Gate Valves
- Feeding Slide Valves
- Diverter Flap Valves
- Ball Segment Valves
- Lump Breaking Valves

The nature of bulk solids such as particle size, abrasiveness, corrosiveness, tendency to contaminate, degradability and temperature influence the choice of valve material, as well as the surface treatment of the contact parts that may be subject to wear.





#### **INDUSTRIES**

More than five decades in bulk solids handling technology make us leverage our **vast experience** and **technical knowledge** to understand **customer needs** and provide the best possible solution with **superior convenience**. Our valves are highly regarded components in plastics, chemicals, feed and food, minerals, building and construction to name but a few.





### **TO MARKET NEEDS**

Our dedicated global and regional sales & marketing teams are focused on understanding what drives our customers' markets. We have a deep understanding of global and local industry trends and we use this information to create standardised system components that address the needs of our customers.



#### **FLOW INTERCEPTION**

BUTTERFLY VALVES	0	
	8	
FIT-FRAME BUTTERFLY VALVES <b>VFP</b>		
BUTTERFLY VALVES <b>VFS</b>	14	
"WAFER" BUTTERFLY VALVES <b>VW</b>	18	
SILO CLOSURE BUTTERFLY VALVES <b>VFF</b>	22	
SLIDE GATE VALVES	26	
LOW PROFILE SLIDE GATE VALVES <b>VIB</b>	28	
SLIDE GATE VALVES <b>VL</b>	32	
SLIDE VALVES <b>VG</b>	36	
BALL SEGMENT VALVES	40	
BALL SEGMENT VALVES <b>VSS</b>	42	
FEEDER VALVES	46	
INCLINED FEEDING SLIDE VALVES <b>VDI</b>	48	
DOUBLE-FLAP VALVES <b>VLDP</b>	52	
MULTIPLE CHOKE VALVES <b>VPM</b>	56	
FLOW DIVERSION	60	
DIVERTER FLAP VALVES <b>DVA</b>	62	
LUMP PDEAKING		
LUMP BREAKING	66	
LUMP BREAKING FEEDER VALVES <b>LBC</b>		\$\\\\\\\\\\\\\\\\\\\\\\\\\\\\\\\\\\\\\
VALVE ACTUATORS	72	
MANUAL LEVER ACTUATORS <b>CM</b>	74	
LEVERS WITH EXTENSION CMP2	75	
LEVERS WITH INDUCTIVE SENSOR PRESETTING <b>CM51</b>	76	
HAND WHEELS WITH THREADED SHAFT CMG / CMGA	77	
HAND WHEELS <b>CMV</b>	78	
PNEUMATIC ROTARY ACTUATORS <b>CPU</b>	79	
PNEUMATIC LINEAR ACTUATORS <b>CPL</b>	80	
ELECTRIC ROTARY GEAR ACTUATORS <b>AE / AR</b>	81	
ELECTRIC LINEAR GEAR ACTUATORS CRG / CRGA	83	















## **BUTTERFLY VALVES**



"FIT-FRAME" BUTTERFLY VALVES VFP

BUTTERFLY VALVES **VFS** 

"WAFER" BUTTERFLY VALVES VW

SILO CLOSURE BUTTERFLY VALVES VFF

10

14

18

-22









## **VFP**

Industry & Application





















#### **Features**

- VFP2 with identical top and bottom flange (VFP1 featuring top flange only)
- Pressure-proof up to 0.6 bar (8.7 PSI)
- High-pressure die-cast aluminium-alloy semi bodies
- Disc in mild steel, SINT® engineering polymer or stainless steel
- Gaskets for standard or food-grade application
- Compatible with PN flanges (2.5/6 and 10/16 external indents)
- OR groove on flange
- Low overall height



#### Benefits

- Minimum contamination thanks to "FIT-FRAME"
- Highly abrasion-resistant interchangeable discs
- Easy to fit due to PN and ANSI flange compatibility
- Lightweight and easy to handle thanks to lowest possible overall height
- Ex-stock delivery from WAMGROUP® subsidiaries' warehouses worldwide
- Simple, time-saving maintenance thanks to few components
- Technical support and worldwide availability of spare parts thanks to the WAMGROUP® subsidiary network



Manual Lever Actuator

CM

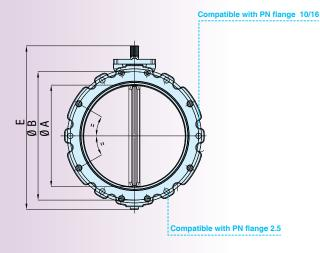


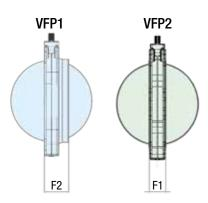
Pneumatic Rotary Actuator CPU



Gear Motor Actuator **AE** 







ТҮРЕ	Ø A	Ø B	E	F1	F2
VFP.100.	110	170	255	56	96
VFP.125.	136	200	285	56	96
VFP.150.	164	225	313	56	96
VFP.175.	190	250	336	56	96
VFP.200.	213	280	371	56	96
VFP.250.	267	335	427	56	96
VFP.300.	318	395	487	56	96
VFP.350.	377	445	556	68	108
VFP.400.	426	495	607	68	113
VFP.500.	522	600	712	76	-

Dimensions in mm



#### **Options**

- SINT®, mild steel or stainless-steel disc
- Anti-wear seal system
- Available with one or two flanges



ATEX version



Food-grade (EC 1935/2004 and FDA-compliant)











## VFS Industry & Application





















#### **Features**

- V1FS with top flange and beaded bottom section suitable for fixing of flexible sleeve
- V2FS with identical top and bottom flange
- WAM Standard coupling flanges
- Dust-tight and pressure-proof up to 0.2 bar (2.9 PSI)
- High-pressure aluminium alloy die-cast semibodies
- Disc in cast iron, SINT® engineering polymer, or stainless steel
- Gaskets for both standard and food-grade applications
- Few components
- Lightweight and easy to handle



#### **Benefits**

- Highly abrasion-resistant due to specific component design
- Interchangeable discs
- Ex-stock delivery from WAMGROUP® subsidiaries' warehouses worldwide
- Time-saving maintenance
- Easy to fit
- Optimum price-performance ratio
- Technical support and worldwide availability of spare parts thanks to the WAMGROUP® subsidiary network



Manual Lever Actuator

CM

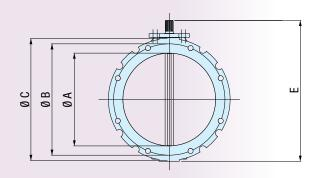


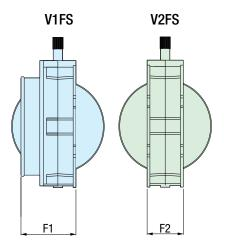
Pneumatic Rotary Actuator CPU



Gear Motor Actuator **AE** 







ТҮРЕ	Ø A	Ø B	Ø C	E	F1	F2
V.FS 100.	95	180	220	250	117	77
V.FS 150.	150	200	228	290	117	77
V.FS 200.	200	250	278	340	117	77
V.FS 250.	250	300	328	390	117	77
V.FS 300.	300	350	378	440	117	77
V.FS 350.	350	400	440	530	125	85
V.FS 400.	400	470	530	580	125	85

Dimensions in mm



#### **Options**

- SINT®, cast iron or stainless-steel disc
- Anti-wear seal system
- Available with one or two flanges



ATEX version



Food-grade (EC 1935/2004 and FDA-compliant)











VW
Industry & Application

















#### **Features**

- Gauge: EN 558 Series 20; ISO 5752; API 609
- Coupling flanges: DIN 2501 PN 2.5 / 6 / 10 / 16;
   ANSI B 16.5, class 150
- Coupling flange surface design: DIN 2526, form A
- Actuator coupling flange: DIN 5482
- Valve identification: DIN EN 19
- Leak test: EN 12 266-1, EN 12 266-2, A-grade
- Operating temperature: -20 °C ~ 90 °C
   [-4 °F ~ 194 °F]
- Differential pressure: max. 2.5 bar (36.3 PSI)
- Operating pressure: max. 2.5 bar (36.3 PSI)



#### **Benefits**

- Highly abrasion-resistant
- Short delivery time
- Easy to fit
- Interchangeable discs
- Quick maintenance
- Replaceable gasket
- Technical support and worldwide availability of spare parts through WAMGROUP® subsidiary network



Manual Lever Actuator

CM

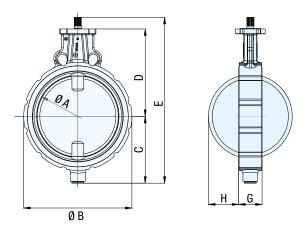


Pneumatic Rotary Actuator CPU



Gear Motor Actuator **AE** 





ТҮРЕ	Ø A	Ø B	C	D	E	G	Н
VW 150	150	218	141	203	372	59	46
VW 200	200	272	167	228	423	63	68
VW 250	250	328	203	265	503	71	92
VW 300	300	378	228	291	552	81	110

Dimensions in mm



• Mild-steel or stainless-steel discs



# VFF Industry & Application







# VFF SILO CLOSURE BUTTERFLY VALVES





#### **Features**

- Mild-steel frame and disc
- SINT® engineering polymer frame liner acting as dust-tight disc gasket
- Few components



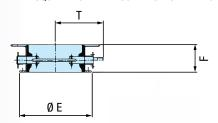
#### **Benefits**

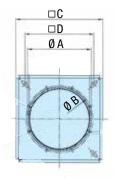
- Anti-wear SINT® engineering polymer body lining
- Ex-stock delivery from WAMGROUP® subsidiaries' warehouses worldwide
- Dust-tight thanks to special gasket geometry





#### **VERSION WITH SQUARE TOP AND ROUND BOTTOM FLANGE**

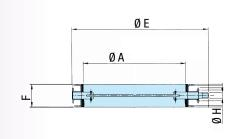


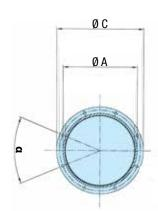


ТҮРЕ	Ø A	ØВ	□С	□D	ØE	F	T
V2FF 250 F14N	275	375	400	322	328	100	202
V2FF 300 F19N	325	400	450	370	378	100	210

Dimensions in mm

#### **VERSION WITH ROUND TOP AND BOTTOM FLANGES**





ТҮРЕ	Ø A	Ø C	ØE	F	DIN 5482 Ø H	α
V2FF 250 F34N	265	328	400	100	22 x 19	45°
V2FF 300 F35N	315	378	450	100	22 x 19	45°
V2FF 500 F61N	560	620	688	200	28 x 25	45°

Dimensions in mm



#### **Options**

- Square top flange, circular bottom flange
- Identical circular top and bottom flange
- Swivel bottom flange









LOW-PROFILE SLIDE GATE VALVES VIB

-28

SLIDE GATE VALVES VL

32

SLIDE GATE VALVES **VG** 

36









# VIB Industry & Application
















# VIB LOW-PROFILE SLIDE GATE VALVES





#### **Features**

- PATENTED dustproof, friction-free design
- Compact: few components, minimum overall height
- Compatible with WAM® and CEMA flanges
- Wear compensating sealing system
- Semi-bodies in aluminium alloy
- Replaceable SINT® engineering polymer gaskets for both standard and food-grade applications



#### **Benefits**

- Problem-free assembly thanks to WAM® and CEMA flange compatibility
- Highly abrasion-resistant due to replaceable SINT® gasket
- No gasket adjustment required
- Easy integration into any process
- Technical support and worldwide availability of spare parts through WAMGROUP® subsidiary network



Hand Wheel CMGA

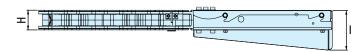


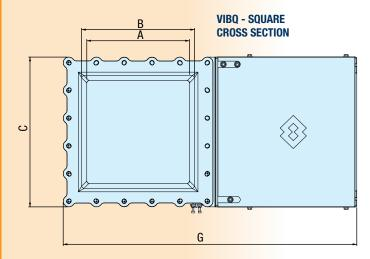
Linear Pneumatic Actuator CPL

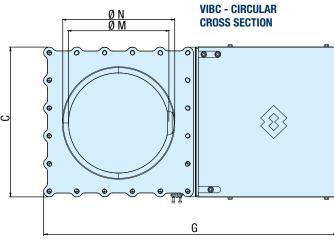


Electric Gear Motor Actuator CRGA









ТҮРЕ	A	В	ØМ	ØN	C	G	Н	I
VIB 150 (6")	120	175	130	162	261	510	61	122
VIB 200 (8")	170	225	180	213	311	610	61	122
VIB 250 (10")	220	275	230	267	361	710	61	122
VIB 300 (12")	270	325	280	317	438	840	61	122
VIB 350 (14")	320	375	330	377	489	961	71	145
VIB 400 (16")	370	425	380	427	540	1,058	71	145

<sup>\*</sup> Compatible with CEMA flanges

Dimensions in mm



#### **Options**

- Interchangeable blade in carbon or stainless steel
- Food-grade gasket
- Square or round cross section



ATEX version



Food-grade (EC 1935/2004 and FDA-compliant)





























**Industry & Application** 







#### **Features**

- Horizontal or vertical mounting
- All round dustproof sealing
- Integrated inlet shaft deflecting material away from gasket and bearings
- Valve frame entirely coated with SINT® engineering polymer composite



#### **Benefits**

- Low-friction sliding blade fully SINT® polymer-coated in standard version
- Short delivery time
- Absence of pinch points and exposed moving parts ensuring safe operation
- Abrasion-resistant SINT® engineering polymer
- Few components making maintenance easy
- Technical support and worldwide availability of spare parts through WAMGROUP® subsidiary network



Hand Wheel CMG



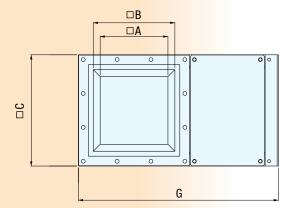
Linear Pneumatic Actuator
CPL



Electric Gear Motor Actuator CRG

### Overall Dimensions

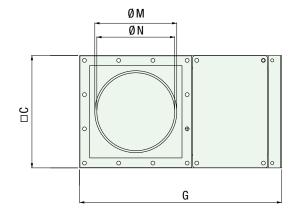
#### VLQ - SQUARE CROSS SECTION



#### **VALVE SIDE VIEW**



#### VLC - CIRCULAR CROSS SECTION



TYPE	□ A	□В	□C	G	Н	Ø M	ØN
VL.0150	120	175	261	455	113	150	165
VL.0200	170	225	311	555	113	200	215
VL.0250	220	275	361	650	113	250	265
VL.0300	270	325	431	765	113	300	315
VL.0350	320	375	481	900	125	350	365
VL.0400	370	425	531	1,000	125	400	415

Dimensions in mm



#### **Options**

- Internally integrated pneumatic actuator (VLS-type)
- Square, circular or rectangular cross section
- Available in different materials
- Ex-stock delivery



ATEX version



Food-grade (FDA-compliant)











VG
Industry & Application











## **VG**SLIDE GATE VALVES





#### **Features**

- Mild-steel or stainless-steel valve frame and blade
- Powder-coated mild-steel frame
- Sizes of up to 1,000 x 1,000 mm (3.3 x 3.3 ft)
- Interchangeable actuators: manual, pneumatic or electric gear motor
- Inlet shaft deflecting material away from seals and blade bearings reducing wear



#### **Benefits**

- Highly reliable
- Low number of parts makes maintenance easy
- Quick and easy maintenance
- Durable
- Short delivery time
- Technical support and worldwide availability of spare parts through WAMGROUP<sup>®</sup> subsidiary network



Hand Wheel



Linear Pneumatic Actuator
CPL



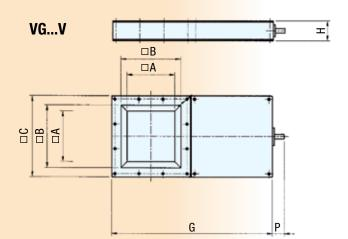
Electric Gear Motor Actuator

AR

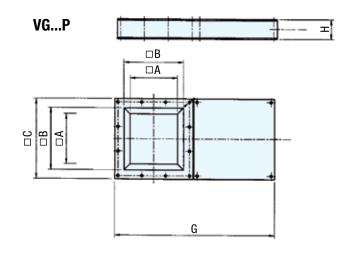


#### **SQUARE CROSS SECTION**

V-type: manual and electric actuators



P-type: pneumatic actuators only



TYPE	□ A	□В	□C	G	Н	P
VG 0500	450	525	653	1,300	133	60
VG 0600	550	625	753	1,500	133	60
VG 0700	650	725	895	1,720	133	60
VG 0800	750	825	995	1,920	133	60
VG 1000	950	1.025	1.235	2,340	133	60

Dimensions in mm



#### **Options**

Rectangular cross section (VGR-type)





### BALL SEGMENT VALVES



**BALL SEGMENT VALVES VSS** 

47









VSS

**Industry & Application** 











## VSS BALL SEGMENT VALVES





#### **Features**

- Compact overall dimensions, simple design, few components
- Valve body made from mild steel or stainless steel with replaceable SINT® engineering polymer gasket
- Full bore-through material flow
- Suitable for both standard and food-grade applications



#### **Benefits**

- Energy-saving
- Low friction
- Cost-effective
- Easy to fit and maintain



Manual Lever Actuator CM

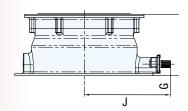


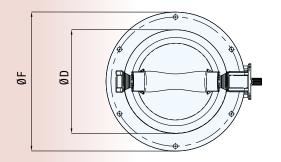
Pneumatic Rotary Actuator CPU

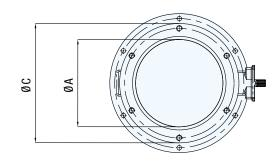


Gear Motor Actuator **AE** 









TYPE	ØΑ	ØC	Ø D	ØF	G	J
VSS 150	255	164	213	310	140	212
VSS 200	310	213	267	365	160	239
VSS 250	365	267	317	425	187	264
VSS 300	424	316	427	525	210	319



#### **Options**

- Mild steel or stainless steel frame
- SINT® gasket for food applications




ATEX version



Food-grade (EC 1935/2004 and FDA-compliant)







### FEEDER VALVES



INCLINED FEEDING SLIDE VALVES VDI

DOUBLE-FLAP VALVES VLDP

MULTIPLE CHOKE VALVES VPM

48

52

56









## VDI Industry & Application















## VDI INCLINED FEEDING SLIDE VALVES





#### **Features**

- SINT® engineering polymer-lined contact parts of mild-steel or stainless-steel frame
- Interchangeable mild-steel, stainless-steel or SINT® engineering polymer-coated blades
- Interchangeable actuators: manual, pneumatic, electric gear motor-type
- Intermediate blade positions to enhance feeding characteristics
- Tapered inlet
- Dustproof design



#### **Benefits**

- Even material flow
- SINT® anti-wear engineering polymer additionally easing material flow
- More flow-efficient than butterfly valves or slide gate valves
- Enhanced feeding accuracy



Hand Wheel CMG

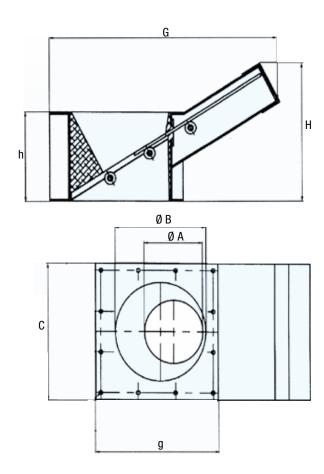


Linear Pneumatic Actuator
CPL



Electric Gear Motor Actuator CRG





TYPE	ØΑ	Ø B	C	G	g	Н	h
VDI 0150	137	225	311	593	311	358	233
VDI 0250	200	310	431	780	422	392	258
VDI 0300	250	360	481	832	481	462	296



#### **Options**

 Interchangeable blade in SINT®, mild steel or stainless steel



Food-grade







## VLDP Industry & Application











## VLDP DOUBLE-FLAP VALVES





#### **Features**

- Reduced overall dimensions
- Free material flow
- Dustproof
- Wear-resistant
- Accurate material feeding due to two indipendent flaps



#### **Benefits**

- · Residue-free unobstructed opening
- Material feeding through movable, separately operated flaps
- Dustproof
- Compact dimensions
- Highly abrasion-resistant due to SINT® engineering polymer



Manual Lever Actuator

CM

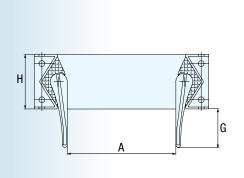


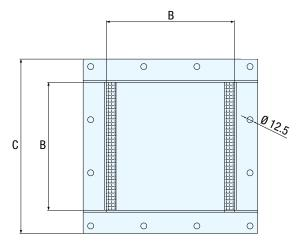
Pneumatic Rotary Actuator CPU



Gear Motor Actuator **AE** 







ТҮРЕ	A	В	C	G	Н
VLDP 0150	120	175	261	31	113
VLDP 0200	170	225	311	56	113
VLDP 0250	225	275	361	80	113
VLDP 0300	270	325	431	106	113
VLDP 0350	320	375	481	130	125
VLDP 0400	370	425	531	156	125



• SINT® coating for food applications







## VPM Industry & Application











## VPM MULTIPLE CHOKE VALVES





#### **Features**

- Dustproof
- For interception and feeding applications
- Anti-wear liner
- Replaceable gasket
- Multiple flap opening



#### **Benefits**

- Mass flow
- Continuous flow adjustment
- Constant material flow (mass flow)
- For all bulk solids

#### **ACTUATOR COMPATIBILITY**

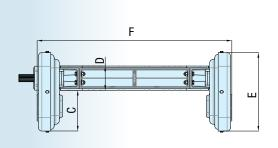


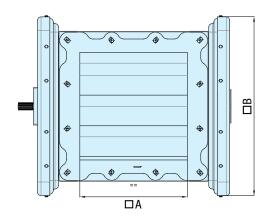
Manual Lever Actuator CM



Pneumatic Rotary Actuator CPU







ТҮРЕ	□ A	□В	C	D	E	F
VPM 150 EP	175	275	115	150	160	235
VPM 200 EP	225	325	115	150	160	235
VPM 250 EP	275	375	115	150	160	235
VPM 300 EP	325	425	115	150	160	235
VPM 350 EP	375	475	115	150	160	235
VPM 400 EP	425	525	125	150	160	235
VPM 500 EP	525	625	125	150	160	235
VPM 600 EP	635	755	125	200	210	300
VPM 700 EP	735	855	125	200	210	300
VPM 800 EP	835	955	125	200	210	300
VPM 1000 EP	1035	1195	125	200	210	300



• SINT® coating for food-grade applications

Dimensions in mm





### FLOW DIVERSION




DIVERTER FLAP VALVES **DVA** 

62









## **DVA**Industry & Application















## **DVA**DIVERTER FLAP VALVES





#### **Features**

- Replaceable SINT® engineering polymer body liner
- Polymer on polymer contact between housing and flap ensuring dustproof sealing
- Hand lever, pneumatic or electric actuator



#### **Benefits**

- Dustproof sealing
- Highly flow-favourable and wear-resistant
- Minimised maintenance and easy access for parts replacement
- Elastic outline of the SINT® flap guarantees material flow without particle breakdown, grinding or jamming



Manual Lever Actuator

CM

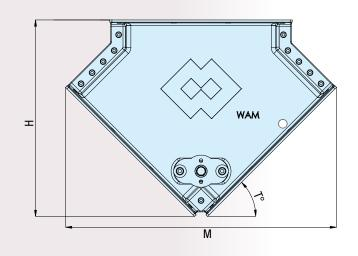


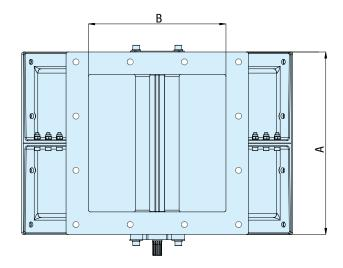
Pneumatic Rotary Actuator CPU



Gear Motor Actuator **AE** 







TYPE	Α	В	Н	М	Т
DVA 150	260	175	312	399	45°
DVA 200	310	225	357	470	45°
DVA 250	360	275	403	538	45°
DVA 300	432	325	465	641	45°



#### **Options**

- Square or circular connecting spigot
- Anti-wear seal system



Food-grade (EC 1935/2004 and FDA-compliant)





### LUMP BREAKING



LUMP BREAKING FEEDER VALVES **LBC** 

68









LBC
Industry & Application















# LBC LUMP BREAKING FEEDER VALVES





#### **Features**

- Pipe spigots
- Single-shaft configuration
- Compatible with PN flanges (2.5/6 and 10/16 external indents)
- Replaceable blades in mild steel or stainless steel
- Easy to disassemble and clean
- Compact design for easy maintenance



#### **Benefits**

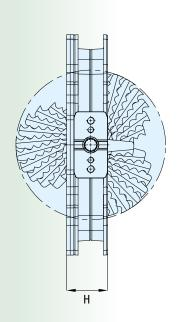
- Segregation without particle degradation
- Enhancing quality of bulk solids
- Improved material flow
- Less maintenance of downstream plant components
- Cost-effective

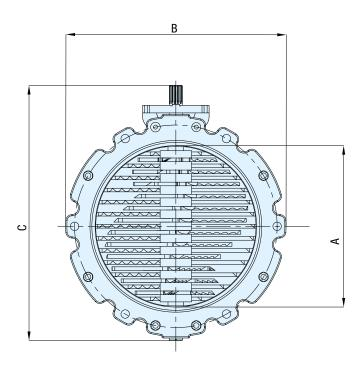
#### **ACTUATOR COMPATIBILITY**



Gear Motor Actuator **AE** 







TYPE	A	В	C	Н
LBC 0150	164	255	306	66
LBC 0200	213	310	367	68
LBC 0250	267	365	422	68
LBC 0300	318	425	488	68
LBC 0350	374	475	552	80
LBC 0400	424	525	603	80



#### **Options**

- Connecting spigot
- Anti-wear seal system



Food-grade (EC 1935/2004 and FDA-compliant)







### **VALVE ACTUATORS**



MANUAL LEVER ACTUATORS CM

74

LEVERS WITH EXTENSION CMP2

75

LEVERS WITH INDUCTIVE SENSOR PRESETTING **CM51** 

76

HAND WHEELS WITH THREADED SHAFT CMG / CMGA

77

HAND WHEELS CMV

78

PNEUMATIC ROTARY ACTUATORS CPU

79

PNEUMATIC LINEAR ACTUATORS CPL

80

ELECTRIC ROTARY
GEAR ACTUATORS AE / AR
ELECTRIC LINEAR
GEAR ACTUATORS CRG / CRGA

81

83

### CM MANUAL LEVER ACTUATOR

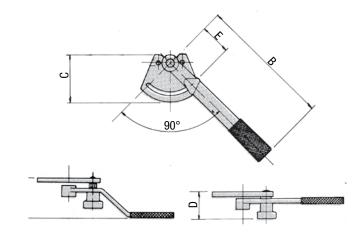






### **Benefits**

- Sturdy, durable, compact
- Interchangeable with other WAM® actuators
- Matchless cost effectiveness due to mass production



MATCHING VALVE TYPES						
VFS	VFP	VFF	<b>O</b>	VSS	DVA	

TYPE	В	C	D	E
CM 4	300	105	115	72
CM 3B	500	107	60	72

Dimensions in mm

# CMP2 EXTENDED HAND LEVER



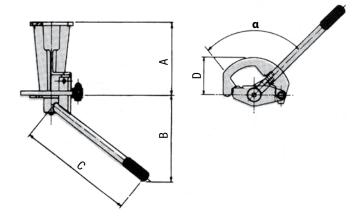




### **Benefits**

- Sturdy, durable, compact
- Interchangeable with other WAM® actuators
- Matchless cost effectiveness due to mass production

MATCHING VALVE TYPES						
O	0	•	-	1		
VFS	FS VFP VFF VSS DVA					



TYPE	Α	В	C	D	α
CMP 2	180	200	350	60	90°

Dimensions in mm

### **CM51**

LEVER WITH INDUCTIVE SENSOR PRESETTING

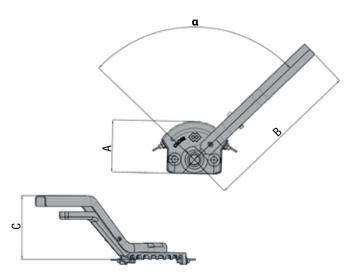






### **Benefits**

- Durable, compact
- Interchangeable with other WAM® actuators
- Matchless cost effectiveness due to mass production
- Preset for inductive limit switch



	MATCHING VALVE TYPES						
VFS	VFP	VFF	<b>O</b>	VSS	DVA		

TYPE	A	В	C	α
CM 51	106	324	128	90°

Dimensions in mm

# CMG / CMGA HAND WHEEL WITH THREADED SHAFT







### **Benefits**

- Sturdy, durable, compact
- Interchangeable with other WAM® actuators
- Matchless cost effectiveness due to mass production



TYPE	ØA	В	C
CMG/CMGA 0150I	200	165	TPM 25 x 5
CMG/CMGA 02001	200	165	TPM 25 x 5
CMG/CMGA 0250I	200	165	TPM 25 x 5
CMG/CMGA 0300I	200	165	TPM 25 x 5
CMG/CMGA 0350I	250	241	TPM 35 x 6
CMG/CMGA 0400I	250	241	TPM 35 x 6

Dimensions in mm

MATCH	MATCHING VALVE TYPES				
		100			
٧L	VDI	VIB			
CI	MG	CMGA			

### CMV HAND WHEEL

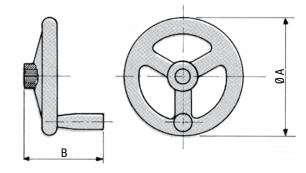






### **Benefits**

- Sturdy, durable, compact
- Matchless cost effectiveness due to mass production



MATCHING VA	LVE TYPE
	>
VG	

TYPE	Ø A	В
CMV 2	200	145
CMV 4	250	145
CMV 6	300	180

Dimensions in mm

## CPU PNEUMATIC ROTARY ACTUATOR







#### **Benefits**

- Easy cleaning thanks to compact, smooth surface design
- Signalling system options available
- Easy adjustment of signalling system due to special cam design
- Quick installation thanks to plug-in supply
- Improved industrial processes due to increased speed (absence of connecting tubes between actuator and solenoid valve eliminates leakage problems)
- Reduced overall dimensions.

### MATCHING VALVE TYPES VFS VFP VW VSS DVA

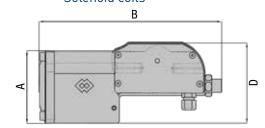


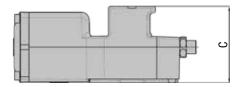
Please refer to product brochures and manuals for further technical details



### **Options & Accessories**

- ATEX-versions
- Mechanical and inductive limit switches
- Electronic positioner
- 5/2 NAMUR monostable and bistable solenoid valves
- Solenoid coils





ТҮРЕ	Α	В	C	D
CPU 064	80	260	116	111
CPU 102	106	265	116	123
CPU 127	143	424	164	166

Dimensions in mm

# CPL PNEUMATIC LINEAR ACTUATOR







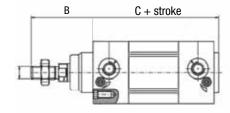
### **Benefits**

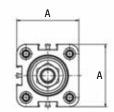
- Interchangeable with other WAM® actuators
- Matchless cost effectiveness due to mass production



### **Options & Accessories**

- ATEX-version
- Equipped with additional reeds





MAT	MATCHING VALVE TYPES					
T VA	<b>*</b>					
VIB	VL	VDI	VG			



TYPE	Α	В	C
CPL 063	77	69	121
CPL 080	95	86	128
CPL 100	115	91	138
CPL 125	140	119	160

Dimensions in mm

## AE ELECTRIC ROTARY GEAR ACTUATOR







#### **Benefits**

- Sturdy, compact design
- Interchangeable with other WAM® actuators
- Durable
- Matchless cost effectiveness due to mass production (for CV-type emergency hand wheel refer to specific page)

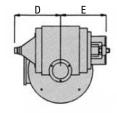


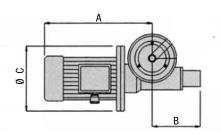
### **Options & Accessories**

- ATEX-version
- Equipped with additional CV emergency hand wheel (AE-type Gear Motor Actuators can be operated without power supply)

MATCHING VALVE TYPES					
0	0	-	<b>\$</b>	1	
VFS	VFP	VSS	vw	DVA	LBC







TYPE	Α	В	ØС	D	E
AE 040A10	-	404	140	98	107
AE 040A11	95	101			
AE 050A10	-		160	110	110
AE 050A11	288	119			
AE 051A11	200				
AE 060A10	-		200	120	150
AE 060A11	220	330 135			
AE 060A21	330				
AE 070A10	-		200	120	150
AE 070A1N	001	150			
AE 070A2N	331				

Dimensions in mm

# AR ELECTRIC ROTARY GEAR ACTUATOR

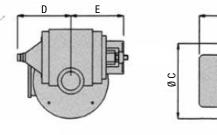


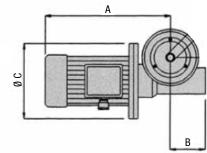




### **Benefits**

- Sturdy and durable
- Interchangeable with other WAM® actuators
- Matchless cost effectiveness due to mass production





MATCHING VALVE TYPE		
VG		

TYPE	A	В	ØC	D	E
AR 070A20	100	90	200	120	150
AR 070A1N	331	90	200	120	150
AR 070A2N	331	90	200	120	150

Dimensions in mm

# CRG / CRGA ELECTRIC LINEAR GEAR ACTUATOR







#### **Benefits**

- Sturdy, durable, compact
- Interchangeable with other WAM® actuators



**CRG-CRGX / CRGA-CRGAX** 

TYPE	Α	ØВ	C	D
CRG 150	340	105	144	143
CRG 200	340	105	144	143
CRG 250	340	105	144	143
CRG 300	340	105	144	143
CRG 350	340	105	144	143
CRG 400	340	105	144	143

Dimensions in mm

MATCHING VALVE TYPES			
<b>1</b>			
٧L	VDI	VG	VIB
CRG			CRGA





