








PEFC Certified

Bamboo Flooring from sustainably managed forests **Quality in Every Step**

Contents

About us & Environmental benefits	2
Practical benefits of bamboo flooring	3
What makes bamboo unique?	4
Bamboo styles & finishes	5
Colour Options	6
Solid bamboo flooring	7 - 10
Strand woven bamboo flooring	11 - 27
Bamboo Profiles	28
Flooring comparison chart	29 - 30
Flooring installation	31
Accessories & General Maintenance & Cleaning	32
Measuring your room & delivery information	33
Frequently asked questions	34



About Us

The UK's largest supplier of bamboo flooring

Based in the heart of Leicestershire. Established in 2004, our three main aims are to provide flooring that is:



© Cost effective



Our team strives to provide quality products, great knowledge and fantastic customer service whether you shop online or in-store.

Many of our products are delivered nationwide, throughout Europe and to many other destinations across the world, so no matter where you are we can deliver direct to your door.

We are always on the lookout for the latest flooring trends to help give you the widest selection of choice, so check out our bamboo flooring range and find the right floor for you.

Environmental Benefits



Clean Air - FloorScore Certified

Our bamboo floors have been certified by 'Floor Score' which assures our customers that no Volatile Organic Compounds (VOCs) from the flooring will affect your indoor air quality or have any negative health effects.



From Stem to Strip

Hardwood alternatives reach maturity in around 25 years. Bamboo only takes 5 years until it is ready to harvest, making it the most sensible, renewable and abundant resource for flooring.



Vegan Certified

We are proud to be the first flooring company in the world carry the Vegan Trademark. All of our floors, including the adhesives, stains and lacquers which are used in production, are completely free of animal products or testing.



Preservation

Bamboo releases around 35% more oxygen into the air than similar sized trees, matures much quicker and in turn helps to improve soil conditions and prevent erosion due to not having to be replanted once cut.



PEFC Certified

Bamboo Flooring from sustainably managed forests

www.pefc.co.u

PEFC Certified

Bamboo is a grass and great care is taken to preserve the root for future harvesting. When cultivated in this way, the bamboo can naturally keep growing without the need of replanting vast areas of a plantation.



Maintenance Free

Plantations of bamboo require very little maintenance, energy and water to grow. It can also be grown without the need of pesticides or chemicals because of its own anti-bacterial agent.

Practical benefits of bamboo flooring

*Only available on our Uniclic Strand Woven & Parquet Block bamboo flooring range.



Water & slip-resistant

Moisture resistant and ideal for kitchen use. Firm under foot, with a slip resistance value of R10 - the highest slip rating available*.



Sandable surface

Sand back the surface up to 3 times and keep your bamboo floor looking its for years to come (Natural & Carbonised colours only).



Dirt repelling & low maintenance

The lacquered surface repels dirt, spills, and dust mites. Sweep, mop, or vacuum to keep your floor clean and hygienic.



Minimal indentation

Our Strand Woven bamboo is proven to withstand wear for years from high heels and stains, ideal for high traffic areas.



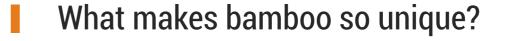
Underfloor heating compatible

Mark & stain resistant

Tougher than oak, Strand Woven bamboo flooring

can withstand a lot. Marks and stains can easily

Bamboo has a natural warmth and comes with a guarantee for use with underfloor heating (Selected floors only).





Minimal shrinkage & expansion

Bamboo flooring is extremely stable due to its construction, giving high dimensional stability to every plank.



Warranty

Quality guaranteed. 25 year residential and 10 year commercial structural warranty.



Natural look & feel

Natural in every way, bamboo flooring is a refreshing take on traditional wood, thanks to its unique grain and texture.



Micro bevelled

A bevelled edge around each plank gives bamboo flooring an even more distinctive look and feel.







Bamboo styles & finishes

Our bamboo flooring is available in various different colours, sizes, and profiles. Whether it be for a kitchen, lounge or another room in your home, this flooring guide will help you make the right decision.

Construction Types



Horizontal Bamboo

The bamboo strips are glued together horizontally to form the plank. The characteristic bamboo knots are clearly visible on surface. **This flooring construction has the same hardness rating as oak.**



Vertical Bamboo

The strips of bamboo are glued together vertically to form the plank. The bamboo grain appears thinner and is less evident on the surface. **This flooring construction has the same hardness rating as oak.**



Strand Woven Bamboo

The surface grain is random as the strips of bamboo are torn into strands and then compressed with a resin using a cold press to form the plank. **This flooring construction is twice as hard as oak.**

Profiles & installation



Tongue & Groove (Horizontal, Vertical & Strand Woven)

The solid tongue and groove profile is finished with a satin-matt lacquer. This must be glued together over an underlay or glued directly down to the subfloor.



Tongue & Groove - Parquet Block (Strand Woven only)

The solid tongue and groove profile for our parquet block features a Bona matt / anti-slip lacquered finish. This can only be glued directly down to the subfloor. **Underfloor heating compatible.**



Solid Uniclic® (Strand Woven only)

The solid Uniclic® patented design clicks together without the need for glue. The surface is finished with Bona matt anti-slip lacquer and can be installed over underlay or glued directly to the subfloor.





Engineered Uniclic® (Strand Woven only)

The engineered Uniclic® patented design features a wear layer of bamboo that is glued to a plywood base and clicks together without the need for glue. The surface is finished with Bona matt anti-slip lacquer and can be installed over underlay or glued directly to the subfloor. **Underfloor heating compatible.**

Colour Options

*The carbonising process creates a darker shade with our strand woven bamboo products.



Natural

The natural colour of bamboo



Rustic

Carbonised in colour with black streaks added to the surface



Carbonised

A heat treated bamboo that turns brown during the process*



Chestnut

Chestnut coloured stain with distressed features added to the surface.



Stone Grey

Grey coloured stain with distressed features added to the surface.



Autumn Hazelnut

Hazelnut coloured stain with distressed features added to the surface.



Antique Taupe

Taupe coloured stain with distressed features added to the surface.



Granite Grey

Grey coloured stain with distressed features added to the surface.



Brushed

Carbonised in colour with a wire brushed surface that gives more depth and texture.









F1005

Solid Natural Horizontal Bamboo Flooring

Board Size: **(L)** 960mm **(W)** 96mm **(D)** 15mm



Finish

Pre-finished with 6 coats of satin German lacquer, including UV protection.

Construction

15mm thick solid bamboo flooring glued in horizontal slats to create a wide grain look.

Profile Type

Tongue & groove with a micro bevelled edge around all four sides of each plank.

Installation

Float over underlay, secret nail, or glue directly down to subfloor. (Using Osmo MS wood floor Adhesive)

F1007

Solid Carbonised Horizontal Bamboo Flooring

Board Size: (L) 960mm (W) 96mm (D) 15mm



Finish

Pre-finished with 6 coats of satin German lacquer, including UV protection.

Construction

15mm thick solid bamboo flooring glued in horizontal slats to create a wide grain look.

edge around all four sides of each plank.

Installation

Float over underlay, secret nail, or glue directly down to subfloor. (Using Osmo MS wood floor Adhesive)



Tongue & groove fit





Flat finish

Residential

Tongue &










Flat finish







Solid Natural Vertical Bamboo Flooring

Board Size: **(L)** 960mm **(W)** 96mm **(D)** 15mm

Pre-finished with 6 coats of satin German lacquer, including UV protection.

Construction

15mm thick solid bamboo flooring glued in horizontal slats to create a wide grain look.

Profile Type

Tongue & groove with a micro bevelled edge around all four sides of each plank.

Installation

Float over underlay, secret nail, or glue directly down to subfloor. (Using Osmo MS wood floor Adhesive)

Solid Carbonised Vertical Bamboo Flooring

Board Size: **(L)** 960mm **(W)** 96mm **(D)** 15mm

Pre-finished with 6 coats of satin German lacquer, including UV protection.

Construction

15mm thick solid bamboo flooring glued in horizontal slats to create a wide grain look.

Tongue & groove with a micro bevelled edge around all four sides of each plank.

Installation

Float over underlay, secret nail, or glue directly down to subfloor. (Using Osmo MS wood floor Adhesive)



Tongue & groove fit

Float over

underlay

Satin-matt

lacquer

Flat finish

Residential



groove fit



underlay








Satin-matt Flat finish lacquer



Residential





Bona

Solid Carbonised Strand Woven Parquet Block Bamboo Flooring

Board Size: (L) 450mm (W) 90mm (D) 12mm



Tonque & groove fit

2x Harder

Underfloor heating use



lacquer

Flat finish

Finish

Construction

Bamboo flooring)

Residential

Pre-finished with Matt Bona Naturale Anti-

Strands of bamboo crushed together

slip lacquer, Inc UV protection.

with a resin using a cold press. (2x harder than Horizontal & Vertical



Profile Type

Tongue & groove with a micro bevelled edge around all four sides of each plank.

Installation

Glue directly down to subfloor. (Using Osmo MS Wood Floor Adhesive)

Bona

Solid Natural Strand Woven Parquet Block Bamboo Flooring

*Flooring colours may appear differently depending on the shape, size, and lighting of the room.

Board Size: (L) 450mm **(W)** 90mm **(D)** 12mm















lacquer



Finish

Construction

Bamboo flooring)

Pre-finished with Matt Bona Naturale Anti-

Strands of bamboo crushed together

(2x harder than Horizontal & Vertical

slip lacquer, Inc UV protection.

with a resin using a cold press.

Installation Glue directly down to subfloor.

Profile Type

(Using Osmo MS Wood Floor Adhesive)

Tongue & groove with a micro bevelled

edge around all four sides of each plank.





Solid Natural Strand Woven 125mm Bamboo Flooring

Board Size: (L) 915mm (W) 125mm (D) 10mm



heating use

Underfloor



Float over

underlay





Matt

lacquer

Construction

Bamboo flooring)

Finish

Pre-finished with Matt Bona Naturale Anti-

slip lacquer, Inc UV protection.

Strands of bamboo crushed together

(2x harder than Horizontal & Vertical

with a resin using a cold press.

Flat finish

Profile Type

Installation

to subfloor.

Float over underlay or glue directly down

(Using Osmo MS Wood Floor Adhesive)

Commercial use

UNICLIC Bona

Uniclic® patented design with micro Solid Carbonised Strand Woven bevelled edge around all four sides of each plank. This requires no glue when fitting. 125mm Bamboo Flooring

Board Size: (L) 915mm **(W)** 125mm **(D)** 10mm



Click fit











underlay







lacquer

Finish

Construction

Bamboo flooring)



Pre-finished with Matt Bona Naturale Anti-

Strands of bamboo crushed together

(2x harder than Horizontal & Vertical

with a resin using a cold press.

slip lacquer, Inc UV protection.





Profile Type

Installation

to subfloor.

Uniclic® patented design with micro

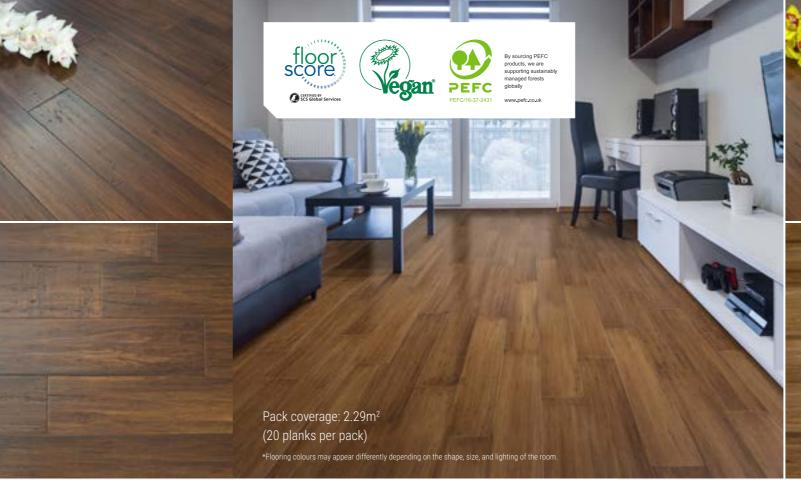
bevelled edge around all four sides of each

plank. This requires no glue when fitting.

Float over underlay or glue directly down

(Using Osmo MS Wood Floor Adhesive)

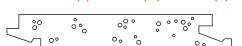






Solid Chestnut Strand Woven 125mm Bamboo Flooring

Board Size: (L) 915mm (W) 125mm (D) 10mm



Finish

Distressed surface features with a chestnut stain applied. Pre-finished with Matt Bona Naturale Anti-slip lacquer, Inc UV protection.

Construction

Strands of bamboo crushed together with a resin using a cold press. (2x harder than Horizontal & Vertical Bamboo flooring)

Profile Type

Uniclic® patented design with micro bevelled edge around all four sides of each plank. This requires no glue when fitting.

Installation

Float over underlay or glue directly down to subfloor. (Using Osmo MS Wood Floor Adhesive)

UNICLIC Bona

Solid Autumn Hazelnut Strand Woven 125mm Bamboo Flooring

Board Size: (L) 915mm (W) 125mm (D) 10mm



Finish

stain applied .Pre-finished with Matt Bona Naturale Anti-slip lacquer, Inc UV protection.

Construction

Strands of bamboo crushed together with a resin using a cold press. (2x harder than Horizontal & Vertical Bamboo flooring)

bevelled edge around all four sides of each plank. This requires no glue when fitting.

Installation

Float over underlay or glue directly down to subfloor. (Using Osmo MS Wood Floor Adhesive)

16



heating use











use













underlay













Commercia

underlay



Solid Antique Taupe Strand Woven 125mm Bamboo Flooring

Board Size: (L) 915mm **(W)** 125mm **(D)** 10mm



Underfloor heating use

Float over

Inc UV protection.

Construction

Finish

Distressed surface features with an

antique taupe stain applied. Pre-finished

with Matt Bona Naturale Anti-slip lacquer,

Strands of bamboo crushed together with

a resin using a cold press. (2x harder than

Horizontal & Vertical Bamboo flooring)

Commercial

Profile Type

Uniclic® patented design with micro bevelled edge around all four sides of each plank. This requires no glue when fitting.

Installation

Float over underlay or glue directly down to subfloor. (Using Osmo MS Wood Floor Adhesive)

F1065 UNICLIC Bona®

Solid Granite Grey Strand Woven 125mm Bamboo Flooring

Board Size: (L) 915mm (W) 125mm (D) 10mm

















protection.

Construction





Commercia

18

Underfloor heating use

Float over underlay

Distressed surface features with a grey

stain applied. Pre-finished with Matt

Bona Naturale Anti-slip lacquer, Inc UV

Strands of bamboo crushed together with

a resin using a cold press. (2x harder than

Horizontal & Vertical Bamboo flooring)

Profile Type

Installation

Adhesive)

Uniclic® patented design with micro

bevelled edge around all four sides of each

plank. This requires no glue when fitting.

Float over underlay or glue directly down

to subfloor. (Using Osmo MS Wood Floor

underlay



Solid Brushed Carbonised Strand Woven 135mm Bamboo Flooring

Board Size: (L) 1850mm (W) 135mm (D) 14mm



Pre-finished with Matt Bona Naturale Antislip lacquer, Inc UV protection. The wire brushed surface gives a textured feel.

Construction

Strands of bamboo crushed together with a resin using a cold press. (2x harder than Horizontal & Vertical Bamboo flooring)

Profile Type

Uniclic® patented design with micro bevelled edge around all four sides of each plank. This requires no glue when fitting.

Installation

Float over underlay or glue directly down to subfloor. (Using Osmo MS Wood Floor Adhesive)

UNICLIC Bona

Solid Natural Strand Woven 135mm Bamboo Flooring

Board Size: (L) 1850mm **(W)** 135mm **(D)** 14mm



Finish

Pre-finished with Matt Bona Naturale Antislip lacquer, Inc UV protection.

Construction

Strands of bamboo crushed together with a resin using a cold press. (2x harder than Horizontal & Vertical Bamboo flooring)

Profile Type

Uniclic® patented design with micro bevelled edge around all four sides of each plank. This requires no glue when fitting.

Installation

Float over underlay or glue directly down to subfloor. (Using Osmo MS Wood Floor Adhesive)



Underfloor

Float over





Brushed



Commercial

























Commercia

heating use underlay underlay lacquer lacquer use





Profile Type

Bona

Solid Carbonised Strand Woven 135mm Bamboo Flooring

Board Size: (L) 1850mm (W) 135mm (D) 14mm



Finish

Pre-finished with Matt Bona Naturale Antislip lacquer, Inc UV protection.

Construction

Strands of bamboo crushed together with a resin using a cold press. (2x harder than Horizontal & Vertical Bamboo flooring)

Profile Type

Uniclic® patented design with micro bevelled edge around all four sides of each plank. This requires no glue when fitting.

Installation

Float over underlay or glue directly down to subfloor. (Using Osmo MS Wood Floor Adhesive)

UNICLIC Bona

Solid Rustic Carbonised Strand Woven 135mm Bamboo Flooring

Board Size: (L) 1850mm **(W)** 135mm **(D)** 14mm



Finish

Black streaks on the surface and around the edge of each plank. Pre-finished with Matt Bona Naturale Anti-slip lacquer, Inc UV protection.

Construction

Strands of bamboo crushed together with a resin using a cold press. (2x harder than Horizontal & Vertical Bamboo flooring)

Uniclic® patented design with micro bevelled edge around all four sides of each plank. This requires no glue when fitting.

Installation

Float over underlay or glue directly down to subfloor. (Using Osmo MS Wood Floor Adhesive)

22



Underfloor heating use



underlay



Matt



Commercia















underlay












Commercia

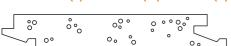
lacquer lacquer heating use





Solid Stone Grey Strand Woven 135mm Bamboo Flooring

Board Size: (L) 1850mm (W) 135mm (D) 14mm



Finish

Distressed surface features with a grey stain applied. Pre-finished with Matt Bona Naturale Anti-slip lacquer, Inc UV protection.

Construction

Strands of bamboo crushed together with a resin using a cold press. (2x harder than Horizontal & Vertical Bamboo flooring)

Profile Type

Uniclic® patented design with micro bevelled edge around all four sides of each plank. This requires no glue when fitting.

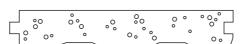
Installation

Float over underlay or glue directly down to subfloor. (Using Osmo MS Wood Floor Adhesive)

F1013

Solid Carbonised Strand Woven 142mm Bamboo Flooring

Board Size: (L) 1850mm **(W)** 142mm **(D)** 14mm



Finish

Pre-finished satin with 6 coats of German lacquer, Inc UV protection.

Construction

Strands of bamboo crushed together with a resin using a cold press. (2x harder than Horizontal & Vertical Bamboo flooring)

Tongue and groove with a micro bevelled

edge around all four sides of each plank.

Installation

Profile Type

Float over underlay or glue directly down to subfloor. (Using Osmo MS Wood Floor Adhesive)



heating use

Underfloor

Float over

underlay



lacquer

Commercial use



2x Harder





underlay







lacquer









24



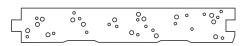




F1014

Solid Natural Woven 142mm Bamboo Flooring

Board Size: (L) 1850mm **(W)** 142mm **(D)** 14mm



Finish

Pre-finished satin with 6 coats of German lacquer, Inc UV protection.

Construction

Strands of bamboo crushed together with a resin using a cold press. (2x harder than Horizontal & Vertical Bamboo flooring)

Profile Type

Tongue and groove with a micro bevelled edge around all four sides of each plank.

Installation

Float over underlay or glue directly down to subfloor. (Using Osmo MS Wood Floor Adhesive)

F1022 UNICLIC Bona®

Engineered Carbonised Strand Woven 190mm Bamboo Flooring

Board Size: (L) 1850mm **(W)** 190mm **(D)** 14mm



Finish

Pre-finished with Matt Bona Naturale Antislip lacquer, Inc UV protection.

Construction

Plywood base with a wear layer of strand woven on the surface. (2x harder than Horizontal & Vertical Bamboo flooring)

Profile Type

Uniclic® patented design with micro bevelled edge around all four sides of each plank. This requires no glue when fitting.

Installation

Float over underlay or glue directly down to subfloor. (Using Osmo MS Wood Floor Adhesive)

26



Tongue &

Warranty

Float over



Glue down



Satin-matt







Commercial





















Commercia





Engineered Natural Strand Woven 190mm Bamboo Flooring

Board Size: (L) 1850mm **(W)** 190mm **(D)** 14mm





heating use



Float over



underlay





lacquer

Finish

Construction



Pre-finished with Matt Bona Naturale Anti-

Plywood base with a wear layer of strand

woven on the surface. (2x harder than

Horizontal & Vertical Bamboo flooring)

slip lacquer, Inc UV protection.



Commercia use

Profile Type

Installation

Adhesive)

Uniclic® patented design with micro

bevelled edge around all four sides of each

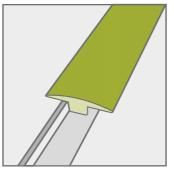
plank. This requires no glue when fitting.

Float over underlay or glue directly down

to subfloor. (Using Osmo MS Wood Floor

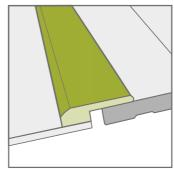
Bamboo Profiles

All our profiles are 100% bamboo and will further compliment your choice of bamboo flooring. Each profile is available in various colours to ensure you get a seamless finish throughout.



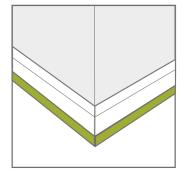
T-moulding

Used to cover the join between two floors of the same height.



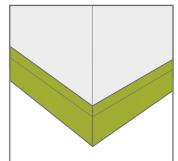
Threshold

For installing over carpet edges lower flooring surfaces and perimeter walls.



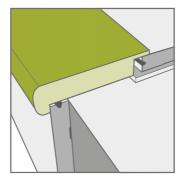
Quarter round

Covers the expansion gap when installing the bamboo flooring against existing skirting boards.



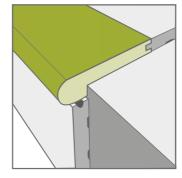
Skirting

Covers 10mm expansion gap between the bamboo flooring and wall.



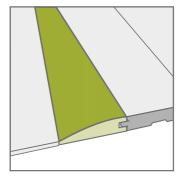
Lip over stair nosing

Covers a 90 degree angle of stair tread. This product can be used with bamboo flooring that is floating over underlay. The bamboo flooirng is used to then cover the remainder of the staircase.



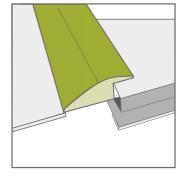
Stair nosing

Covers a 90 degree angle of stair tread. Bamboo flooring is used to cover the remainder of the staircase.



Flush reducer

Reduces the bamboo flooring down to a lower level. For example, a ceramic floor tile.



R-profile

Reduces the bamboo flooring down to a lower level. For example, a ceramic floor tile. Can be used when floating the bamboo flooring over underlay.



Installation Tip

Apply Bona Vertical High Grab Adhesive to any of these bamboo profiles to ensure a secure, long lasting fit.



Flooring Comparison Chart

Shortest length board at the top, longest length board at the bottom.

Board size	Product name	Page number	Fitting method	Pack size	Installation method	Structural Warranty
(L) 450mm (W) 90mm (D) 12mm	F1038 Solid Carbonised Strand Woven Parquet Block F1059 Solid Natural Strand Woven Parquet Block	11 12	Tongue & groove	28x planks = 1.134m²	Glue down only	Residential, 25 Years Commercial, 10 Years
(L) 915mm (W) 125mm (D) 10mm	F1037 Solid Natural Strand Woven 125mm Uniclic® F1058 Solid Chestnut Strand Woven 125mm Uniclic® F1062 Solid Autumn Hazelnut Strand Woven 125mm Uniclic® F1039 Solid Carbonised Strand Woven 125mm Uniclic® F1063 Solid Antique Taupe Strand Woven 125mm Uniclic® F1065 Solid Granite Grey Strand Woven 125mm Uniclic®	13 15 16 14 17	Click fit UNICLIC ®	20x planks = 2.29m ²	Glue down only or float over underlay	Residential, 25 Years Commercial, 10 Years
(L) 960mm (W) 96mm (D) 15mm	F1005 Solid Natural Horizontal F1007 Solid Carbonised Horizontal F1006 Solid Natural Vertical F1008 Solid Carbonised Vertical	7 9 8 10	Tongue & groove	24x planks = 2.21m ²	Glue down only, float over underlay, or secret nail	Residential, 25 Years
(L) 1850mm (W) 135mm (D) 14mm	F1040 Solid Natural Strand Woven 135mm Uniclic® F1043 Solid Rustic Carbonised Strand Woven 135mm Uniclic® F1057 Solid Stone Grey Strand Woven 135mm Uniclic® F1041 Solid Carbonised Strand Woven 135mm Uniclic® F1056 Solid Brushed Carbonised Strand Woven 135mm Uniclic®	20 22 23 21 19	Click fit UNICLIC ®	6x planks = 1.5m ²	Glue down only or float over underlay	Residential, 25 Years Commercial, 10 Years
(L) 1850mm (W) 142mm (D) 14mm	F1013 Solid Carbonised Strand Woven 142mm F1014 Solid Natural Strand Woven 142mm	24 25	Tongue & groove	6x planks = 1.58m ²	Glue down only or float over underlay	Residential, 25 Years Commercial, 10 Years
(L) 1850mm (W) 190mm (D) 14mm	F1022 Engineered Carbonised Strand Woven 190mm Uniclic® F1023 Engineered Natural Strand Woven 190mm Uniclic®	26 27	Click fit UNICLIC ©	8x planks = 2.81m ²	Glue down only or float over underlay	Residential, 25 Years Commercial, 10 Years

Flooring Installation

Need to know more about how to install your flooring? We stock a complete range of accessories to help with your flooring installation, just ask our technical team for further information.

Installation Methods



Float over underlay

There are two methods of fitting when laying over underlay:

- 1. The Tongue and Groove method the joints of the bamboo flooring are glued together with a WPVA glue over the underlay. The glue must be applied along the full length and width of each plank to ensure a solid, secure fit when dry. For high traffic areas it is recommended the bamboo flooring is glued directly down to the sub floor using a flexible adhesive.
- 2. The Uniclic® method each bamboo flooring plank is clicked together over the underlay without glue. For high traffic areas it is recommended the bamboo flooring is glued directly down to the sub floor using a flexible adhesive.



Glue down

The bamboo flooring is glued directly to a concrete or wooden subfloor. Flexible adhesive is trowelled across the subfloor and the planks are then bonded directly down.



Secret nail

The bamboo flooring is 'secretly' nailed down to a wooden sub-floor which has a wood grain present. A specialist nail gun is used to insert the toothed nails at a 45 degree angle on the tongue side of our tongue and groove flooring.

This method of fitting only applies to our Horizontal and Vertical bamboo flooring constructions.



Accessories



Underlay & Fibre Boards

Cut to size and lay directly onto any subfloor. The flooring planks are then laid on top - tongue and groove boards are glued along the full length and width of each plank, our Uniclic® floors are clicked into position without the need for glue. Our range of underlays are stocked for general use and Under Floor Heating use should you require a low tog rating.

Similar to underlay in terms of use. Fibre boards are cut to size with a retractable blade knife and placed into position. Fibre boards help reduce undulations in the sub floor to give you a level floor area.



Flexible Adhesive

Applied with a notched trowel onto a concrete or wooden subfloor.

Once the adhesive is spread, the flooring is then placed directly on top creating a full surface bond between the subfloor and floor covering.



Liquid DPM & Primer

Applied with a roller, these products form a barrier between the concrete sub-floor and floor covering. Applying this prevents moisture rising from the concrete and attacking the flooring above, preventing board deformation.

General Maintenance & Cleaning

Keep your flooring looking fresh and clean with specially formulated solutions and specifically designed cleaning equipment to help make cleaning your bamboo floor quick and easy. The Bona Spray Mop is ergonomically designed to clean and maintain your flooring in a sweep - trigger handle releases cleaning spray onto floor surface. The Bona Spray Mop is ergonomically designed to clean and maintain your flooring in a sweep - trigger handle releases cleaning spray onto floor surface. Ready to use and PH neutral, Bona cleaners are the perfect solution to keeping your floor looking its best.

Each Bona pad provides a different use:



Deep clean General clean

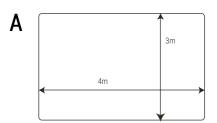
an Dusting

32

Official distributors of **Bona**

Measuring your room

Having problems calculating your room sizes? Send your floor plans by email and we can work them all out for you and email you back a quotation.



Calculation of area A

 $4m \times 3m = 12m^2$

Delivery Information

We deliver orders of flooring and accessories to the UK, Ireland and Europe. If you would like a quote please contact us via mail@bambooflooringcompany.com or call 0116 2741050.



Mainland UK

FREE delivery on all flooring orders over £500 before VAT (excluding Scottish Highlands and any isles)

For orders below this amount please go to our website or alternatively call us for a delivery price. Smaller orders can be delivered next working day if ordered before 1pm. Larger flooring orders can take 2 - 3 days to deliver.

When ordering online or by phone you can select your preferred day.




Ireland (2 - 3 day delivery)



Europe (2 - 6 day delivery)

*Please note you must add 5% waste to your total floor area amount.

3 4m 1.5m 2m 1.5m



Calculation of area B

 $1.5 \text{m} \times 4 \text{m} = 6 \text{m}^2$

 $1.5 \text{m} \times 2 \text{m} = 3 \text{m}^2$

 $6m^2 + 3m^2 = 9m^2$

For more information visit, www.bambooflooringcompany.com/delivery

Frequently Asked Questions

Our trained staff are always on hand to help.

Call 0116 2741050 or alternatively send us an email to our technical team to mail@bambooflooringcompany.com.

Is bamboo flooring compatible with underfloor heating?

Yes, all of our solid Uniclic®, engineered and parquet block bamboo floors are fully compatible with underfloor heating. When laying the bamboo flooring a specifically designed underfloor heating underlay can be used or you can adhere the boards directly to the subfloor using a flexible flooring adhesive. All products are very stable and can be used with both wet and electric types, providing the temperature levels are kept within the flooring manufacturers guidelines.

Can I use bamboo flooring in a bathroom?

No, we cannot recommend any of our bamboo flooring for bathroom use as they are not 100% waterproof. However, many customers do install in bathrooms without any problems. If you do decide to install bamboo flooring into a bathroom it is best to seal all the joints with WPVA glue and once fitted run clear silicone sealant around the outside to stop any water getting into the joints.

Can you sand bamboo flooring?

Yes, all of our bamboo floors can be sanded down. If the flooring is stained then you will need to reapply the stain once sanded and then seal with a lacquer to ensure it is protected. Our carbonised floors are not stained but smoked, so the colour will be the same all the way through the board, eliminating the need to reapply a stain but a lacquer will still need to be applied to the surface.

To read the full list of FAQs, visit www.bambooflooringcompany.com/help

Do I need to treat bamboo flooring?

All of our bamboo floors are pre-finished and fully protected from wear and tear. If after years of heavy use your floor is starting to look tired then you will need to sand back all of the surface lacquer before applying at least two coats of new lacquer. This will bring your bamboo flooring back to its former glory and ensure many more years of use.

Can I float solid bamboo flooring over underlay?

Yes, both solid and engineered bamboo flooring can be floated over an underlay. Floating a floor is one of the quickest and easiest methods of installation. When installing any bamboo floor it is essential that the subfloor is checked and well prepared. It must be flat, level and dry before floating a bamboo floor over an underlay. Various types of underlay can be used, including sound proofing underlays, thermal barriers and special low tog underlays that can be used with an underfloor heating system.

Can I install bamboo flooring in a kitchen?

Yes, all of our bamboo flooring is extremely versatile and can be installed in a kitchen. Bamboo makes a very stable and durable floor covering, so it is able to withstand small fluctuations in humidity, temperature, and moisture, which are all expected in a location such as a kitchen.

Come & visit us today!



Leicester Showroom

Unit 5, Euston Street, Freemens Common, Leicester LF2 7ST

Opening times:

Mon - Fri, 8am -5 :30pm, Sat, 9am - 1pm



London Display

The Building Centre, Store Street, London WC1E 7BT

Open to the public 6 days a week. Flooring and samples available on display.



Swindon Display

National Self Build & Renovation Centre, Lydiard Fields, Great Western Way, Swindon SN5 8UB

Open to the public 6 days a week. Flooring on display, no samples available



Shop securely online at www.bambooflooringcompany.com



For quality hardwood flooring visit our sister site at www.ambiencehardwoodflooring.co.uk

Contact Us

0116 2741050

www.bambooflooringcompany.commail@bambooflooringcompany.com

The colour samples and photography in this brochure are reproduced as accurately as printing will allow. Flooring colours may appear differently depending on the shape, size and lighting of a room.

© 2024 The Bamboo Flooring Company

Follow Us



@bambooflooringuk



@bambooflooringc



/bambooflooringcompany