



A stunning and secure entrance for your home







If you are looking to transform your property our range of composite doors are the ideal choice. With a great range of traditional and contemporary styles, colours, furniture and glass, you can design the perfect focal point for your home.

Your door will look stunning for years to come, manufactured from a tough GRP surface in either a woodgrain finish to replicate timber or a smooth/etched finish to replicate aluminium. The inner core is manufactured from high density polyurethane foam, which offers exceptional thermal efficiency and will help to reduce energy bills.

The safety and security of your loved ones and belongings is a key factor in your purchase and you can be confident that, as standard, our doors are manufactured with leading hardware which will ensure your new door does just that.



This brochure is designed to give you ideas and inspiration in creating your new door. Hardware positioning and glass designs may vary depending upon technical specification and finished size of your manufactured door. Please be aware that your door may not look exactly like the door you have chosen in this brochure.

A much more secure home

Your front door is playing a big role in the protection of your belongings and loved ones. As standard our doors are manufactured with leading security and lock mechanisms to give you complete peace of mind.



Security of valued possessions and protecting loved ones are the main priority of any homeowner. Our composite doors have been designed to exceed even the most stringent of expectations. This is why we have incorporated a number of security features as standard.

- High performance multipoint locking system, set for smart technology. Your lock will be Kubu equipped, meaning you can easily transform your door to a smart door at any point.
- A neat and unobtrusive 2D-C hinge available in a range of colours for your door. With the unique patented lateral adjustment of +/- 3mm, it has a high load carrying capacity of 40kg, preventing the door from dropping.
- Ultion Diamond Secure Cylinder Lock supplied on all doors.

Optional Upgrades for your door

AV3 available with normal and heritage lock

Upgrade to an automatic locking door, this lock negates the need for a lever/lever door handle. You just pull or push the door closed with the bar handle and it automatically throws the hooks and dead bolt, making your home secure. When leaving your home or going to bed just simply turn the key to deadlock everything into position.

Ultion Smart

An innovative new lock to transform your door to a smart door, which can be locked with your smartphone or watch.

Secured by Design

For the ultimate in security, simply specify Secured by Design (SBD) to upgrade your door to this coveted standard.

Please note Kubu and SBD are not available with AV3.

COMPLETE PEACE OF MIND

For enhanced security and extra peace of mind, the coveted police-led Secured by Design standard can be easily achieved across our range of composite doors with a few minor upgrades.

Specifying 'Secured by Design' on your order ensures your door will be manufactured by our fabricator Glazerite UK Group Ltd to the ultimate security specification for complete peace of mind and protection of your home.



ACTIVATE YOUR KUBU SMART LOCK

Your new door will be Kubu equipped. All you have to do is visit kubu-home.com to purchase your Kubu Starter Kit, install the app and you have a smart door.

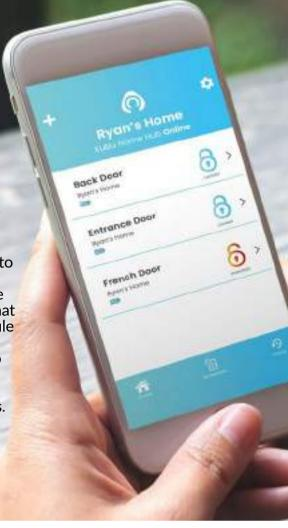
Kubu uses smart and simple technology to monitor your lock in real time. You will be able to check the status of your door no matter where you are from the Kubu app on your phone.

The Kubu starter kit comes with one home hub, one door module, a plug and batteries. You can simply add more doors to your hub and app by purchasing additional door modules.

Setting up your new smart door couldn't be easier:

- 1. Download the Kubu App onto your phone.
- 2. Plug in your Home Hub. The Home Hub is a wifi bridge that connects to your door module and activates it.
- 3. Insert the Door Module into your door lock.

Then start enjoying the benefits.



Visit kubu-home.com for more information.

ULTION BECAUSE IT STAYS LOCKED

Millions of doors in the UK can be opened quietly in under 10 seconds with normal tools. Even the most secure multi-point hook mechanisms are disabled when the cylinder lock is snapped.

Still protects when the key is inside the lock

Something many of us are guilty of is leaving the key in the lock on the inside. Even with the most snap secure locks, leaving the key in the lock can completely remove any snap protection you thought you had. But not with the Ultion!

Attack forces lockdown mode

The moment that Ultion detects forced entry it activates an attack lock directly into the central cam - this is 'Lockdown Mode'. Even if the most determined intruder gets past Ultion's two sacrificial sections they won't get to attack lock because it is protected deep inside a solid molybdenum core and secured with a dedicated retaining pin. When Ultion is in lockdown mode your home and family are safe.

This is why we have chosen to incorporate the Ultion Diamond secure lock with all of our composite doors. When the Ultion detects attack a hidden lock automatically engages. Even in lockdown mode it stops the intruder from opening your door. Even after the failed attempt, your door can still be opened and locked from the inside.



The Ortion has been rigorously tested, nothing has beatenn

For more information on Ultion and the benefits visit: www.ultion-lock.co.uk


THERMAL PERFORMANCE

Composite doors are much more thermally efficient than either timber or PVC, and our doors are manufactured to the highest quality standards, making them more thermally efficient by design.

The warm foam core allows the door to have a significantly better 'U' value than any other option on the market and our entire range meets with the requirements of the current Building Regulations.

There are various upgrades to glass options which increase the thermal performance of the door.


The combination should keep your home warmer and could help reduce your energy bills.





Just your style traditional

Our traditional door styles are designed to replicate the most popular timber doors with a realistic woodgrain embossing in the surface. Whether you are enhancing the entrance to a period home, modern townhouse or a cottage, there is a style to suit the property and your taste.



CONTEMPORARY

A selection of modern door designs with unique cassettes and glazing options to create your perfect door.



Monza Solid Page 36



Augusta Long Page 36



Augusta Page 38



Oakmont & Copenhagen Page 40



Squared Page 41



Vilamoura Page 42



Inox Nice Page 43



Inox Lyon Page 44



Inox Monaco



Inox Munich Page 45



Inox Barcelona Page 47




Inox Paris Page 48



Inox Biarritz Page 48

A contemporary finish

A number of our contemporary designs have a range of finishes to choose from including Monza, Links smooth, woodgrain or lnox smooth with steel cassettes.









Frame your door

Choose a sculptured profile for a more rounded, ornate style o bevelled for an angular moderr finish. Your frame colour can either complement or contrast your door to complete the look

> Sculptured Profile

Bevelled Profile

Choose your colour Standard Colours







In addition to the stardard and premium range of colours you can choose a specific RAL for your door.

Patina Colours Exclusively available for Monza designs.

Only available on the Monza range, offering more choice for your designer door. With these stained handcrafted finishes, each base colour has a carefully selected complementary Patina stain designed specifically to enhance the Monza's contemporary detailing.







Forest Grey Woodgrain









Black Ash/Beck Bros

Please note: open out doors will show a white edge-band if interior colour is white.


are available on request for an

exact colour match.

Marquise

WOODGRAIN TRADITIONAL

Our most popular composite door option, available in a choice of three glazing styles.









Door Colour: Slate
Decorative Glass: Birchwood

Door Colour: **Stormy Seas**Decorative Glass: **Louisiana**

Door Colour: **Bolero**Decorative Glass: **Diamonte**

Door Colour: Clay
Decorative Glass: Mercury









Door Colour: Very Berry
Decorative Glass: Belgravia







Please note: hardware, glass and colour combinations/placements shown are for visual purposes only. Final manufactured door may vary from those shown.

Craftsman

WOODGRAIN TRADITIONAL

Reminiscent of the door styles of the 1930's, the Craftsman is available as a solid door or with a glazed option.



Door Colour: Irish Oak Decorative Glass: Impression Door Colour: Wedgewood Decorative Glass: Kew

Door Colour: Twilight Decorative Glass: Panama Door Colour: Victory Blue Decorative Glass: Tranquility Zinc









Door Colour: Clay Decorative Glass: Hathaway







Crown

WOODGRAIN TRADITIONAL

A traditional favourite with just a hint of modern, the Crown is also available in a number of glazing options as shown below.



Door Colour: Nimbus
Decorative Glass: Prestige

Door Colour: Clotted Cream
Decorative Glass: Stardrop

Door Colour: French Blue Decorative Glass: Bloomsbury Door Colour: Mulberry
Decorative Glass: Impression

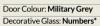








Door Colour: Victory Blue
Decorative Glass: Birchwood







* Numbers is a bespoke glass design, customised to suit your number/letter requirements. We use a standardised font but the position and scale may differ according to number or character requests.

Radiant

WOODGRAIN TRADITIONAL

The traditional six-panel door available with two or four glazing details.







Door Colour: White
Decorative Glass: Belgravia

Radiant 2 Design Door Colour: **Cotswold**Decorative Glass: **Hathaway**

Door Colour: **Bolero**Decorative Glass: **Bloomsbury**

Door Colour: Anthracite Grey
Decorative Glass: Milan









Door Colour: **Stormy Seas** Decorative Glass: **Louisiana**



Door Colour: Very Berry
Decorative Glass: Prestige




Please note: hardware, glass and colour combinations/placements shown are for visual purposes only.
Final manufactured door may vary from those shown.

Trillion

WOODGRAIN TRADITIONAL

The large glazed area of the Trillion can also be enhanced with the GridLite option.







Door Colour: Nimbus Decorative Glass: Bloomsbury

Door Colour: Sage Decorative Glass: Tranquility Zinc Door Colour: Clotted Cream Decorative Glass: Victorian Border Door Colour: Agate Grey
Decorative Glass: Renaissance Black



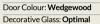






Door Colour: Silver Grey Decorative Glass: Aztec





11 Grid Design



Princess

WOODGRAIN TRADITIONAL

With its large glazed area, the Princess lets light flood through. Also available with with 4 or 9 grid option.



Door Colour: Green Decorative Glass: Impression Door Colour: Dusky Pink Decorative Glass: Bold Pink Door Colour: Citrine Decorative Glass: Artemis Door Colour: Clay Decorative Glass: Optimal

9 Grid Design

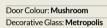








Door Colour: Black Decorative Glass: Louisiana








Gleneagles

WOODGRAIN TRADITIONAL

With its eloquent design the Gleneagles is proving to be a very popular design. Available as full glazed or grid option.







Door Colour: Black Decorative Glass: Louisiana Door Colour: Twilight Decorative Glass: Impression Door Colour: Silver Grey Decorative Glass: Synergy Door Colour: Moonshine Decorative Glass: Indulgence Grey

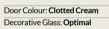








Door Colour: Nimbus Decorative Glass: Graphite











Solitaire 1-2 & 3

WOODGRAIN TRADITIONAL

Our traditional style farmhouse cottage doors with a larger glass design.









Solitaire 0

Door Colour: Clotted Cream
Decorative Glass: Milan

Door Colour: Florida
Decorative Glass: Trio Diamond

Door Style: **Solitaire 3**Door Colour: **Blue**Decorative Glass: **Metropolis**

Door Colour: Stormy Seas
Decorative Glass: Artemis









Door Colour: **Treasure Seeker**Decorative Glass: **Hive**







Please note: hardware, glass and colour combinations/placements shown are for visual purposes only.
Final manufactured door may vary from those shown.

Solitaire 1, 6 & DT3

WOODGRAIN TRADITIONAL

A choice of three glazing options to create the perfect traditional entrance.



Door Style: Solitaire 6 Door Colour: Pale Pink FLiP Flat Grain Decorative Glass: Artemis

Door Style: Solitaire DT3 Door Colour: Sage
Decorative Glass: Dorchester FLiP Flat Grain Door Style: Solitaire 6 Door Colour: Slate FLiP Flat Grain Decorative Glass: Grange

Door Style: Solitaire DT3 Door Colour: Clotted Cream FLiP Standard Decorative Glass: Tranquility

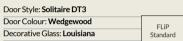








Door Style: Solitaire 1 Door Colour: Clay Decorative Glass: Graphite








Solitaire 5 & 7

WOODGRAIN TRADITIONAL

A traditional style cottage door, that lets light flood in with the larger glazed area.







Door Style: Solitaire 7 Door Colour: Black Ice Decorative Glass: Milan Door Style: Solitaire 5 Door Colour: Sage Decorative Glass: Athena Door Style: Solitaire 7 Door Colour: Silver Grey Decorative Glass: Mercury Door Style: Solitaire 5 Door Colour: Wedge
Decorative Glass: Prairie







Door Colour: Pale Pink Decorative Glass: Bold Pink



Door Style: Solitaire 7 Door Colour: Bolero





Please note: hardware, glass and colour combinations/placements shown are for visual purposes only. Final manufactured door may vary from those shown.

Solitaire 2

WOODGRAIN TRADITIONAL

On a traditional farmhouse design the facing curves of the glazing detail bring a modern statement to this door.







Door Colour: **Nimbus**Decorative Glass: **Trio Diamond**



Door Colour: Cream White
Decorative Glass: Hathaway



Door Colour: **Shadow**Decorative Glass: **Impression**



Door Colour: Carribean Blue
Decorative Glass: Birchwood



Door Style: Solitaire 4
Door Colour: Clotted Cream
Decorative Glass: Impression

Door Style: **Solitaire 10, Left**Door Colour: **Bright Pink**Decorative Glass: **Tectronic**

Door Style: **Solitaire 4**Door Colour: **Anthracite**Decorative Glass: **Louisiana**

Door Style: **Solitaire 10**, **Right** Door Colour: **Golden Oak** Decorative Glass: **Bloomsbury**










Solitaire 4 & 10

WOODGRAIN TRADITIONAL

A very popular choice combining the modem glazed areas with a traditional farmhouse look.







Merion

WOODGRAIN TRADITIONAL

A great choice for side and back doors the Merion is available with a glazed or 4 grid style option.







Door Colour: **Very Berry**Decorative Glass: **4 Bevel Square**



Door Colour: Chartwell green
Decorative Glass: Artemis



Door Colour: **Anthracite Grey** Decorative Glass: **Louisiana**



Door Colour: **Bolero**Decorative Glass: **Belgravia**



A more contemporary look

MONZA

With its linear etched detailing on a woodgrain, glazed with a flat grained cassette, the Monza offers a stunning entrance that really makes a statement.



LINKS

Offering a simple smooth finish, glazed with a flat stipple cassette, Links offers that minimalist look for a modern and sleek entrance point.




GRAINED

For that middle ground between traditional and contemporary, the woodgrain finish and flat grained cassette option will offer you the perfect balance.



INOX

The ultimate in modern aesthetics for your door with a woodgrain finish and glazed with the stunning Inox stainless steel cassette.




Augusta Long

CONTEMPORARY RANGE

Choose from our grained, smooth and Monza design with a long glazed panel, this is a stunning door.

Alternatively choose the Monza Solic option for complete privacy.







Door Colour: Slate Decorative Glass: Trinity Centre Grained Optior

Decorative Glass: **Trio Diamond**Centre Grained Option

Please note: hardware, glass and colour combinations/placements shown are for visual purposes only. Final manufactured door may vary from those shown.









Door Colour: Stormy Seas Decorative Glass: Athena

Door Colour: Anthracite Decorative Glass: N/A

Monza Solid Option





Augusta

CONTEMPORARY RANGE

Choose from our grained, smooth and Monza design with a long glazed panel this is a stunning door







Door Colour: Bolero Decorative Glass: Luxor

Centre Grained Option

Door Colour: Alaskan Decorative Glass: Monza Etch Lines Door Colour: Military Grey Decorative Glass: Deco

Centre Ionza Optior

Door Colour: Bahia Decorative Glass: Lotus Centre Links Option









Door Colour: Mulberry Decorative Glass: Quadratum Left Monza Optior



Centre Grained Optic





Oakmont/Copenhagen

CONTEMPORARY RANGE

Available in our Monza, grained or smooth links the Oakmont and Copenhagen are a great modern choice.







Door Style: Links Oakmont
Door Colour: Florida
Decorative Glass: Tectronic



Door Style: Monza Oakmont
Door Colour: Slate
Decorative Glass: Birchwood



Door Style: **Grained Copenhagen**Door Colour: **Sage**Decorative Glass: **Skyline**



Door Style: Links Oakmont Door Colour: Olive Grove Decorative Glass: Cubic




Left Option Door Style: Links Square
Door Colour: Stormy Seas
Decorative Glass: Graphite

Centre Option Door Style: **Grained Square**Door Colour: **Agate**Decorative Glass: **Satin**

Centre Option Door Style: Links Square
Door Colour: Anthracite Grey
Decorative Glass: Artemis

Centre Option










Squared

CONTEMPORARY RANGE

Our modern square door design is available in the Monza, grained or smooth links finish.








Vilamoura

CONTEMPORARY RANGE

The inline slim glazing details and grained finish of the Vilamoura offers a contemporary door.









Door Colour: Mulberry
Decorative Glass: Skyline

Monza Option Door Colour: Clay
Decorative Glass: Vector

Grained

Door Colour: Sage Decorative Glass: Cubic

Links Option Door Colour: Anthracite Grey
Decorative Glass: Mercury

Grained Option









Inox Nice

CONTEMPORARY RANGE

The Inox Nice door offers a Mediterranean style with four decorative lites that allow light to stream in.








Inox Lyon

CONTEMPORARY RANGE

Inox Lyon provides a stunning mix of two smaller lites delicately 'bookending' a larger central lite to optimise light penetration.









Door Colour: **Agate**Decorative Glass: **Graphite**

Grained Option Door Colour: **Anthracite**Decorative Glass: **Synergy**

Grained Option Door Colour: **Twilight**Decorative Glass: **Satin**

Grained Option Door Colour: Black
Decorative Glass: Luxor

Links









Inox Munich

CONTEMPORARY RANGE

Inox Nice door offers a Mediterranean style with four decorative lites that allow light to stream in.







Inox Monaco

CONTEMPORARY RANGE

Inox Lyon provides a stunning mix of two smaller lites delicately 'bookending' a larger central lite to optimise light penetration.





Links Option Door Colour: Anthracite
Decorative Glass: Satin

Links Option

Door Colour: **Stormy Seas**Decorative Glass: **Tokyo**

Grained Option









Inox Barcelona

CONTEMPORARY RANGE

The sweeping Barcelona design 'oozes' sophistication and is a popular option. Also available with curve panel detail.









Inox Paris/Biarritz

CONTEMPORARY RANGE

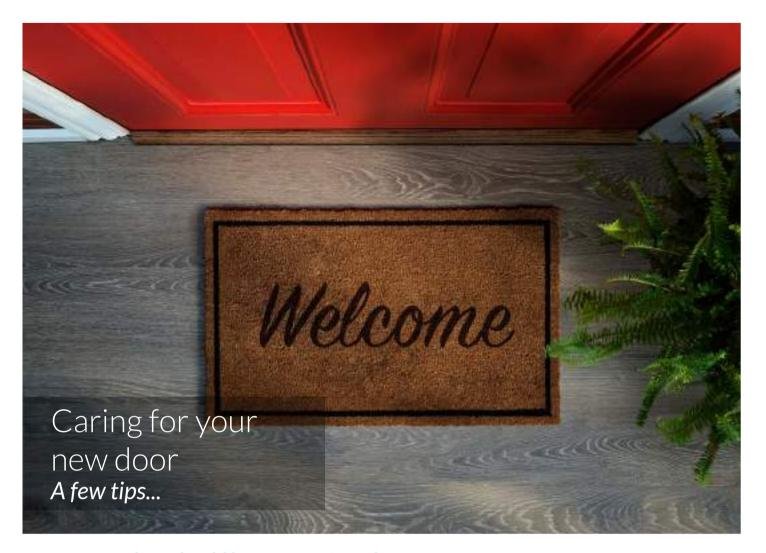
The Inox Paris door delivers flair and grace. Make a rea statement with the Biarritz option.











Your new door should keep you safe and secure for years to come. However with all products, and especially those that are exposed to the elements, we recommend that you carry out a care and maintenance routine.

- Door frames should be washed with warm soapy water, however stubborn stains can be removed using specialist uPVC cleaners and by following the manufacturers' guidelines.
- The door leaf should only be cleaned using warm water or non-aggressive composite door wipes. No solvent-based product or abrasives should be used as these will damage the surface of the skin.
- External glass should be cleaned with warm soapy water and cleaned with a proprietary glass cleaner.
- Hardware can be cleaned with a mild detergent and wiped clean.
- No harsh chemicals or abrasives should be used.
- The door should be maintained for your guarantee to apply. Hinges should be lubricated with engineering oil. Cylinders can be lubricated with Teflon-based products only, as other oils may cause degradation. If necessary, a small amount of lubricant can be applied to the moving parts such as letterplates, handles and knockers.




Space for a sidelight

If you have a hallway with a larger opening you may opt for a statement with the addition of some sidelights to your door.

Note: these are only available in a few of our door styles.











Medinah sidelights use the FLiP Flat grained and Flat stipple cassettes only at this time.



Door Style: Radiant 4
Door Colour: Wedgewood
Door Glass: Hathaway

Door Style: Gleneagles
Door Colour: Shadow

Door Glass: Louisiana

Choose your glass style

Decorative glass transforms doors and makes a personal statement. We offer a range of styles to suit all budgets and tastes to complement our traditional and contemporary doors perfectly.





4 BevelA simple glass design combining 4 clear bevelled glass squares and blackened

caming that allows the light to flood in.





Artisan

Striking and flowing elliptical shapes join an array of crystal clear diamond bevels to create a dazzling effect. Glue chip surrounding textures provide a perfect contrasting finish.



Birchwood

The purity of this linear range draws its inspiration from Frank Lloyd Wright. Hints of cubism come together with leading edge glass technology to create a wonderful multi-textured finish.



Astoria

An Edwardian era design created using a combination of rich coloured glass of varying texture. Encapsulated inside a triple glazed unit to combine traditional leaded glass with 21st Century performance.




Bloomsbury

An impressive large bevel cluster for those looking for a real feature statement. The Bloomsbury bevels will refract light beautifully and its intricate detail is unsurpassed.



Athena

The Athena gracefully combines brilliant cut lines and a clean sandblast finish. The understated half glazed model is a great option as a simple glass design for a back door.



Carrington

Only available in our Marquise door, this simple design and uses traditional lead on a stipple backing glass. The diamond lead design sits proud to the outer pane when glazed into the door.



Belgravia

A Victorian inspired repeat design with a delicate star motif set into a diamond pattern. The combination of etched and clear glass works beautifully well on this traditional timeless design.



Diamonte

Offset diamond clear bevels of the Diamonte design provide a particularly modern finish. This contemporary design is finished to the highest standard with zinc and soldered joints.



Essence

A 1930's style decorative glass design combining a range of bold heritage colours and textured glass with blackened caming and traditional soldered joints.



Grange

Our Bullion uses new techniques to create a very deep cut and impressive look. The circular bands create prisms of light and the design works very well in all styles of property.



Hathaway

Antique coloured glass is joined using a stunning black came and weld. All is encapsulated within the insulated unit for easy upkeep and to protect the design.



Indulgence Grey

The delicately shaped clear glass bevels glisten against the etched glass and create a look of understated and tasteful elegance.





Genuine coloured Spectrum Glass with blackened cames combine to create this stunning

expect in your door. Available in 3 border colours: Amber, Blue or Green.

leadlight design, reminiscent of the Victorian era. With Lanesborough, you can now have all

the benefits of traditional leadlights, with the performance and thermal properties you would



Numbers*

A custom house number as a combination of clear and etched glass, is available on a range of standard glass sizes.



Optimal

Simulated divided lights create the look of individual panes of glass, whilst maintaining the performance benefits of a single double glazed unit.



Onyx

Beautifully handcrafted, the geometry of the brilliant cut recurring diamond motif, complemented by etch effect glass, bring privacy and security to your home.



Prestige

An ageless classic design with crystal cut bevels surrounded by a stipple backing glass. The design incorporates clean zinc lines and traditional welded joints.



Renaissance

'Renaissance' epitomises ultimate luxury. An ornate clear bevel cluster will shimmer and refract natural light beautifully. This lush option is available with the choice of a clear or black crystal cut border.



Stardrop

Stardrop features delicate star drops in a sparse pattern giving a high level of obscurity through the etched texture of the glass.



Tiffany

The Tiffany is reminiscent of designs used in the Victorian period. It uses a combination of vibrant coloured glasses against a background of softly rippled glass, with blackened cames.



Tranquility Zinc

This extremely popular model combines multiple cut bevels and striking backing textures all encapsulated with the insulated glass unit.



Trio Diamonds

The finest quality of hand crafted decorative triple-glazing with a contemporary zinc finish. Luxury crystal cut bevels are sealed securely between 2 panes of safety glass to ensure good looks for many years to come.





Artemis

Simple but extremely effective. The Artemis features an etched glass centre with a clear surrounding border. A strong option for both traditional and modern homes alike.



Aspen

This European style design is produced using high grade brushed stainless lnox elements, that are bonded to the centre pane of glass. This combination provides a unique contrast.



Aztec

A luxury triple glazed option, featuring modern black came with hammered and stipple backing glass. This crisp design offers very high levels of privacy and allows lots of light throughout any entrance.



Cubic

The concentric squares inside a band of sandblasted glass is a subtle take on our Vector design. The Difuso glass ensures high levels of privacy whilst maintaining light transmission.



Deco

Exclusively commissioned by glass artisans, Deco uses a sophisticated frosted backing glass coupled with clear dividing lines that create a simple, elegant and highly desirable contemporary design.



Halo

A stunningly simple design, Halo is created using hand cut glass centres, that are polished and bonded within a clear border. The contrast offers a beautiful combination.



Luxor

Intricate laser cut brushed stainless steel is inset within each triple glazed panel and located with zinc joining strips. A heavily embossed backing glass offers good levels of privacy.



Mercury

A modern clear design laced into an etched backing glass with feature clear glass bevels. Mercury has a chic look with the glass bevels siting proud to the outer class pane.



Milan

A modern yet understated, sleek decorative door glazing. A blend of deep cut glass bevels and 'reed' highly obscure backing glass combine perfectly to reveal an extremely alluring finish.



Panama

A sophisticated, contemporary design incorporating various glass textures with clear 'came' lines. Panama is a twist on lineal Art Deco period style.



Rhapsody

Rhapsody is designed to focus on European styling that suits the door that surrounds them. Contemporary, clean, simple etched designs that have proved very popular.




Synergy

A modern twist on a traditional technique, Synergy combines hand-cut textured glass pieces, contemporary fused glass elements and polished zinc caming.



Tokyo

Tokyo is designed to focus on European styling that suits the door that surrounds them. Contemporary, clean, simple etched designs that have proved very popular.




Vector

By combining Fusion glass tiles with small stainless steel elements and etched glass, Vector is a strikingly modern glazing option that is ideally suited for contemporary doorsets.




Victorian Border

Obscure delicately sandblasted glass combined with a crisp clear keyline gives Victorian Border a classical simplicity that is equally in place in contemporary and traditional doors.








Bold Pink

Inspired by Pop Art and developed into a decorative glass design unlike anything else available by our design consultant Jeyda, Bold Pink makes the ultimate statement.



Etch Lines

The simplicity of the clear lines against the etched effect gives a truly contemporary, minimalist look that combines privacy and design.



Graphite

Graphite is modernity at its best. Using the latest weld-free caming technology in stunning matt black, it is a modern take on decorative glass which will complement any contemporary door.



Hive

Hive has always been a icon of hard work, but more recently, promotes the ideal of togetherness. Its roots have been based in Manchester for centuries – but can be seen across the UK as a symbol of nature.



Impression

Stunning black chrome caming combined with satin and grey bevelled glass pieces, Impression makes a striking statement encapsulated inside a double glazed unit for easy cleaning.



Kew


Kew combines intricate bevel work and soft water glass against a background of obscure etched glass. The central flower motif will make a stunning focal point for any door.



Lotus

Using the 'weld-free' chrome finish aluminium cames, combined with bevelled glass pieces and etched Millenium glass, Lotus is a truly stunning yet simple design.

CONTEMPORARY



Louisiana

Metropolis

Metropolis is inspired by the Art Deco

designs of the 1930's and, with its bold

design and colourways, it looks equally at

home in both traditional and more modern

The complex bevelled design combined with stunning textured glass creates a design with undoubted kerb appeal and 'Wow Factor'



Metallic

Metallic is a brand-new innovation that combines a striking etched backing design with ultra-modern brushed stainless steel




Peak

From the unique Jeyda design collection, Peak is a fabulously unique design with an array of colours and textures combined with fine black lines.




Quantum

Combining our soft acid etched Difuso glass with the deeper texture of the sandblasted design creates a modern, striking glass perfectly suited for contemporary doors.



Quadratum

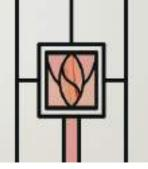
The etched glass squares with delicate clear circles inset in the pattern is a modern twist on the traditional etched glass style.



Skyline


A simplistic yet strikingly modern glass design, Skyline uses a combination of multi-width clear lines against a background of delicately sandblasted glass.






Soul Pink

The combination of delicate pink colours with varying levels of transparency, combine to create a modern design with a nod to the mid-century modern design style.




Spirit Pink

Bold colours and textures glass effects are combined with a beautiful, fused glass



Space

Minimalist and stylish, Space is a modern geometric design of an etched glass design, offset with 3-dimensional black glass elements, encapsulated inside a triple glazed unit.



Tectronic

A truly contemporary design from our in-house designer Jeyda. The geometric shapes are combined with neutral greys and black glass colours to create a design unlike anything else on the market today.



Trinity

The multi-width lines of Difuso soft acid etched glass contrast beautifully with the deeper texture of the sandblasting to create a truly modern design.

Clear or Obscure Glass Options

The majority of our door styles are also available in a standard range of 4 carefully selected Low-E Laminated patterned glass options or Low-E Laminated clear glass.



Minster

Minster pays homage to historic hammered glass and is most suited to period homes or more traditional door styles.



Stippolyte

The timeless appeal of this stipple effect glass makes it one of our most popular options. The surface texture offers very high levels of obscurity and the design suits most door and house styles.



Cotswold

A more heavily textured pattern resembling water cascading over a surface. It is one of our most popular patterns and is especially suitable for doors that require higher levels of privacy.



Satin

Satin glass is an acid etched glass that offers high levels of privacy. It is a very neutral finish similar to sandblast and is ideal for use in both traditional and contemporary doors.

TRADITIONAL door style glass options	Marquise/2-2/2-3	Craftsman	Crown 1	Crown 3	Crown 5	Radiant 4/2	Trillion	Trillion Grid	Princess	Princess 4/9 Grid	Gleneagles	Gleneagles 4 grid	Solitaire 1-2	Solitaire 6	Solitaire 1	Solitaire 3/7	Solitaire 5	Solitaire 4/10	Solitaire 2	Merion	Merion Grid
4 Bevel Square																					
Artemis																					
Artisan																					
Aspen																					
Astoria																					
Athena																					
Aztec																					
Belgravia																					
Birchwood																					
Bloomsbury																					
Bold Pink																					
Carrington																					
Cubic																					
Deco	_																				
Diamonte																					
Essence																					
Etch Lines																					
Grange																					
	_												_					_			
Graphite	•										-		•	-	-			•			
Halo			_	_		_															
Hathaway		•	•	•		-							-								
Hive	_		_	_		_					_					_		_	_		
Impression	•	-	•	•		-			•		-		•			•	•	•	•		
Indulgence Grey	_												_			_					
Kew	-	•											•	_	_		•				
Lanesborough	•										_			•	•	•					
Lotus	_	_														_		_			
Louisiana	-	•				•			•				•	•	•			•		•	
Luxor																•	•	_			
Mercury	-					-												•			
Metallic														•	•						
Metropolis	-					•			•				•					•			
Milan	-					-							•					•			
Numbers			•	•					•										•		
Onyx							•				•					•	•				
Optimal					-			•		•		-									-
Panama		-																			
Peak			-																-		
Prestige	-		-	-		-							•			•		•	•		
Quadratum																					
Quantum																					
Renaissance							•									•	•				
Rhapsody																					
Skyline																					
Soul Pink	-																				
Space														•	•						
Spirit Pink	-																				
Stardrop			-	-									•						•		
Synergy							•				•					•	•				
Tectronic	-					-							•					•			
Tiffany		-														•	•				
Tokyo																					
Tranquility Zinc	-	-	-	-			•						•	-	•	•	•	•	•		
Trinity															•		•				
Trio Diamond	•		-	•		-			•				-				•		-		
Vector																•					
Victorian Border																					

Bill	CONTEMPORARY door style glass options
Artican Appen Alaria Al	4 Bevel Square
Agen Actoris Actoris Actoris Actoris Actoris Actoris Actoris Actoris Biographic Biographi	Artemis
Actors Actors Belgrande Belgrande Bilder Bilder Bilder Bouthray Bod Prick Currington Cubic Currington Cubic Bilder	Artisan
Adhens	Aspen
Active Delgravia Delgravia Delgravia Delgravia Discondury Discondury Discondury Deca	
Derignation	
Bicchrood	
Bicombury	
Bodd Pick Carriègion Carleignon Cable	
Carringtion Cubic	
Cubic	
Dearonte	
Diamonte	
Etritures	
Ech Lines	
Grange Graphite III III III III III III III III III II	
Graphite	
Halo Hathhavay Hive Impression Indulgence Grey Kew Lanesborough Louts Lo	
Hathaway Hilve Impression Impression Impression Implementation Imp	
Hive	
Impression	
Indulgence Grey Kew Lanesborough Louis ana Metropolis Milan Milan Numbers Il I	
Lotus	
Lotus Louisiana Luxor Mercury Metallic Metropolis Milan Numbers Onyx Optimal Panama Peak Prestige Quadratum Quantum Renaissance Rhapzody Skyline Soul Pink Space Spirit Pink Stardrop Synergy Tectronic Tiffary	
Louisiana	Lanesborough
Luxor	Lotus
Metcopolis Metropolis Milan Numbers Onyx Optimal Panama Peak Prestige Quadratum Quantum Renaissance Rhapsody Skyline Soul Pink Space Spirit Pink Stardrop Synergy Tectronic Tiffany	Louisiana
Metallic	Luxor
Metropolis Milan Numbers Onyx Optimal Panama Peak Prestige Quadratum Quantum Renaissance Rhapsody Skylline Soul Pink Space Spirit Pink Stardrop Synergy Tectronic Tiffany	Mercury
Milan Numbers Cryx Cotimal Panama Peak Prestige Quadratum Quantum Renaissance Rhapsody Skyline Soul Pink Space Spirit Pink Stardrop Synergy Tectronic Tiffany	Metallic
Numbers	Metropolis
Coptimal Panama Peak Prestige Quadratum Quantum Renaissance Rhapsody Skyline Soul Pink Space Spirit Pink Stardrop Synergy Tectronic Tiffany	Milan
Optimal Panama Peak Prestige Quadratum Quantum Renaissance Rhapsody Skyline SoulPink Space Spirit Pink Stardrop Synergy Tectronic Tiffany	Numbers
Panama Peak Prestige Quadratum Quantum Renaissance Rhapsody Skyline Soul Pink Space Spirit Pink Stardrop Synergy Tectronic Tiffany	
Peak Prestige Quadratum Quantum Renaissance Rhapsody Skyline Soul Pink Space Spirit Pink Stardrop Synergy Tectronic Tiffany	
Prestige Quadratum Quantum Renaissance Rhapsody Skyline Soul Pink Space Spirit Pink Stardrop Synergy Tectronic Tiffany	
Quantum Quantum Renaissance Rhapsody Skyline Soul Pink Space Spirit Pink Stardrop Synergy Tectronic Tiffany	
Quantum Renaissance Rhapsody Skyline Soul Pink Space Spirit Pink Stardrop Synergy Tectronic Tiffany	
Renaissance Rhapsody Skyline Soul Pink Space Spirit Pink Stardrop Synergy Tectronic Tiffany	
Rhapsody Skyline Soul Pink Space Spirit Pink Stardrop Synergy Tectronic Tiffany	
Skyline Soul Pink Space Spirit Pink Stardrop Synergy Tectronic Tiffany	
Soul Pink Space Spirit Pink Stardrop Synergy Tectronic Tiffany	
Space Image: Control of the control of th	
Spirit Pink Stardrop Synergy Tectronic Tiffany	
Stardrop Synergy Tectronic Tiffany	
Synergy Tectronic Tiffany	
Tectronic Tiffany Tiff	
Tiffany	
Tranquility Zinc	
Trinity	
Trio Diamond	Trio Diamond
Vector	Vector
Victorian Border	Victorian Border

Choose your hardware

Your furniture choices for your new door can really complement and enhance the look of your door. Whether you're looking to complete your traditional or contemporary door, you'll find the hardware that gives you the perfect finishing touch. You have 9 great colour options to choose from, supplied complete with a full 10 year mechanical guarantee and surface finish warranty.

Lever Handles



ATTITUTE OF THE PARTY OF THE PA

Pad Handles



Letterplates



Urn Knockers Available with or without Spyhole White Bright Chrome Satin Chrome Gold Graphite Bright Bronze Anthracite Black Antique Black



Fully suited hardware

The Sweet range has curve appeal with edgeless longlasting beauty as standard, whilst offering outstanding resilience and longevity.







Make your door SMART!

Upgrade your lock to Ultion Smart to control your door lock with your smartphone, your watch, by voice command or with a key.

Unlock on approach

You can set Ultion Smart to unlock as soon as you enter the unlock zone without even touching your phone.

Lock behind you

Never wonder if you locked the door again. You can set how long Ultion Smart stays unlocked for before securing the door again.

Send guest keys by phone

You can send a digital key or numerical code for use of the optional wireless key pad. These can be used as a timed or permanent access straight to a guest's phone by text or email.

Voice control

Operate via Alexa and Siri.

£2000 Security Guarantee

Ultion and Ultion Smart locks give the highest protection from the most common method of forced entry - lock snapping.

Registered locks are covered by the £2000 Security guarantee.

Activate your Ultion 5 year guarantee for free at www.ultion.co.uk



Wireless keypad

The wireless keypad option connects to Ultion Smart using bluetooth. You get all the convenience of a keypad without fitting a control panel to your front door.

Find out more at www.ultion-lock.co.uk/ultion-smart

THE PERFECT ENTRANCE FOR YOU AND YOUR HOME







Minimal maintenance.

No painting or warping, just a simple wipe down.

Much more secure.

Fitted with Ultion cylinder and achieving SBD (Secured by Design) standard.

A unique entrance.

Choose from a range of styles, colours and hardware.

Smart door option.

With Kubu and Ultion Smart you can keep track of your door status wherever you are.



