

# **Equipment for spray shops** and production facilities



# **TRIVECPAINT**MOVABLE DRYING RACKS

#### The unique advantages of TrivecPaint adjustable drying racks



# TRIVECPAINT PAINTING AND SPRAYING

### **Spray stand for doors**

With this spray stand developed specifically to spray doors with greater ease, doors can rotate around their axis. This allows you to spray doors all sides without intermediate drying. After spraying, the door, including pins, can be placed on a matching drying rack. This way, the wet paint does not come into contact with the supports. An efficient method to spray all sides of the doors in a single session.



#### Rotary spraying table

Useful tool for spraying panels, kitchen fronts, stair treads, or other objects. Thanks to the adjustable arms with two pivot points each, support is provided for almost all sizes of subjects. Available in various configurations.



#### **Spray stand**

With the Trivec spray stand, the process of spraypainting kitchen cabinet fronts or other workpieces while hanging them is simplified. Spraying objects while they are hanging offers the advantage of easily coating workpieces from all angles. Available with a variety of hooks to accommodate your workpieces.



#### **Pouring aid**

An ergonomic tool for pouring paints, varnishes, or other liquids from 20 or 30-liter drums. This pouring aid is mobile, to eliminate the need of hauling heavy barrels over long distances. Also available for wall mounting.



# **TRIVECPAINT**STORAGE & TRANSPORT

### **Assembly rack**

For damage-free storage, transport or sorting of sprayed panels or parts. Available as a custom solution to optimally fit panel and/or utility vehicle dimensions. This reduces rejects and repair work.





#### Mobile cantilever rack

Specially designed for situations where solid wood, frame parts, beams and stair parts occur. Thanks to its 500 mm beams and 9 levels, this model is ideal for the carpentry and stair industry.



### **Board trolley**

The ideal solution for transporting tabletops, doors and large panels. The handles can be easily removed for increased flexibility.





#### **Door/frame trolley**

For transporting or storing doors, assembled frames or metal sheets. This trolley can be configured as desired with a customized height or more storage spaces.




LOAD CAPACITY 700 KG

SUITABLE FOR DOORS UP TO 2600 MM HIGH

## TRIVECPAINT INDUSTRY

#### **IBC tilt stand**

In practice, IBC (Intermediate Bulk Container) containers are often not fully emptied, resulting in product losses and an increased waste stream. With the convenient hand winch on the back, the containers can be easily tilted, ensuring that valuable contents are fully utilized.




#### Mobile spray booth

The mobile spray booth from Trivec functions as a "stand-alone" and does not require any installation work. The spray booths are also available in combination with a spray stand or a spray turntable to make the mobile spray station complete.

### Sanding table

When sanding furniture panels, whether it's a preliminary or intermediate step, a significant amount of dust is produced. Even when using a sanding machine connected to a vacuum cleaner, not all the dust is effectively collected. With the Trivec sanding table, you can ensure that dust is evenly drawn in

across the entire surface and gathered in the built-in dust bags.





Available dimensions:

x1 m 1x1.5 m

1x2 m

1x2.5 m

1x3 m

### Fixed spray booth

With a fixed spray booth setup, we aim to offer a tailored solution for your specific needs. To understand your requirements, we'd love to arrange a visit to discuss the possibilities and find the best fit for your needs.






# TRIVECPAINT LIFTING TABLES

#### TrivecPaint lifting tables in many configurations

The mobile lifting table allows objects to be at the ideal working height at all times. The working height is infinitely adjustable between 400 mm and 1000 mm, allowing you to work ergonomically on any project. The scissor mechanism ensures stability, even when the weight distribution is uneven. All models are available with a steel,



Haven't found the right solution yet? Contact us for alternative possibilities. We will gladly advise you about the appropriate solution.

