





ABOUT US

- 4 The Prism story
- 6 Recent projects
- IO A typical day at Prism

BROCHURE

- 12 The Prism range
- 18 Shower screens
- 50 Bath screens
- 64 Sliding doors



Easily specify your shower in a few steps following our guidance and colour coded keys on the page of your chosen shower style.

Find all information about our finishes and hardware in the pull-out back cover.

ADDITIONAL

- 78 Glass and frame options
- 82 Other products
- 34 Guarantee, sustainability and accreditations

THE PRISM STORY

We would like to introduce you to Prism. We make bespoke shower screens to your custom specification. Whether you need a one-off statement shower screen to compliment a dream bathroom, or multiple bespoke sizes for a large development, we ensure consistency, quality and flexibility.







To fully understand Prism, it is key to know where we have come from. Whilst the brand is new, our expertise is not. For the past 10 years at Mega Glass we have been supplying glass to the construction sector, manufacturing and installing thousands of shower screens for some of the country's prestigious public spaces and private residences. When the industry called for the best in bespoke showers, they came to us. Prism is the next chapter in the Mega Glass story.

We don't just supply the trade: Prism gives architects, designers, specifiers, showrooms, house builders, developers and consumers direct access to us. We ensure the highest quality, service and expertise throughout the process.

WHY CHOOSE US

Bespoke used to mean complicated, time consuming and expensive. Unique to the industry, **all of our showers are made bespoke** to custom fit any space.

We offer a user-friendly, step-by-step product builder that allows a 'pick and mix' offering:
Perfect for architects, designers and developers as well as a powerful tool on the showroom floor.
For specifiers and contractors who need to deliver what the architect and/or designers imagine, our offer can help facilitate credible and cost-effective options with little or no compromise.

Showers with endless possibilities – 8 types of glass, 11 hardware finishes, an extensive range of hardware, framed and frameless styles and in excess of 25 layouts, all in bespoke sizes.

Prism is bringing **real choice to industry time-scales** and pricing in a fresh, customer focussed way. In short you get the design you want, built by a team who truly know what quality is. And because we hold glass stock and **manufacture at our own premises** in the UK, lead times are short and remedials/urgent orders can be turned around quickly.

This is the Prism DNA.



OUR EXPERTISE COMES FROM 10 YEARS OF:

- Manufacturing using a combination of state-of-the-art-plant and skilled operatives
- Providing both a supply-only and supply & install service to the industry
- Fulfilling commercial contracts: Our knowledge ensures we understand the comprehensive paperwork, valuations, language, programming, FORS, logistics, H&S and other contractual requirements
- Working across new-build and refurbishment projects, multi-plots and single residences
- Training our staff: All installation teams are CSCS card holders, our drivers are FORS trained and we work with CITB to fund a number of staff every year to undertake various NVQ's ranging from Levels 1-6
- Understanding the logistics of delivering glass.
 From packaging with protective film, corner
 protectors and edge-banding, a vast amount
 of what we send out is delivered by our in-house
 drivers. Where an order is for multiple items
 we work to a call-off schedule to suit the needs
 of the project.

Prism may be new but our expertise runs deep.

RECENT **PROJECTS**

1. Project: Embassy Gardens - SW8 Main Contractor: Ballymore

> **Architect:** Reddy Architecture + Urbanism **Details:** Survey, manufacture and install shower and bath screens to 586 apartments

across 21 levels in two blocks Completed: December 2021

Value: £244,000

2. Project: The Dumont - SE1

Main Contractor: St James, Berkeley Homes **Architect:** John Robertson Architects

Details: Survey, manufacture and install shower screens, bath screens & shower doors to 180

apartments, across 30 floors Completed: April 2021 **Value:** £231,000

3. Project: Centre Point - WC1A Main Contractor: Mulitiplex **Architect:** Conran and Partners

> Details: Design, survey, manufacture and install shower screens, bath screens and bespoke LED

mirrors throughout 260 apartments

Completed: July 2019 **Value:** £484,000

4. Project: Sovereign Court - W6 **Developer:** Berkeley Homes

> Architect: Lifschutz Davidson Sandilands **Details:** Survey, manufacture and install framed shower and bath screens to 325 apartments across five cores

Completed: April 2022 **Value:** £132,000

5. Project: Kensington Row - W14

Main Contractor: St Edward, Berkeley Homes

Architect: RGP Architects

Details: Survey, manufacture and install bi-fold doors, shower screens and bath screens across two phases of the development. All shower screens were installed with the Prism underframe

Completed: May 2022 **Value:** £230,000

6. Project: Auriens 2 Dovehouse Street - SW3


Main Contractor: Multiplex Architect: PDP London

Details: Survey, manufacture and install DDA compliant shower screens and doors

to 94 apartments Completed: August 2021

Value: £120,000







4. Sovereign Court - W6 0BT



2. The Dumont - SE1



5. Kensington Row - W14



6 Auriens 2 Dovehouse Street - SW3

Trusted by the best in the business.

Our combination of knowledge, experience and extensive range of products has helped us win and fulfil many prestigious projects. Our shower screens have graced everything from multi-million pound properties to hotels, developments and student accommodations. Our clients know that the highest quality does not always come at the highest cost. Here are some of our project highlights:



7. Project: Chelsea Barracks - SW1W

Main Contractor: Mace Architect: Squire & Partners

Details: Survey, manufacture and install all shower screens and bath screens to phase 1 of the scheme

totalling 350 apartments **Completed:** July 2018 **Value:** £262,000

8. Project: The Corniche - SE1

Main Contractor: St James, Berkeley Homes **Architect:** John Robertson Architects

Details: Survey, manufacture and install shower screens and bath screens within 338 apartments as well as all glass elements within the spa area. All hardware was made to a completely bespoke finish

Completed: August 2018

Value: £548,000

9. Project: 9 St. Mary Abbots Place – W8

Developer: London Projects **Architect:** CAMM Architects

Details: Design, suvery, manufacture and install clear and reeded shower screens and mirrors

through 24 apartments **Completed:** November 2021

Value: £35,000

10. Project: Northfields, HA0 **Developer:** Berkeley Homes

Architect: Lifschutz Davidson Sandilands **Details:** Manufacture and deliver 243 shower

screens and 378 bath screens **Completed:** October 2021

Value: £220,000

11. Project: Manhattan Loft Gardens - E20

Main Contractor: Bouygues

Architect: Skidmore, Owings & Merrill (SOM) **Details:** Survey, manufacture and install shower screens, shower doors and bath screens to 318 apartments **Completed:** January 2021

Value: £200,000

12. Project: Mandarin Oriental Hotel - SW1X **Main Contractor:** Vinci Construction

Architect: Purcell Architects

Details: Design, survey, manufacture and install shower screens, bath screens and bespoke reeded mirrors to 168 guest rooms

Completed: March 2019

Value: £330,000



7. Chelsea Barracks - SW1W



8. The Corniche - SE1



9. 9 St. Mary Abbots Place - W8 6LS



10. Northfields, HA0



11. Manhattan Loft Gardens - E20



12. Mandarin Oriental Hotel - SW1X

A TYPICAL DAY AT PRISM

6:00 Our factory manager arrives.

Lights are switched on in our 40,000 sq. ft state-of-the-art manufacturing facility where, daily, hundreds of glass products are manufactured for projects around the UK. Our glass processing centre is an unrivalled resource to create bespoke showers.



Our factory just outside London

6:10

First vehicles leave early for site drop off in central London, where our contract installation teams are ready and waiting to take delivery. Back at base, our production manager allocates the days production flow.



7:30

Production team signs in and gets to work. New orders are cut whilst work in progress seamlessly resumes. A single sheet of glass, once selected, will typically flow through the factory over 3-5working days.





- Cutting
- Polishing
- Waterjet cutting
- CNC shaping
- Drilling
- Bevelling
- Mitred edging
- Toughening
- Backpainting
- Laminating
- Sandblasting
- UV bonding
- Product assembly

8:00

Office team processes first work tickets of the day with details of all customerand specification requirements, to ensure a timely transition to product creation.

8.15

Large delivery of stock arrives and is offloaded. Typically, we receive glass in jumbo sheets sized 6000 x 3210mm. These sheets are mechanically lifted and organized in giant racks, ready for selection and processing. Our stockholding numbers 1500 sheets of glass, representing over 75 different glass types.



9:00

Health & safety walk around: glass factories can be a dangerous environment. Our staff are the heartbeat of our operation and part of the Prism family. We take H&S seriously.

10:30

Supplier meeting to ensure good stock levels are maintained. We build long lasting relationships with high quality suppliers, to ensure we can deliver excellence now and always.



11:00

Glass waste is collected as part of our recycling commitment to sustainability. In a typical year, we will recycle over 150 tonnes of glass equating to 45,000Kg of CO2 prevented from going into the atmosphere.



12:30

Lunch break begins for half of the factory team time for them to recharge. On return, the other half will begin their lunch break allowing production to continue efficiently.



14:00

Departmental office personnel meet to discuss details of complex orders received. Our aim is to get glass manufactured correctly first time, every time.



15:30

Final QC on all panels being dispatched the following day.



16:15

Vehicles are prepared for deliveries the next day with glass loaded and delivery notes ready for customer sign off.



16:45

Directors and managers meet to discuss Prism contracts, clients and future products.

17:00

Core factory team down tools and sign out, leaving behind a dedicated Prism shift to continue working on orders. We put in the hours to ensure we consistently deliver on time.





THE PRISM RANGE



Please open the pull-out back cover to get the full brochure experience

Overview p.14
Shower screens p.18
Bath screens p.50
Sliding doors p.64

Our brochure offers real choice across three main categories:

- Shower screens (p.18)
- Bath screens (p.50)
- Sliding doors (p.64)

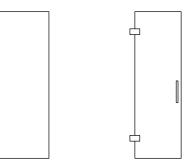
In each category we offer multiple configurations:

- 8 glass types
- 11 hardware finishes
- An extensive range of hardware styles
- All shower and bath screens also available framed, some in crittal style

And if what you want or imagine is not in the catalogue, do get in touch, we will be able to provide it through our strong supplier relationships and in-house bespoke manufacturing.

SHOWER SCREENS

Whether it be a corner, alcove or wetroom, our shower configurations have it covered.



Serene

— р.20

Nero

— р.30

Atlantis

— р.38

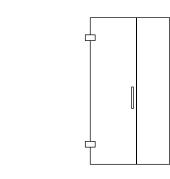
Moonrise

— р.46



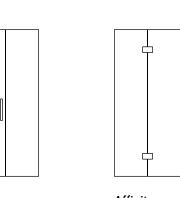
Katara

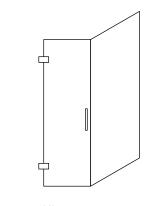
— р.22

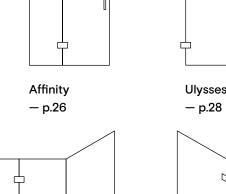


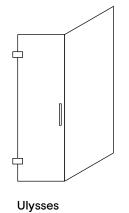
Nord

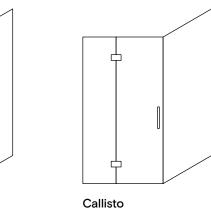
- p.24

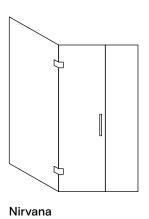


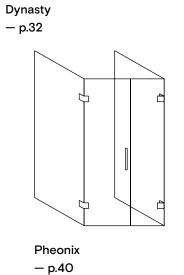


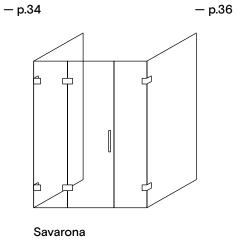


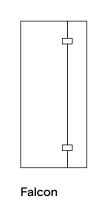






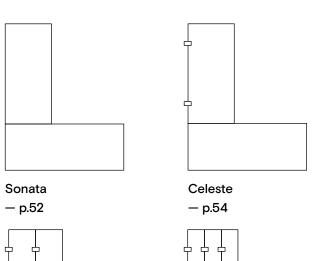


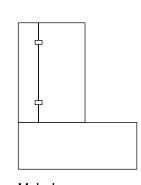


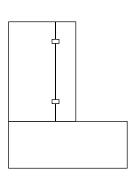


Falcon — р.42 — р.44

BATH SCREENS







Melody — р.56

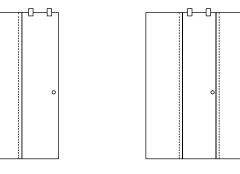
Capella — р.58

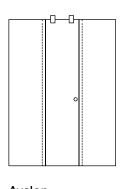
Styles to compliment the perfect bathtub,

our screens are practical and look the business.

SLIDING DOORS

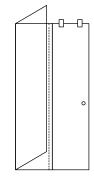
Our sliding door options are perfect for where space is an issue or an engineered look is desired.

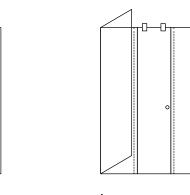




Calypso

— р.62

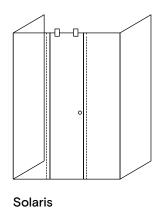




Eclipse — p.70

Luna — р.72

Avalon — р.68



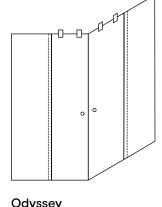
Aria

— р.6О

Astoria

— р.66

— р.74



Odyssey — р.76

Note: All brochure images are for illustrative purposes only

Ariela

— р.48

HOW TO USE THIS BROCHURE

Example calculation:


ATLANTIS

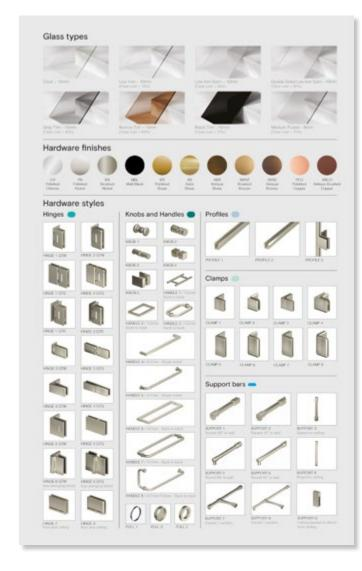
Begin by opening out the pull-out back cover to reveal images and codes of all glass types, hardware finishes and styles

- Making use of configurations displayed on page 14/15 of the brochure, identify and select the appropriate layout for your shower and move to the corresponding page.
- Refer to the technical information, bottom left of the page, to determine panel references within your chosen shower iteration.
- Identify and take note of the cost of each panel using the closest dimension rounded up to the nearest 100mm. Costs noted are representative of clear glass and include profile 1 in a chrome finish where required, and all the seals necessary to properly fit a door.
- If an alternative glass type is chosen, refer to the pull-out back cover to view the applicable price percentage uplift and make a note of adjusted glass panel costs.
- Choose whether you require a left-hand or right-hand configuration and ensure this is noted on your order.
- Using the pull-out back cover, choose your preferred hinge style and finish. Locate the correct cost using the 'Choose your hinges' pricing table and make a note. If there is no cost displayed, your selection is not available.

- If you would like profiles to be in an alternative finish to chrome, or wall clamps are preferred, locate the correct cost using the 'Choose your profile' pricing table and make a note.
- Refer to the pull out back cover to view the selection of knobs, handles and pulls available. Locate the corresponding costs in the 'Choose your knob, handle or pull' pricing table and make a note. Pull 1 is a polished hole with no additional hardware. If not applicable to your chosen configuration, skip this step.
- PRefer to the pull-out back cover to view support bars and ceiling clamps (ceiling clamps can only be selected if your screen finishes between 35-45 from the ceiling) and make your selection. Locate the correct cost using the 'Choose your support bars' table and make a note. If not applicable to your chosen configuration, skip this step.
- Refer to the pull-out back cover to view corner clamps and make your selection. Locate the correct cost using the 'Choose your corner clamps' pricing table and make a note. If not applicable to your chosen configuration, skip this step.

The total sum of your noted costs from steps 3 – 10 will be the cost of your chosen shower configuration and hardware in your selected finishes inclusive of VAT (excludes delivery).





The pull-out back cover reveals the images and codes of all glass types, hardware finishes and styles




Example of notes:

Item	(Table) Description	Unit Cost	QTY	Total Cost
3	Return A – 800mm	£705.00	1	£705.00
	Screen A – 400mm	£585.00	1	£585.00
	Door A - 700mm	£745.00	1	£745.00
	Screen B - 350mm	£395.00	1	£395.00
				£2,430.00
4	Alternative Glass Type – Bronze Tint (+60%)	£1,458.00	1	£3,888.00
5	Left Hand Opening			
6	Profile 1 (ABCO)	£1,005.00	1	£1,005.00
7	Hinge 2 GTG (ABCO)	£590.00	1	£590.00
8	Handle 6 (ABCO)	£370.00	1	£370.00
9	Clamp 8 (ABCO)	£340.00	1	£340.00
10	Support 8 (ABCO)	£505.00	1	£505.00
				£2,810.00
	Total Cost			£6,698.00

SHOWER SCREENS

Whether it be a corner, alcove or wetroom, our shower configurations have it covered.



SERENE



Example configuration

Glass type: Clear Hardware finish: Chrome (CH) Profile: Profile 1 Hinges: NA Knob/handle/pull: NA Wall clamps: NA Corner clamps: NA Support bar: Support 9

Glass height: 2200mm Screen A width: 1000mm

Specified RRP inc VAT: £860.00


Technical information

The following costs and information are based on a height of 2200mm. Anything in excess of this will require a price on application.

All screens and returns are supplied with profile 1 to the floor and wall(s) in a chrome finish.

A support bar is required to any screen or return that exceeds 700mm in width and/or hinges a door (a ceiling clamp can be used if the glass finishes 35-45mm from the ceiling).

All prices are RRP (inc VAT) and exclude delivery.



Hinges Knob/Handle/Pull Track Support Bar Corner Clamps Profiles/Clamps

Drawings illustrate a Left-Hand opening.

1. Choose the size of each panel

Width per panel (up to)	100mm	200mm	300mm	400mm	500mm	600mm	700mm	800mm	900mm	1000mm
Screen A	£230	£285	£340	£395	£450	£500	£555	£610	£665	£720

All screens, doors and returns are priced using clear glass. Refer to step 2 for alternative glass options.

All screens and returns are supplied with profile 1 to the floor and wall(s) in a chrome finish. Refer to step 4 for alternative profiles and finishes.

2. Choose your glass type

Refer to the pull-out back cover to view the price percentage uplift of alternative glass types.

3. Choose left-hand or right-hand configuration

Technical drawing shows left-hand configuration.

4. Choose your profile

СН	PN	BN	MBL	BR	SB	ABR	BBRZ	ABRZ	PCO	ABCO				
Profile Prism showers are priced with all necessary profiles in chrome. Alternative finishes and/or styles are detailed below alongside any price uplift.														
inc	£265	£135	£150	£210	£145	£300	£400	£390	£460	£335				
£120		£120												
£250		£305	£310											
						an be re	eplaced	with a	pair of					
£200	£255	£240	£235	£245	£250	£270	£295	£380	£325	£335				
£250	£260	£250	£305	£530	£250	£450	£305	£275	£265	£265				
£355	£395	£370	£400	£380	£435	£490	£570	£500	£360	£455				
£435	£435	£435	£350	£395	£520	£590	£595	£520	£360	£360				
	Profile Alterna inc £120 £250 Wall c clamp: £200 £250 £355	Profile Prism Alternative fini inc £265 £120 £250 \$Wall clamps (clamps. See £200 £255 £250 £260 £355 £395	Profile Prism shower Alternative finishes ar Alternative finishes ar inc. inc. £265 £135 £120 £120 £250 £305 Wall clamps (cost prolamps. See options at 200 £200 £255 £240 £250 £260 £250 £355 £395 £370	Profile Prism showers are profile Prism showers are profiled and/or styling and/or styling and/or styling and and/or styling and	Profile Prism showers are priced wind Alternative finishes and/or styles are inc. £265 £135 £150 £210 £120 £120 £305 £310 £250 £305 £310 £310 Wall clamps (cost per pair) Wall prolamps. See options and price upliff £200 £255 £240 £235 £245 £250 £260 £250 £305 £530 £355 £395 £370 £400 £380	Profile Prism showers are priced with all ne Alternative finishes and/or styles are detailed inc £265 £135 £150 £210 £145 £120 £120 £145 £150 £210 £145 £120 £305 £310 *** **	Profile Prism showers are priced with all necessary Alternative finishes and/or styles are detailed below inc £265 £135 £150 £210 £145 £300 £120 £120 £145 £300 £250 £305 £310	Profile Prism showers are priced with all necessary profile Alternative finishes and/or styles are detailed below alongs inc £265 £135 £150 £210 £145 £300 £400 £120 £120	Profile Prism showers are priced with all necessary profiles in chr Alternative finishes and/or styles are detailed below alongside any inc. inc. £265 £135 £150 £210 £145 £300 £400 £390 £120 £120 £120 £145 £300 £400 £390 £250 £305 £310 £300 £400 £390 Wall clamps (cost per pair) Wall profiles can be replaced with a clamps. See options and price uplift below £200 £255 £240 £235 £245 £250 £270 £295 £380 £250 £260 £250 £305 £530 £250 £450 £305 £275 £355 £395 £370 £400 £380 £435 £490 £570 £500	Profile Prism showers are priced with all necessary profiles in chrome. Alternative finishes and/or styles are detailed below alongside any price of the				

5. Choose your support bar

	СН	PN	BN	MBL	BR	SB	ABR	BBRZ	ABRZ	PCO	ABCO
			are red	quired o	on any	fixed s	creen t	nat hin	ges a d	oor AN	D/OR
SUPPORT 1	£210	£235	£225	£235	£260	£265	£305	£370	£335	£255	£265
SUPPORT 2	£220	£250	£245	£245	£270	£260	£310	£370	£345	£265	£265
SUPPORT 3	£195	£250	£210	£240	£220	£260	£290	£345	£315	£255	£260
SUPPORT 4	£185	£200	£180	£190	£205	£225	£230	£330	£260	£230	£225
SUPPORT 5	£205	£230	£205	£205	£220	£245	£245	£355	£290	£255	£365
SUPPORT 6	£145	£185	£150	£160	£185	£175	£205	£255	£190	£170	£185
				screens nstead				om the	ceiling,	a ceilir	ng
SUPPORT 9	£140	£135	£135	£140							

Extra:

KATARA



Example configuration

Glass type: Medium Fluted Hardware finish: Polished Brass (BR) Profile: NA Hinges: Hinge 1 GTW Knob/handle/pull: Handle 2 Wall clamps: NA Corner clamps: NA Support bar: NA

Glass height: 2200mm Door A width: 700mm

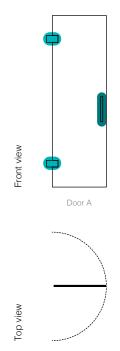
Specified RRP inc VAT: £1,693.75


Technical information

The following costs and information are based on a height of 2200mm. Anything in excess of this will require a price on application.

All doors are supplied with the required seals.

All prices are RRP (inc VAT) and exclude delivery.





1. Choose the size of each panel

Width per panel (up to)	100mm	200mm	300mm	400mm	500mm	600mm	700mm	800mm	900mm	1000mm
Door A	£365	£430	£490	£555	£620	£680	£745	POA	POA	POA

All screens, doors and returns are priced using clear glass. Refer to step 2 for alternative glass options.

All doors are supplied with the required seals.

2. Choose your glass type

Refer to the pull-out back cover to view the price percentage uplift of alternative glass types.

3. Choose left-hand or right-hand configuration

Technical drawing shows left-hand configuration.

4. Choose your hinges

Finishes															
	СН	PN	BN	MBL	BR	SB	ABR	BBRZ	ABRZ	PCO	ABCO				
	Glass to wall (cost per pair)														
HINGE 1 GTW	£315	£305	£330	£360	£270	£445	£455	£625	£525	£430	£470				
HINGE 2 GTW	£325	£400	£330	£325	£420	£480	£530	£640	£540	£325	£480				
HINGE 3 GTW	£320		£390	£350											
HINGE 4 GTW	£285		£305	£295											
HINGE 5 GTW	£415		£425	£425	£425	£425									
		to ceili g fixed				se hing J.	es can	only be	used w	hen the	door				
HINGE 7	£345	£360	£345	£370	£355	£445	£445	£545	£525	£380	£380				
HINGE 8	£360	£370	£360	£440	£340	£360	£455	£620	£455	£525	£415				

5. Choose your knob, handle or pull

Finishes	CH	PN	BN	MBL	BR	SB	ABR	BBRZ	ABRZ	PCO	ABCO
	Knob	5									
KNOB 1	£50	£55	£50	£50	£50	£55	£60	£85	£55	£70	£70
KNOB 2	£55	£60	£60	£60	£55	£55	£70	£90	£65	£75	£85
KNOB 3	£40	£40	£40	£50	£35	£50	£50	£70	£60	£55	£50
KNOB 4	£65	£95	£95	£80	£85	£85	£100	£100	£85	£90	£75
KNOB 5	£135	£160	£160	£160	£155	£130	£150	£160	£160	£135	£135
	Handl	es									
HANDLE 1	£220	£210	£220	£240	£190	£210	£210	£240	£240	£240	£325
HANDLE 2	£125	£125	£125	£140	£120	£145	£185	£175	£185	£185	£185
HANDLE 3	£70	£80	£70	£70	£70	£70	£110	£90	£110	£110	£110
HANDLE 4	£105	£155	£140	£155	£140	£200	£200	£155	£200	£200	£200
HANDLE 5	£75	£95	£75	£85	£100	£95	£105	£105	£70	£130	£130
HANDLE 6	£255	£255	£255	£275	£235	£370	£370	£370	£370	£370	£370
HANDLE 7	£120	£175	£150	£160	£145	£175	£175	£240	£230	£240	£165
HANDLE 8	£115	£125	£115	£120	£110	£115	£120	£115	£110	£115	£110
	CNC	oull (pol	ished h	ole only	/)						
PULL 1 Round	£85										
PULL 1 Oval	£85										
	Finge	r-pull									
PULL 2	£125		£115	£130							
PULL 3	£125		£115	£95							

Extra:

NORD



Example configuration

Glass type: Low Iron Satin Hardware finish: Brushed Nickel (BN) Profile: Profile 1 Hinges: Hinge 5 GTW Knob/handle/pull: Handle 6 Wall clamps: NA Corner clamps: NA Support bar: Support 3

Glass height: 2200mm Door A width: 700mm Screen A width: 900mm

Specified RRP inc VAT: £2,928.50

Technical information

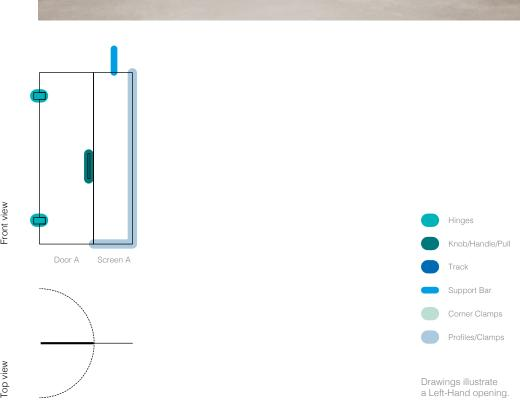
The following costs and information are based on a height of 2200mm. Anything in excess of this will require a price on application.

All screens and returns are supplied with profile 1 to the floor and wall(s) in a chrome finish.

A support bar is required to any screen or return that exceeds 700mm in width and/or hinges a door (a ceiling clamp can be used if the glass finishes 35-45mm from the ceiling).

All doors are supplied with the required seals.

All prices are RRP (inc VAT) and exclude delivery.



1. Choose the size of each panel

Width per panel (up to)	100mm	200mm	300mm	400mm	500mm	600mm	700mm	800mm	900mm	1000mm
Door A	£365	£430	£490	£555	£620	£680	£745	POA	POA	POA
Screen A	£230	£285	£340	£395	£450	£500	£555	£610	£665	£720

All screens, doors and returns are priced using clear glass. Refer to step 2 for alternative glass options.

All screens and returns are supplied with profile 1 to the floor and wall(s) in a chrome finish. Refer to step 4 for alternative profiles and finishes.

All doors are supplied with the required seals.

2. Choose your glass type

Refer to the pull-out back cover to view the price percentage uplift of alternative glass types.

3. Choose left-hand or right-hand configuration

Technical drawing shows left-hand configuration.

5. Choose your hinges

Finishes											
	СН	PN	BN	MBL	BR	SB	ABR	BBRZ	ABRZ	PCO	ABCO
	Glass	to wall	(cost p	er pair)						
HINGE 1 GTW	£315	£305	£330	£360	£270	£445	£455	£625	£525	£430	£470
HINGE 2 GTW	£325	£400	£330	£325	£420	£480	£530	£640	£540	£325	£480
HINGE 3 GTW	£320		£390	£350							
HINGE 4 GTW	£285		£305	£295							
HINGE 5 GTW	£415		£425	£425	£425	£425					
					air) The	se hing J.	es can	only be	used w	hen the	door
HINGE 7	£345	£360	£345	£370	£355	£445	£445	£545	£525	£380	£380
HINGE 8	£360	£370	£360	£440	£340	£360	£455	£620	£455	£525	£415

7. Choose your support bar

CH	PN	BN	MBL	BR	SB	ABR	BBB7	ABRZ	PCO	ABCO
Suppo	rt bars	are re	quired (on any	-		nat hing			
£210	£235	£225	£235	£260	£265	£305	£370	£335	£255	£265
£220	£250	£245	£245	£270	£260	£310	£370	£345	£265	£265
£195	£250	£210	£240	£220	£260	£290	£345	£315	£255	£260
£185	£200	£180	£190	£205	£225	£230	£330	£260	£230	£225
£205	£230	£205	£205	£220	£245	£245	£355	£290	£255	£365
£145	£185	£150	£160	£185	£175	£205	£255	£190	£170	£185
							om the	ceiling,	a ceilir	ng
£140	£135	£135	£140							
	\$uppc is widden	\$\text{Support bars} is wider than \$\pmu 2210 \pmu 2235 \$\pmu 2200 \pmu 2250 \$\pmu 185 \pmu 2200 \$\pmu 2205 \pmu 2205 \pmu 2205 \pmu 2205 \pmu 2205 \$\pmu 230 \$\pmu 145 \pmu 185 \$\pmu 185 \$\pmu 200 \$\pmu 200 \pmu 200 \pm 20	Support bars are reis wider than 700mm £210 £235 £225 £220 £250 £245 £195 £250 £210 £185 £200 £180 £205 £230 £205 £145 £185 £150 Ceiling Clamps For sclamp can be used in	Support bars are required is wider than 700mm £210 £235 £225 £235 £220 £250 £245 £245 £195 £250 £210 £240 £185 £200 £180 £190 £205 £230 £205 £205 £145 £185 £150 £160 Ceiling Clamps For screens clamp can be used instead of the color	Support bars are required on any is wider than 700mm £210 £235 £225 £235 £260 £220 £250 £245 £245 £270 £195 £250 £210 £240 £220 £185 £200 £180 £190 £205 £205 £230 £205 £220 £220 £145 £185 £150 £160 £185 Ceiling Clamps For screens that fin clamp can be used instead of a sup	Support bars are required on any fixed so is wider than 700mm £210 £235 £225 £235 £260 £265 £220 £250 £245 £245 £270 £260 £195 £250 £240 £220 £260 £185 £250 £210 £240 £220 £260 £185 £200 £180 £190 £205 £225 £205 £230 £205 £220 £245 £145 £185 £150 £160 £185 £175 Ceiling Clamps For screens that finish 35-4 clamp can be used instead of a support bar	Support bars are required on any fixed screen to is wider than 700mm £210 £235 £225 £235 £260 £265 £305 £220 £250 £245 £270 £260 £310 £195 £250 £240 £240 £220 £260 £290 £185 £200 £180 £190 £205 £225 £230 £205 £230 £205 £220 £245 £245 £145 £185 £150 £160 £185 £175 £205 Ceiling Clamps For screens that finish 35-45mm frolamp can be used instead of a support bar.	Support bars are required on any fixed screen that hing is wider than 700mm £210 £235 £225 £235 £260 £265 £305 £370 £220 £250 £245 £270 £260 £310 £370 £195 £250 £210 £240 £220 £260 £290 £345 £185 £200 £180 £190 £205 £225 £230 £330 £205 £230 £205 £220 £245 £245 £355 £145 £185 £150 £160 £185 £175 £205 £255 Ceiling Clamps For screens that finish 35-45mm from the clamp can be used instead of a support bar.	Support bars are required on any fixed screen that hinges a d is wider than 700mm £210 £235 £225 £235 £260 £265 £305 £370 £335 £220 £250 £245 £270 £260 £310 £370 £345 £195 £250 £210 £240 £220 £260 £290 £345 £315 £185 £200 £180 £190 £205 £225 £230 £330 £260 £205 £230 £205 £220 £245 £245 £355 £290 £145 £185 £150 £160 £185 £175 £205 £255 £190 Ceiling Clamps For screens that finish 35-45mm from the ceiling, clamp can be used instead of a support bar.	Support bars are required on any fixed screen that hinges a door AN is wider than 700mm £210 £235 £225 £235 £260 £265 £305 £370 £335 £255 £220 £250 £245 £270 £260 £310 £370 £345 £265 £195 £250 £210 £240 £220 £260 £290 £345 £315 £255 £185 £200 £180 £190 £205 £225 £230 £330 £260 £230 £205 £230 £205 £220 £245 £245 £355 £290 £255 £145 £185 £150 £160 £185 £175 £205 £255 £190 £170 Ceiling Clamps For screens that finish 35-45mm from the ceiling, a ceilin clamp can be used instead of a support bar.

For underframe, framed and crittal options, see page 80

4. Choose your profile

Finishes	CH	PN	BN	MBL	BR	SB	ABR	BBRZ	ABRZ	PCO	ABCO
			shower ishes ar								uplift.
PROFILE 1	inc	£265	£135	£150	£210	£145	£300	£400	£390	£460	£335
PROFILE 2	£120		£120								
PROFILE 3	£250		£305	£310							
			(cost poptions				an be re	eplaced	with a	pair of	
CLAMP 1	£200	£255	£240	£235	£245	£250	£270	£295	£380	£325	£335
CLAMP 2	£250	£260	£250	£305	£530	£250	£450	£305	£275	£265	£265
CLAMP 5	£355	£395	£370	£400	£380	£435	£490	£570	£500	£360	£455
CLAMP 6	£435	£435	£435	£350	£395	£520	£590	£595	£520	£360	£360

6. Choose your knob, handle or pull

CH Knobs	PN	BN								
Knobs		DIV	MBL	BR	SB	ABR	BBRZ	ABRZ	PCO	ABCC
	5									
£50	£55	£50	£50	£50	£55	£60	£85	£55	£70	£70
£55	£60	£60	£60	£55	£55	£70	£90	£65	£75	£85
£40	£40	£40	£50	£35	£50	£50	£70	£60	£55	£50
£65	£95	£95	£80	£85	£85	£100	£100	£85	£90	£75
£135	£160	£160	£160	£155	£130	£150	£160	£160	£135	£135
Handl	es	-								
£220	£210	£220	£240	£190	£210	£210	£240	£240	£240	£325
£125	£125	£125	£140	£120	£145	£185	£175	£185	£185	£185
£70	£80	£70	£70	£70	£70	£110	£90	£110	£110	£110
£105	£155	£140	£155	£140	£200	£200	£155	£200	£200	£200
£75	£95	£75	£85	£100	£95	£105	£105	£70	£130	£130
£255	£255	£255	£275	£235	£370	£370	£370	£370	£370	£370
£120	£175	£150	£160	£145	£175	£175	£240	£230	£240	£165
£115	£125	£115	£120	£110	£115	£120	£115	£110	£115	£110
CNC p	oull (pol	lished h	ole only	')						
£85										
£85										
Finge	r-pull									
£125		£115	£130							
	£55 £40 £65 £135 Handl £220 £125 £70 £105 £155 £150 CNC F £85 Finge	£55 £60 £40 £40 £65 £95 £135 £160 Handles £220 £210 £125 £125 £70 £80 £105 £155 £75 £95 £255 £255 £110 £175 £115 £125 CNC pull (po	£55 £60 £60 £40 £40 £40 £65 £95 £95 £135 £160 £160 Handles £220 £210 £220 £125 £125 £125 £70 £80 £70 £105 £155 £140 £75 £95 £75 £255 £255 £255 £120 £175 £150 £115 £125 £115 CNC pull (polished heads) £85 £85 Finger-pull	£55 £60 £60 £60 £40 £40 £40 £50 £65 £95 £95 £80 £135 £160 £160 £160 Handles £220 £210 £220 £240 £70 £80 £70 £70 £105 £155 £140 £155 £75 £95 £75 £85 £255 £255 £255 £275 £120 £175 £150 £160 £115 £125 £115 £120 CNC pull (polished hole only £85 £85 £85 £85 Finger-pull	£55 £60 £60 £60 £55 £40 £40 £50 £35 £65 £95 £95 £80 £85 £135 £160 £160 £160 £155 Handles £220 £210 £220 £240 £190 £125 £125 £140 £120 £10 £70 £80 £70 £70 £70 £105 £155 £140 £155 £140 £75 £95 £75 £85 £100 £255 £255 £275 £235 £120 £175 £150 £160 £145 £115 £125 £115 £120 £110 CNC pull (polished hole only) £85 £85 £85 £85 £85 £75 £85 £85 £85 £85 £100 £110 £110	£55 £60 £60 £60 £55 £55 £40 £40 £50 £35 £50 £65 £95 £95 £80 £85 £85 £135 £160 £160 £160 £155 £130 Handles £220 £210 £220 £240 £190 £210 £125 £125 £140 £120 £145 £70 £80 £70 £70 £70 £70 £105 £155 £140 £150 £140 £200 £75 £95 £75 £85 £100 £95 £255 £255 £275 £235 £370 £120 £175 £150 £160 £145 £175 £115 £120 £110 £115 £115 £120 £110 £115 £85 £85 £100 £110 £115 £150 £100 £110 £115	£55 £60 £60 £60 £55 £55 £70 £40 £40 £50 £35 £50 £50 £65 £95 £95 £80 £85 £85 £100 £135 £160 £160 £160 £155 £130 £150 £135 £160 £160 £160 £155 £130 £150 £135 £160 £160 £160 £155 £130 £150 £220 £210 £240 £190 £210 £210 £125 £125 £140 £120 £145 £185 £70 £80 £70 £70 £70 £110 £110 £105 £155 £140 £155 £140 £200 £200 £200 £75 £95 £75 £85 £100 £95 £105 £120 £175 £150 £160 £145 £175 £175 £115 <t< td=""><td>£55 £60 £60 £60 £55 £55 £70 £90 £40 £40 £50 £35 £50 £50 £70 £65 £95 £95 £80 £85 £85 £100 £100 £135 £160 £160 £160 £155 £130 £150 £160 Handles ### Panales ### Panales</td></t<> <td>£55 £60 £60 £60 £55 £55 £70 £90 £65 £40 £40 £50 £35 £50 £50 £70 £60 £65 £95 £95 £80 £85 £85 £100 £100 £160 £135 £160 £160 £160 £155 £130 £150 £160 £160 Handles £220 £210 £240 £190 £210 £210 £240 £240 £125 £125 £140 £120 £145 £185 £175 £185 £70 £80 £70 £70 £70 £110 £90 £110 £105 £140 £155 £140 £200 £200 £155 £200 £75 £95 £75 £85 £100 £95 £105 £105 £70 £255 £255 £275 £235 £370 £370 £370 £370<</td> <td>£55 £60 £60 £60 £55 £55 £70 £90 £65 £75 £40 £40 £50 £35 £50 £50 £70 £60 £55 £65 £95 £95 £80 £85 £85 £100 £100 £85 £90 £135 £160 £160 £160 £155 £130 £150 £160 £160 £135 Handles £220 £210 £220 £240 £190 £210 £240 £240 £240 £125 £125 £140 £120 £145 £185 £175 £185 £185 £70 £80 £70 £70 £70 £110 £90 £110 £110 £105 £155 £140 £155 £140 £200 £200 £155 £200 £200 £75 £95 £75 £85 £100 £95 £105 £105 £370<</td>	£55 £60 £60 £60 £55 £55 £70 £90 £40 £40 £50 £35 £50 £50 £70 £65 £95 £95 £80 £85 £85 £100 £100 £135 £160 £160 £160 £155 £130 £150 £160 Handles ### Panales ### Panales	£55 £60 £60 £60 £55 £55 £70 £90 £65 £40 £40 £50 £35 £50 £50 £70 £60 £65 £95 £95 £80 £85 £85 £100 £100 £160 £135 £160 £160 £160 £155 £130 £150 £160 £160 Handles £220 £210 £240 £190 £210 £210 £240 £240 £125 £125 £140 £120 £145 £185 £175 £185 £70 £80 £70 £70 £70 £110 £90 £110 £105 £140 £155 £140 £200 £200 £155 £200 £75 £95 £75 £85 £100 £95 £105 £105 £70 £255 £255 £275 £235 £370 £370 £370 £370<	£55 £60 £60 £60 £55 £55 £70 £90 £65 £75 £40 £40 £50 £35 £50 £50 £70 £60 £55 £65 £95 £95 £80 £85 £85 £100 £100 £85 £90 £135 £160 £160 £160 £155 £130 £150 £160 £160 £135 Handles £220 £210 £220 £240 £190 £210 £240 £240 £240 £125 £125 £140 £120 £145 £185 £175 £185 £185 £70 £80 £70 £70 £70 £110 £90 £110 £110 £105 £155 £140 £155 £140 £200 £200 £155 £200 £200 £75 £95 £75 £85 £100 £95 £105 £105 £370<

Extra:

AFFINITY



Example configuration

Glass type: Bronze Tint Hardware finish: Polished Copper (PCO) Profile: Profile 1 Hinges: Hinge 1 GTG Knob/handle/pull: Knob 1 Wall clamps: NA Corner clamps:NA Support bar: Support 1

Glass height: 2200mm Screen A width: 750mm Door A width: 700mm

Specified RRP inc VAT: £3,680.00

Technical information

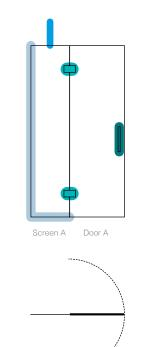
The following costs and information are based on a height of 2200mm. Anything in excess of this will require a price on application.

All screens and returns are supplied with profile 1 to the floor and wall(s) in a chrome finish.

A support bar is required to any screen or return that exceeds 700mm in width and/or hinges a door (a ceiling clamp can be used if the glass finishes 35-45mm from the ceiling).

All doors are supplied with the required seals.

All prices are RRP (inc VAT) and exclude delivery.



Hinges Knob/Handle/Pull Support Bar Corner Clamps Profiles/Clamps Drawings illustrate a Left-Hand opening.

1. Choose the size of each panel

Width per panel (up to)	100mm	200mm	300mm	400mm	500mm	600mm	700mm	800mm	900mm	1000mm
Screen A	£325	£380	£435	£490	£545	£595	£650	£705	£760	£815
Door A	£365	£430	£490	£555	£620	£680	£745	POA	POA	POA

All screens, doors and returns are priced using clear glass. Refer to step 2 for alternative glass options.

All screens and returns are supplied with profile 1 to the floor and wall(s) in a chrome finish. Refer to step 4 for alternative profiles and finishes.

All doors are supplied with the required seals.

2. Choose your glass type

Refer to the pull-out back cover to view the price percentage uplift of alternative glass types.

3. Choose left-hand or right-hand configuration

Technical drawing shows left-hand configuration.

5. Choose your hinges

Finishes											
	CH	PN	BN	MBL	BR	SB	ABR	BBRZ	ABRZ	PCO	ABCO
	Glass	to glas	s (cost	per pa	ir)						
HINGE 1 GTG	£325	£365	£330	£485	£360	£625	£695	£840	£705	£575	£630
HINGE 2 GTG	£470	£540	£470	£500	£515	£745	£935	£865	£665	£500	£590
HINGE 3 GTG	£430		£580	£525							
HINGE 4 GTG	£445		£470	£455							
HINGE 5 GTG	£420		£405	£400	£445	£445					
			ng (cos to the f			se hing J.	es can	only be	used w	hen the	door
HINGE 7	£345	£360	£345	£370	£355	£445	£445	£545	£525	£380	£380
HINGE 8	£360	£370	£360	£440	£340	£360	£455	£620	£455	£525	£415

7. Choose your support bar

	СН	PN	BN	MBL	BR	SB	ABR	BBRZ	ABRZ	PCO	ABCO
		ort bars er than			on any	fixed s	creen t	hat hing	ges a d	oor AN	D/OR
SUPPORT 1	£210	£235	£225	£235	£260	£265	£305	£370	£335	£255	£265
SUPPORT 2	£220	£250	£245	£245	£270	£260	£310	£370	£345	£265	£265
SUPPORT 3	£195	£250	£210	£240	£220	£260	£290	£345	£315	£255	£260
SUPPORT 4	£185	£200	£180	£190	£205	£225	£230	£330	£260	£230	£225
SUPPORT 5	£205	£230	£205	£205	£220	£245	£245	£355	£290	£255	£365
SUPPORT 6	£145	£185	£150	£160	£185	£175	£205	£255	£190	£170	£185
				screens nstead				om the	ceiling,	a ceilir	ng
SUPPORT 9	£140	£135	£135	£140							

For underframe, framed and crittal options, see page 80

4. Choose your profile

Finishes											
	СН	PN	BN	MBL	BR	SB	ABR	BBRZ	ABRZ	PCO	ABCO
				s are pr							uplift.
PROFILE 1	inc	£265	£135	£150	£210	£145	£300	£400	£390	£460	£335
PROFILE 2	£120		£120								
PROFILE 3	£250		£305	£310							
				er pair) and pri			an be re	eplaced	with a	pair of	
CLAMP 1	£200	£255	£240	£235	£245	£250	£270	£295	£380	£325	£335
CLAMP 2	£250	£260	£250	£305	£530	£250	£450	£305	£275	£265	£265
CLAMP 5	£355	£395	£370	£400	£380	£435	£490	£570	£500	£360	£455
CLAMP 6	£435	£435	£435	£350	£395	£520	£590	£595	£520	£360	£360

	•					•					
Finishes	CH	PN	BN	MBL	BR	SB	ABR	BBRZ	ABRZ	PCO	ABCO
	Knob										
KNOB 1	£50	£55	£50	£50	£50	£55	£60	£85	£55	£70	£70
KNOB 2	£55	£60	£60	£60	£55	£55	£70	£90	£65	£75	£85
KNOB 3	£40	£40	£40	£50	£35	£50	£50	£70	£60	£55	£50
KNOB 4	£65	£95	£95	£80	£85	£85	£100	£100	£85	£90	£75
KNOB 5	£135	£160	£160	£160	£155	£130	£150	£160	£160	£135	£135
	Handl	es	*	*							
HANDLE 1	£220	£210	£220	£240	£190	£210	£210	£240	£240	£240	£325
HANDLE 2	£125	£125	£125	£140	£120	£145	£185	£175	£185	£185	£185
HANDLE 3	£70	£80	£70	£70	£70	£70	£110	£90	£110	£110	£110
HANDLE 4	£105	£155	£140	£155	£140	£200	£200	£155	£200	£200	£200
HANDLE 5	£75	£95	£75	£85	£100	£95	£105	£105	£70	£130	£130
HANDLE 6	£255	£255	£255	£275	£235	£370	£370	£370	£370	£370	£370
HANDLE 7	£120	£175	£150	£160	£145	£175	£175	£240	£230	£240	£165
HANDLE 8	£115	£125	£115	£120	£110	£115	£120	£115	£110	£115	£110
	CNC	oull (po	lished h	ole only	/)	,	-				
PULL 1 Round	£85										
PULL 1 Oval	£85										
	Finge	r-pull									
PULL 2	£125		£115	£130							
PULL 3	£125		£115	£95							

ULYSSES



Example configuration

Glass type: Low Iron Hardware finish: Matt Black (MBL) Profile: Profile 1 Hinges: Hinge 3 GTW Knob/handle/pull: Knob 5 Wall clamps: NA Corner clamps: NA Support bar: Support 5

Glass height: 2200mm Door A width: 700 mm Return A width: 1000mm

Specified RRP inc VAT: £2,549.75

Technical information

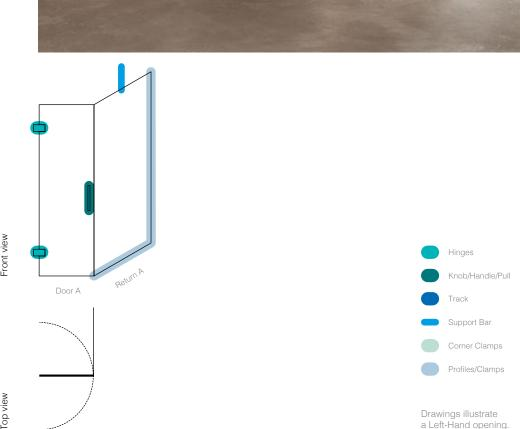
The following costs and information are based on a height of 2200mm. Anything in excess of this will require a price on application.

All screens and returns are supplied with profile 1 to the floor and wall(s) in a chrome finish.

A support bar is required to any screen or return that exceeds 700mm in width and/or hinges a door (a ceiling clamp can be used if the glass finishes 35-45mm from the ceiling).

All doors are supplied with the required seals.

All prices are RRP (inc VAT) and exclude delivery.



1. Choose the size of each panel

Width per panel (up to)	100mm	200mm	300mm	400mm	500mm	600mm	700mm	800mm	900mm	1000mm
Door A	£365	£430	£490	£555	£620	£680	£745	POA	POA	POA
Return A	£230	£285	£340	£395	£450	£500	£555	£610	£665	£720

All screens, doors and returns are priced using clear glass. Refer to step 2 for alternative glass options.

All screens and returns are supplied with profile 1 to the floor and wall(s) in a chrome finish. Refer to step 4 for alternative profiles and finishes.

All doors are supplied with the required seals.

2. Choose your glass type

Refer to the pull-out back cover to view the price percentage uplift of alternative glass types.

3. Choose left-hand or right-hand configuration

Technical drawing shows left-hand configuration.

5. Choose your hinges

	,		U								
Finishes											
	CH	PN	BN	MBL	BR	SB	ABR	BBRZ	ABRZ	PCO	ABCO
	Glass	to wall	(cost p	er pair)						
HINGE 1 GTW	£315	£305	£330	£360	£270	£445	£455	£625	£525	£430	£470
HINGE 2 GTW	£325	£400	£330	£325	£420	£480	£530	£640	£540	£325	£480
HINGE 3 GTW	£320		£390	£350							
HINGE 4 GTW	£285		£305	£295							
HINGE 5 GTW	£415		£425	£425	£425	£425					
				t per pa			es can	only be	used w	hen the	door
HINGE 7	£345	£360	£345	£370	£355	£445	£445	£545	£525	£380	£380
HINGE 8	£360	£370	£360	£440	£340	£360	£455	£620	£455	£525	£415

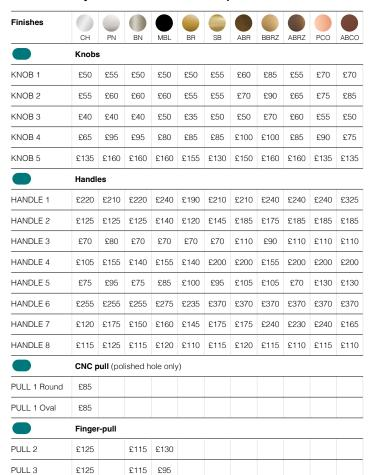
7. Choose your support bar

	СН	PN	BN	MBL	BR	SB	ABR	BBRZ	ABRZ	PCO	ABCO
			are red 700mm		on any	fixed s	creen tl	nat hing	ges a d	oor AN	D/OR
SUPPORT 1	£210	£235	£225	£235	£260	£265	£305	£370	£335	£255	£265
SUPPORT 2	£220	£250	£245	£245	£270	£260	£310	£370	£345	£265	£265
SUPPORT 3	£195	£250	£210	£240	£220	£260	£290	£345	£315	£255	£260
SUPPORT 4	£185	£200	£180	£190	£205	£225	£230	£330	£260	£230	£225
SUPPORT 5	£205	£230	£205	£205	£220	£245	£245	£355	£290	£255	£365
SUPPORT 6	£145	£185	£150	£160	£185	£175	£205	£255	£190	£170	£185
Ceiling Clamps For screens that finish 35-45mm from the ceiling, a ceiling clamp can be used instead of a support bar.											
SUPPORT 9	£140	£135	£135	£140							

For underframe, framed and crittal options, see page 80

4. Choose your profile

Finishes													
	CH	PN	BN	MBL	BR	SB	ABR	BBRZ	ABRZ	PCO	ABCO		
				s are pr nd/or sty							uplift.		
PROFILE 1	inc	£265	£135	£150	£210	£145	£300	£400	£390	£460	£335		
PROFILE 2	£120		£120										
PROFILE 3	£250		£305	£310									
Wall clamps (cost per pair) Wall profiles can be replaced with a pair of clamps. See options and price uplift below													
CLAMP 1	£200	£255	£240	£235	£245	£250	£270	£295	£380	£325	£335		
CLAMP 2	£250	£260	£250	£305	£530	£250	£450	£305	£275	£265	£265		
CLAMP 5	£355	£395	£370	£400	£380	£435	£490	£570	£500	£360	£455		
CLAMP 6	£435	£435	£435	£350	£395	£520	£590	£595	£520	£360	£360		



NERO



Example configuration

Glass type: Low Iron Satin Hardware finish: Chrome (CH) Profile: Profile 1 Hinges: Hinge 2 GTG Knob/handle/pull: Handle 5 Wall clamps: Clamp 5 Corner clamps: NA Support bar: Support 1

Glass height: 2200mm Screen A width: 500mm Door A width: 700mm Screen B width: 500mm

Specified RRP inc VAT: £3,459.00

Technical information

The following costs and information are based on a height of 2200mm. Anything in excess of this will require a price on application.

All screens and returns are supplied with profile 1 to the floor and wall(s) in a chrome finish.

A support bar is required to any screen or return that exceeds 700mm in width and/or hinges a door (a ceiling clamp can be used if the glass finishes 35-45mm from the ceiling).

All doors are supplied with the required seals.

All prices are RRP (inc VAT) and exclude delivery.



Hinges Knob/Handle/Pull Support Bar Corner Clamps Profiles/Clamps Drawings illustrate a Left-Hand opening.

1. Choose the size of each panel

Width per panel (up to)	100mm	200mm	300mm	400mm	500mm	600mm	700mm	800mm	900mm	1000mm
Screen A	£325	£380	£435	£490	£545	£595	£650	£705	£760	£815
Door A	£365	£430	£490	£555	£620	£680	£745	POA	POA	POA
Screen B	£230	£285	£340	£395	£450	£500	£555	£610	£665	£720

All screens, doors and returns are priced using clear glass. Refer to step 2 for alternative glass options.

All screens and returns are supplied with profile 1 to the floor and wall(s) in a chrome finish. Refer to step 4 for alternative profiles and finishes.

All doors are supplied with the required seals.

2. Choose your glass type

Refer to the pull-out back cover to view the price percentage uplift of alternative glass types.

3. Choose left-hand or right-hand configuration

Technical drawing shows left-hand configuration.

5. Choose your hinges

Finishes												
	CH	PN	BN	MBL	BR	SB	ABR	BBRZ	ABRZ	PCO	ABCO	
	Glass	to glas	s (cost	per pa	ir)							
HINGE 1 GTG	£325	£365	£330	£485	£360	£625	£695	£840	£705	£575	£630	
HINGE 2 GTG	£470	£540	£470	£500	£515	£745	£935	£865	£665	£500	£590	
HINGE 3 GTG	£430		£580	£525								
HINGE 4 GTG	£445		£470	£455								
HINGE 5 GTG	£420		£405	£400	£445	£445						
Floor to ceiling (cost per pair) These hinges can only be used when the door is being fixed to the floor and ceiling.												
HINGE 7	£345	£360	£345	£370	£355	£445	£445	£545	£525	£380	£380	
HINGE 8	£360	£370	£360	£440	£340	£360	£455	£620	£455	£525	£415	

7. Choose your support bar

Finishes											
	СН	PN	BN	MBL	BR	SB	ABR	BBRZ	ABRZ	PCO	ABCO
			are red 700mn	quired (on any	fixed s	creen t	hat hin	ges a d	oor AN	D/OR
SUPPORT 1	£210	£235	£225	£235	£260	£265	£305	£370	£335	£255	£265
SUPPORT 2	£220	£250	£245	£245	£270	£260	£310	£370	£345	£265	£265
SUPPORT 3	£195	£250	£210	£240	£220	£260	£290	£345	£315	£255	£260
SUPPORT 4	£185	£200	£180	£190	£205	£225	£230	£330	£260	£230	£225
SUPPORT 5	£205	£230	£205	£205	£220	£245	£245	£355	£290	£255	£365
SUPPORT 6	£145	£185	£150	£160	£185	£175	£205	£255	£190	£170	£185
Ceiling Clamps For screens that finish 35-45mm from the ceiling, a ceiling clamp can be used instead of a support bar.											
SUPPORT 9	£140	£135	£135	£140							

For underframe, framed and crittal options, see page 80

4. Choose your profile

CLAMP 6

Finishes											
	CH	PN	BN	MBL	BR	SB	ABR	BBRZ	ABRZ	PCO	ABCO
			shower ishes ar								uplift.
PROFILE 1	inc	£530	£270	£300	£420	£290	£600	£800	£780	£920	£670
PROFILE 2	£240		£240								
PROFILE 3	£500		£610	£620							
			(cost poptions				an be re	eplaced	with a	pair of	
CLAMP 1	£200	£255	£240	£235	£245	£250	£270	£295	£380	£325	£335
CLAMP 2	£250	£260	£250	£305	£530	£250	£450	£305	£275	£265	£265
CLAMP 5	£355	£395	£370	£400	£380	£435	£490	£570	£500	£360	£455

£435 £435 £435 £350 £395 £520 £590 £595 £520 £360 £360

	•					•					
Finishes	CH	PN	BN	MBL	BR	SB	ABR	BBRZ	ABRZ	PCO	ABCO
	Knob		511		D.1.	0.5	7.511	DBITE	7.01.2		7.000
KNOB 1	£50	£55	£50	£50	£50	£55	£60	£85	£55	£70	£70
KNOB 2	£55	£60	£60	£60	£55	£55	£70	£90	£65	£75	£85
KNOB 3	£40	£40	£40	£50	£35	£50	£50	£70	£60	£55	£50
KNOB 4	£65	£95	£95	£80	£85	£85	£100	£100	£85	£90	£75
KNOB 5	£135	£160	£160	£160	£155	£130	£150	£160	£160	£135	£135
	Handl	es									
HANDLE 1	£220	£210	£220	£240	£190	£210	£210	£240	£240	£240	£325
HANDLE 2	£125	£125	£125	£140	£120	£145	£185	£175	£185	£185	£185
HANDLE 3	£70	£80	£70	£70	£70	£70	£110	£90	£110	£110	£110
HANDLE 4	£105	£155	£140	£155	£140	£200	£200	£155	£200	£200	£200
HANDLE 5	£75	£95	£75	£85	£100	£95	£105	£105	£70	£130	£130
HANDLE 6	£255	£255	£255	£275	£235	£370	£370	£370	£370	£370	£370
HANDLE 7	£120	£175	£150	£160	£145	£175	£175	£240	£230	£240	£165
HANDLE 8	£115	£125	£115	£120	£110	£115	£120	£115	£110	£115	£110
	CNC	oull (po	lished h	ole only	/)						
PULL 1 Round	£85										
PULL 1 Oval	£85										
	Finge	r-pull									
PULL 2	£125		£115	£130							
PULL 3	£125		£115	£95							

DYNASTY



Example configuration

Glass type: Grey Tint Hardware finish: Satin Brass (SB) Profile: Profile 1 Hinges: Hinge 7 Knob/handle/pull: Knob 4 Wall clamps: NA Corner clamps: Clamp 7 Support bar: NA

Glass height: 2450mm Door A width: 700mm Screen A width: 1000mm Return A width: 700mm

Specified RRP inc VAT: POA

Technical information

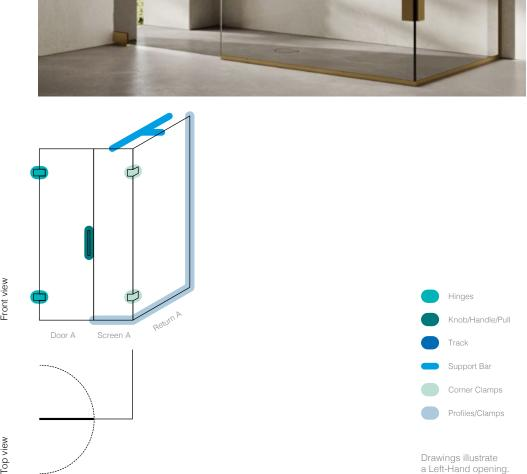
The following costs and information are based on a height of 2200mm. Anything in excess of this will require a price on application.

All screens and returns are supplied with profile 1 to the floor and wall(s) in a chrome finish.

A support bar is required to any screen or return that exceeds 700mm in width and/or hinges a door (a ceiling clamp can be used if the glass finishes 35-45mm from the ceiling).

All doors are supplied with the required seals.

All prices are RRP (inc VAT) and exclude delivery.



1. Choose the size of each panel

Vidth per panel up to)	100mm	200mm	300mm	400mm	500mm	600mm	700mm	800mm	900mm	1000mm
Door A	£365	£430	£490	£555	£620	£680	£745	POA	POA	POA
Screen A	£325	£380	£435	£490	£545	£595	£650	£705	£760	£815
Return A	£325	£380	£435	£490	£545	£595	£650	£705	£760	£815

All screens, doors and returns are priced using clear glass. Refer to step 2 for alternative glass options.

All screens and returns are supplied with profile 1 to the floor and wall(s) in a chrome finish. Refer to step 4 for alternative profiles and finishes.

All doors are supplied with the required seals.

2. Choose your glass type

Refer to the pull-out back cover to view the price percentage uplift of alternative glass types.

4. Choose your profile

Finishes											
	СН	PN	BN	MBL	BR	SB	ABR	BBRZ	ABRZ	PCO	ABCO
						th all ne detaile					ıplift.
PROFILE 1	inc	£530	£270	£300	£420	£290	£600	£800	£780	£920	£670
PROFILE 2	£240		£240								
PROFILE 3	£250		£305	£310							
				er pair) and prid		ofiles ca below	an be re	eplaced	I with a	pair of	
CLAMP 1	£200	£255	£240	£235	£245	£250	£270	£295	£380	£325	£335
CLAMP 2	£250	£260	£250	£305	£530	£250	£450	£305	£275	£265	£265
CLAMP 5	£355	£395	£370	£400	£380	£435	£490	£570	£500	£360	£455

6. Choose your knob, handle or pull

Finishes	СН	PN	BN	MBL	BR	SB	ABR	BBRZ	ABRZ	PCO	ABCO
	Knobs	5									1
KNOB 1	£50	£55	£50	£50	£50	£55	£60	£85	£55	£70	£70
KNOB 2	£55	£60	£60	£60	£55	£55	£70	£90	£65	£75	£85
KNOB 3	£40	£40	£40	£50	£35	£50	£50	£70	£60	£55	£50
KNOB 4	£65	£95	£95	£80	£85	£85	£100	£100	£85	£90	£75
KNOB 5	£135	£160	£160	£160	£155	£130	£150	£160	£160	£135	£135
	Handl	es									
HANDLE 1	£220	£210	£220	£240	£190	£210	£210	£240	£240	£240	£325
HANDLE 2	£125	£125	£125	£140	£120	£145	£185	£175	£185	£185	£185
HANDLE 3	£70	£80	£70	£70	£70	£70	£110	£90	£110	£110	£110
HANDLE 4	£105	£155	£140	£155	£140	£200	£200	£155	£200	£200	£200
HANDLE 5	£75	£95	£75	£85	£100	£95	£105	£105	£70	£130	£130
HANDLE 6	£255	£255	£255	£275	£235	£370	£370	£370	£370	£370	£370
HANDLE 7	£120	£175	£150	£160	£145	£175	£175	£240	£230	£240	£165
HANDLE 8	£115	£125	£115	£120	£110	£115	£120	£115	£110	£115	£110
	CNC p	oull (po	lished h	ole only	/)						
PULL 1 Round	£85										
PULL 1 Oval	£85										
	Finge	r-pull									
PULL 2	£125		£115	£130							
PULL 3	£125		£115	£95							

3. Choose left-hand or right-hand configuration

Technical drawing shows left-hand configuration.

5. Choose your hinges

Finishes	0		O		0	0	O ARR	0	O ADDZ	D00	1000
	Glass	to wall	(cost p	MBL per pair	BR)	SB	ABR	BBRZ	ABRZ	PCO	ABCO
HINGE 1 GTW	£315	£305	£330	£360	£270	£445	£455	£625	£525	£430	£470
HINGE 2 GTW	£325	£400	£330	£325	£420	£480	£530	£640	£540	£325	£480
HINGE 3 GTW	£320		£390	£350							
HINGE 4 GTW	£285		£305	£295							
HINGE 5 GTW	£415		£425	£425	£425	£425					
			ng (cos to the f				es can	only be	used w	hen the	door
HINGE 7	£345	£360	£345	£370	£355	£445	£445	£545	£525	£380	£380

£360 £370 £360 £440 £340 £360 £455 £620 £455 £525 £415

7. Choose your corner clamps

Finishes	CH	PN	BN	MBL	BR	SB	ABR	BBB7	ABRZ	PCO	ABCO
		r clamp				36	ABIT	DBITZ	ABITE	100	ABCO
CLAMP 3	£145	£155	£145	£155	£170	£165	£195	£235	£205	£180	£120
CLAMP 4	£150	£160	£150	£205	£145	£175	£350	£205	£180	£160	£160
CLAMP 7	£315	£345	£325	£355	£430	£240	£350	£405	£480	£360	£430
CLAMP 8	£370	£370	£340	£340	£325	£340	£375	£360	£340	£340	£340

8. Choose your support bar

Finishes											
	CH	PN	BN	MBL	BR	SB	ABR	BBRZ	ABRZ	PCO	ABCO
		ort bars er than		quired (on any	fixed s	creen t	nat hing	ges a d	oor AN	D/OR
SUPPORT 1	£210	£235	£225	£235	£260	£265	£305	£370	£335	£255	£265
SUPPORT 2	£220	£250	£245	£245	£270	£260	£310	£370	£345	£265	£265
SUPPORT 3	£195	£250	£210	£240	£220	£260	£290	£345	£315	£255	£260
SUPPORT 4	£185	£200	£180	£190	£205	£225	£230	£330	£260	£230	£225
SUPPORT 5	£205	£230	£205	£205	£220	£245	£245	£355	£290	£255	£365
SUPPORT 6	£145	£185	£150	£160	£185	£175	£205	£255	£190	£170	£185
SUPPORT 7	£450	£520	£480	£505	£540	£575	£665	£800	£735	£550	£560
SUPPORT 8	£420	£495	£430	£430	£455	£500	£540	£715	£580	£500	£505
				screens nstead (om the	ceiling,	a ceilir	ng
SUPPORT 9	£140	£135	£135	£140							

CALLISTO



Example configuration

Glass type: Clear Hardware finish: Brushed Nickel (BN) Profile: Profile 3 Hinges: Hinge 5 GTG Knob/handle/pull: Pull 1 Wall clamps: NA Corner clamps: NA Support bar: Support 7

Glass height: 2200mm Screen A width: 450mm Door A width: 700mm Return A width: 900mm

Specified RRP inc VAT: £3,575.00

Technical information

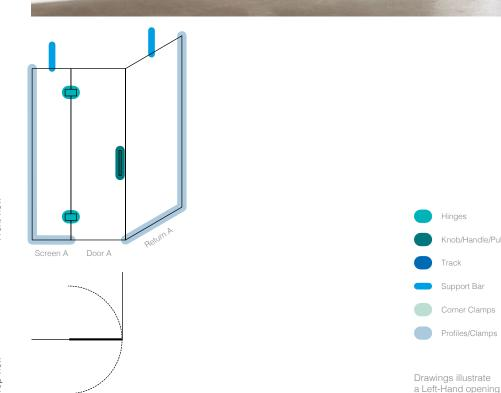
The following costs and information are based on a height of 2200mm. Anything in excess of this will require a price on application.

All screens and returns are supplied with profile 1 to the floor and wall(s) in a chrome finish.

A support bar is required to any screen or return that exceeds 700mm in width and/or hinges a door (a ceiling clamp can be used if the glass finishes 35-45mm from the ceiling).

All doors are supplied with the required seals.

All prices are RRP (inc VAT) and exclude delivery.



Hinges Knob/Handle/Pull Support Bar Corner Clamps Profiles/Clamps

1. Choose the size of each panel

Width per panel (up to)	100mm	200mm	300mm	400mm	500mm	600mm	700mm	800mm	900mm	1000mm
Screen A	£325	£380	£435	£490	£545	£595	£650	£705	£760	£815
Door A	£365	£430	£490	£555	£620	£680	£745	POA	POA	POA
Return A	£230	£285	£340	£395	£450	£500	£555	£610	£665	£720

All screens, doors and returns are priced using clear glass. Refer to step 2 for alternative glass options.

All screens and returns are supplied with profile 1 to the floor and wall(s) in a chrome finish. Refer to step 4 for alternative profiles and finishes.

All doors are supplied with the required seals.

2. Choose your glass type

Refer to the pull-out back cover to view the price percentage uplift of alternative glass types.

3. Choose left-hand or right-hand configuration

Technical drawing shows left-hand configuration.

5. Choose your hinges

Finishes											
	CH	PN	BN	MBL	BR	SB	ABR	BBRZ	ABRZ	PCO	ABCO
	Glass	to glas	s (cost	per pa	ir)						
HINGE 1 GTG	£325	£365	£330	£485	£360	£625	£695	£840	£705	£575	£630
HINGE 2 GTG	£470	£540	£470	£500	£515	£745	£935	£865	£665	£500	£590
HINGE 3 GTG	£430		£580	£525							
HINGE 4 GTG	£445		£470	£455							
HINGE 5 GTG	£420		£405	£400	£445	£445					
Floor to ceiling (cost per pair) These hinges can only be used when the door is being fixed to the floor and ceiling.											
HINGE 7	£345	£360	£345	£370	£355	£445	£445	£545	£525	£380	£380
HINGE 8	£360	£370	£360	£440	£340	£360	£455	£620	£455	£525	£415

7. Choose your support bar

Finishes											
	CH	PN	BN	MBL	BR	SB	ABR	BBRZ	ABRZ	PCO	ABCO
			are red 700mn		on any	fixed s	creen tl	hat hin	ges a d	oor AN	D/OR
SUPPORT 1	£210	£235	£225	£235	£260	£265	£305	£370	£335	£255	£265
SUPPORT 2	£220	£250	£245	£245	£270	£260	£310	£370	£345	£265	£265
SUPPORT 3	£195	£250	£210	£240	£220	£260	£290	£345	£315	£255	£260
SUPPORT 4	£185	£200	£180	£190	£205	£225	£230	£330	£260	£230	£225
SUPPORT 5	£205	£230	£205	£205	£220	£245	£245	£355	£290	£255	£365
SUPPORT 6	£145	£185	£150	£160	£185	£175	£205	£255	£190	£170	£185
SUPPORT 7	£450	£520	£480	£505	£540	£575	£665	£800	£735	£550	£560
SUPPORT 8	£420	£495	£430	£430	£455	£500	£540	£715	£580	£500	£505
			ps For sused in					om the	ceiling,	a ceilir	ng
SUPPORT 9	£140	£135	£135	£140							

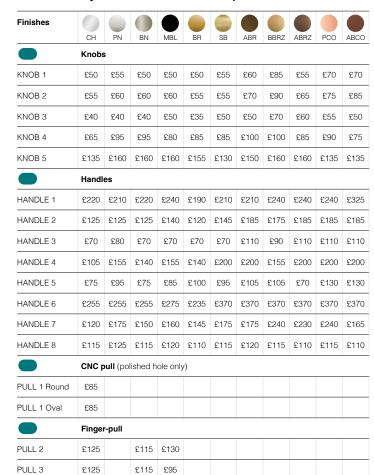
For underframe, framed and crittal options, see page 80

4. Choose your profile

CLAMP 6

Finishes											
	СН	PN	BN	MBL	BR	SB	ABR	BBRZ	ABRZ	PCO	ABC
									s in chr side any		uplift.
PROFILE 1	inc	£530	£270	£300	£420	£290	£600	£800	£780	£920	£67
PROFILE 2	£240		£240								
PROFILE 3	£500		£610	£620							
		•	(cost poptions	. ,			an be re	eplaced	I with a	pair of	
CLAMP 1	£200	£255	£240	£235	£245	£250	£270	£295	£380	£325	£33
CLAMP 2	£250	£260	£250	£305	£530	£250	£450	£305	£275	£265	£26
CLAMP 5	£355	£395	£370	£400	£380	£435	£490	£570	£500	£360	£45

£435 £435 £435 £350 £395 £520 £590 £595 £520 £360 £360



NIRVANA



Example configuration

Glass type: Medium Fluted Hardware finish: Antique Brass (ABR) Profile: Profile 1 Hinges: Hinge 1 GTR Knob/handle/pull: Handle 5 Wall clamps: NA Corner clamps: NA Support bar: Support 8

Glass height: 2200mm Return A width: 900mm Door A width: 700mm Screen A width: 500mm

Specified RRP inc VAT: £5,271.25

Technical information

The following costs and information are based on a height of 2200mm. Anything in excess of this will require a price on application.

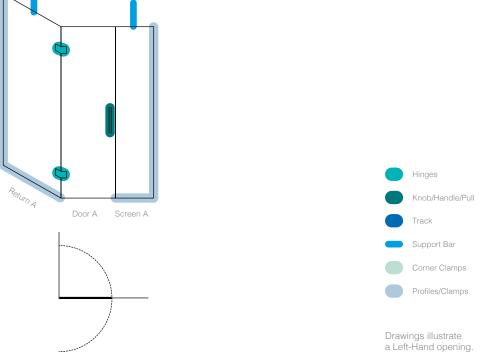
All screens and returns are supplied with profile 1 to the floor and wall(s) in a chrome finish.

A support bar is required to any screen or return that exceeds 700mm in width and/or hinges a door (a ceiling clamp can be used if the glass finishes 35-45mm from the ceiling).

All doors are supplied with the required seals.

All prices are RRP (inc VAT) and exclude delivery.





1. Choose the size of each panel

Vidth per panel up to)	100mm	200mm	300mm	400mm	500mm	600mm	700mm	800mm	900mm	1000mm
Return A	£325	£380	£435	£490	£545	£595	£650	£705	£760	£815
Door A	£365	£430	£490	£555	£620	£680	£745	POA	POA	POA
Screen A	£230	£285	£340	£395	£450	£500	£555	£610	£665	£720

All screens, doors and returns are priced using clear glass. Refer to step 2 for alternative glass options.

All screens and returns are supplied with profile 1 to the floor and wall(s) in a chrome finish. Refer to step 4 for alternative profiles and finishes.

All doors are supplied with the required seals.

2. Choose your glass type

Refer to the pull-out back cover to view the price percentage uplift of alternative glass types.

3. Choose left-hand or right-hand configuration

Technical drawing shows left-hand configuration.

5. Choose your hinges

Finishes											
	CH	PN	BN	MBL	BR	SB	ABR	BBRZ	ABRZ	PCO	ABCO
	Glass	to retu	rn (cos	t per pa	air)						
HINGE 1 GTR	£555	£635	£555	£405	£605	£525	£605	£735	£620	£500	£535
HINGE 2 GTR	£620	£620	£620	£515	£665	£540	£625	£755	£635	£515	£515
		to ceili ıg fixed					es can	only be	used w	hen the	door
HINGE 7	£345	£360	£345	£370	£355	£445	£445	£545	£525	£380	£380
HINGE 8	£360	£370	£360	£440	£340	£360	£455	£620	£455	£525	£415

4. Choose your profile

Finishes											
	СН	PN	BN	MBL	BR	SB	ABR	BBRZ	ABRZ	PCO	ABCC
			shower ishes ar								ıplift.
PROFILE 1	inc	£530	£270	£300	£420	£290	£600	£800	£780	£920	£670
PROFILE 2	£240		£240								
PROFILE 3	£500		£610	£620							
			(cost poptions				an be re	eplaced	with a	pair of	
CLAMP 1	£200	£255	£240	£235	£245	£250	£270	£295	£380	£325	£335
CLAMP 2	£250	£260	£250	£305	£530	£250	£450	£305	£275	£265	£265
CLAMP 5	£355	£395	£370	£400	£380	£435	£490	£570	£500	£360	£455
CLAMP 6	£435	£435	£435	£350	£395	£520	£590	£595	£520	£360	£360

7. Choose your support bar

Finishes												
	CH	PN	BN	MBL	BR	SB	ABR	BBRZ	ABRZ	PCO	ABCO	
		ort bars er than		quired o	on any	fixed s	creen t	hat hin	ges a d	oor AN	D/OR	
SUPPORT 1	£210	£235	£225	£235	£260	£265	£305	£370	£335	£255	£265	
SUPPORT 2	£220	£250	£245	£245	£270	£260	£310	£370	£345	£265	£265	
SUPPORT 3	£195	£250	£210	£240	£220	£260	£290	£345	£315	£255	£260	
SUPPORT 4	£185	£200	£180	£190	£205	£225	£230	£330	£260	£230	£225	
SUPPORT 5	£205	£230	£205	£205	£220	£245	£245	£355	£290	£255	£365	
SUPPORT 6	£145	£185	£150	£160	£185	£175	£205	£255	£190	£170	£185	
SUPPORT 7	£450	£520	£480	£505	£540	£575	£665	£800	£735	£550	£560	
SUPPORT 8	£420	£495	£430	£430	£455	£500	£540	£715	£580	£500	£505	
Ceiling Clamps For screens that finish 35-45mm from the ceiling, a ceiling clamp can be used instead of a support bar.												
SUPPORT 9	£140	£135	£135	£140								

6. Choose your knob, handle or pull

Finishes												
	СН	PN	BN	MBL	BR	SB	ABR	BBRZ	ABRZ	PCO	ABCC	
	Knob	S										
KNOB 1	£50	£55	£50	£50	£50	£55	£60	£85	£55	£70	£70	
KNOB 2	£55	£60	£60	£60	£55	£55	£70	£90	£65	£75	£85	
KNOB 3	£40	£40	£40	£50	£35	£50	£50	£70	£60	£55	£50	
KNOB 4	£65	£95	£95	£80	£85	£85	£100	£100	£85	£90	£75	
KNOB 5	£135	£160	£160	£160	£155	£130	£150	£160	£160	£135	£135	
	Handl	es										
HANDLE 1	£220	£210	£220	£240	£190	£210	£210	£240	£240	£240	£325	
HANDLE 2	£125	£125	£125	£140	£120	£145	£185	£175	£185	£185	£185	
HANDLE 3	£70	£80	£70	£70	£70	£70	£110	£90	£110	£110	£110	
HANDLE 4	£105	£155	£140	£155	£140	£200	£200	£155	£200	£200	£200	
HANDLE 5	£75	£95	£75	£85	£100	£95	£105	£105	£70	£130	£130	
HANDLE 6	£255	£255	£255	£275	£235	£370	£370	£370	£370	£370	£370	
HANDLE 7	£120	£175	£150	£160	£145	£175	£175	£240	£230	£240	£165	
HANDLE 8	£115	£125	£115	£120	£110	£115	£120	£115	£110	£115	£110	
	CNC	oull (po	ished h	ole only	/)	*						
PULL 1 Round	£85											
PULL 1 Oval	£85											
	Finger-pull											
PULL 2	£125		£115	£130								
PULL 3	£125		£115	£95								

ATLANTIS



Example configuration

Glass type: Bronze Tint Hardware finish: Antique Brushed Copper (ABCO) Profile: Profile 1 Hinges: Hinge 2 GTG Knob/handle/pull: Handle 6 Wall clamps: NA Corner clamps: Clamp 8 Support bar: Support 8

Glass height: 2200mm Return A width: 800mm Screen A width: 400mm Door A width: 700mm Screen B width: 350mm

Specified RRP inc VAT: £6,698.00

Technical information

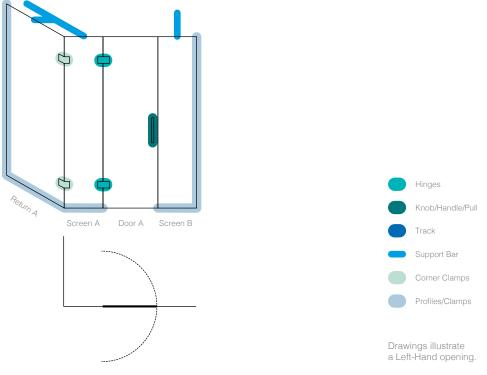
The following costs and information are based on a height of 2200mm. Anything in excess of this will require a price on application.

All screens and returns are supplied with profile 1 to the floor and wall(s) in a chrome finish.

A support bar is required to any screen or return that exceeds 700mm in width and/or hinges a door (a ceiling clamp can be used if the glass finishes 35-45mm from the ceiling).

All doors are supplied with the required seals.

All prices are RRP (inc VAT) and exclude delivery.



1. Choose the size of each panel

Vidth per panel up to)	100mm	200mm	300mm	400mm	500mm	600mm	700mm	800mm	900mm	1000mm
Return A	£325	£380	£435	£490	£545	£595	£650	£705	£760	£815
Screen A	£420	£475	£530	£585	£640	£690	£745	£800	£855	£910
Door A	£365	£430	£490	£555	£620	£680	£745	POA	POA	POA
Screen B	£230	£285	£340	£395	£450	£500	£555	£610	£665	£720

All screens, doors and returns are priced using clear glass. Refer to step 2 for alternative glass options.

All screens and returns are supplied with profile 1 to the floor and wall(s) in a chrome finish. Refer to step 4 for alternative profiles and finishes.

All doors are supplied with the required seals.

2. Choose your glass type

Refer to the pull-out back cover to view the price percentage uplift of alternative glass types.

4. Choose your profile

Finishes	CH	PN	BN	MBL	BR	SB	ABR	BBRZ	ABRZ	PCO	ABCO
								ofiles in o	chrome. any price	uplift.	
PROFILE 1	inc	£795	£405	£450	£630	£435	£900	£1200	£1170	£1380	£1005
PROFILE 2	£240		£240								
PROFILE 3	£500		£610	£620							
		amps (d				es can b	e replac	ced with	a pair o	f clamps	S.
CLAMP 1	£200	£255	£240	£235	£245	£250	£270	£295	£380	£325	£335
CLAMP 2	£250	£260	£250	£305	£530	£250	£450	£305	£275	£265	£265
CLAMP 5	£355	£395	£370	£400	£380	£435	£490	£570	£500	£360	£455

CLAMP 6 £435 £435 £435 £350 £395 £520 £590 £595 £520 £360 £360

6. Choose your knob, handle or pull

Finishes											
	Knobs	PN S	BN	MBL	BR	SB	ABR	BBRZ	ABRZ	PCO	ABCO
KNOB 1	£50	£55	£50	£50	£50	£55	£60	£85	£55	£70	£70
KNOB 2	£55	£60	£60	£60	£55	£55	£70	£90	£65	£75	£85
KNOB 3	£40	£40	£40	£50	£35	£50	£50	£70	£60	£55	£50
KNOB 4	£65	£95	£95	£80	£85	£85	£100	£100	£85	£90	£75
KNOB 5	£135	£160	£160	£160	£155	£130	£150	£160	£160	£135	£135
	Handl	es	,								
HANDLE 1	£220	£210	£220	£240	£190	£210	£210	£240	£240	£240	£325
HANDLE 2	£125	£125	£125	£140	£120	£145	£185	£175	£185	£185	£185
HANDLE 3	£70	£80	£70	£70	£70	£70	£110	£90	£110	£110	£110
HANDLE 4	£105	£155	£140	£155	£140	£200	£200	£155	£200	£200	£200
HANDLE 5	£75	£95	£75	£85	£100	£95	£105	£105	£70	£130	£130
HANDLE 6	£255	£255	£255	£275	£235	£370	£370	£370	£370	£370	£370
HANDLE 7	£120	£175	£150	£160	£145	£175	£175	£240	£230	£240	£165
HANDLE 8	£115	£125	£115	£120	£110	£115	£120	£115	£110	£115	£110
	CNC p	oull (po	lished h	ole only	/)					,	
PULL 1 Round	£85										
PULL 1 Oval	£85										
	Finge	r-pull									
PULL 2	£125		£115	£130							
PULL 3	£125		£115	£95							

3. Choose left-hand or right-hand configuration Technical drawing shows left-hand configuration.

5. Choose your hinges

	CH	PN	BN	MBL	BR	SB	ABR	BBRZ	ABRZ	PCO	ABCC	
	Glass	to glas	s (cost	per pa	ir)							
HINGE 1 GTG	£325	£365	£330	£485	£360	£625	£695	£840	£705	£575	£630	
HINGE 2 GTG	£470	£540	£470	£500	£515	£745	£935	£865	£665	£500	£590	
HINGE 3 GTG	£430		£580	£525								
HINGE 4 GTG	£445		£470	£455								
HINGE 5 GTG	£420		£405	£400	£445	£445						
Floor to ceiling (cost per pair) These hinges can only be used when the door is being fixed to the floor and ceiling.												
HINGE 7	£345	£360	£345	£370	£355	£445	£445	£545	£525	£380	£380	

£360 £370 £360 £440 £340 £360 £455 £620 £455 £525 £415

7. Choose your corner clamps

HINGE 8

· illioneo	CII	DN	DNI	MBI	DD	CD	ADD	DDD7	ADD7	PCO	ADCO				
	СН	PN	BN	MBL	BR	SB	ABR	BBRZ	ABRZ	PCO	ABCO				
	Corner clamps (cost per pair)														
CLAMP 3	£145	£155	£145	£155	£170	£165	£195	£235	£205	£180	£120				
CLAMP 4	£150	£160	£150	£205	£145	£175	£350	£205	£180	£160	£160				
CLAMP 7	£315	£345	£325	£355	£430	£240	£350	£405	£480	£360	£430				
CLAMP 8	£370	£370	£340	£340	£325	£340	£375	£360	£340	£340	£340				

8. Choose your support bar

	СН	PN	BN	MBL	BR	SB	ABR	BBRZ	ABRZ	PCO	ABCO	
			are red 700mm	quired o	on any	fixed s	creen t	nat hing	ges a d	oor AN	D/OR	
SUPPORT 1	£210	£235	£225	£235	£260	£265	£305	£370	£335	£255	£265	
SUPPORT 2	£220	£250	£245	£245	£270	£260	£310	£370	£345	£265	£265	
SUPPORT 3	£195	£250	£210	£240	£220	£260	£290	£345	£315	£255	£260	
SUPPORT 4	£185	£200	£180	£190	£205	£225	£230	£330	£260	£230	£225	
SUPPORT 5	£205	£230	£205	£205	£220	£245	£245	£355	£290	£255	£365	
SUPPORT 6	£145	£185	£150	£160	£185	£175	£205	£255	£190	£170	£185	
SUPPORT 7	£450	£520	£480	£505	£540	£575	£665	£800	£735	£550	£560	
SUPPORT 8	£420	£495	£430	£430	£455	£500	£540	£715	£580	£500	£505	
Ceiling Clamps For screens that finish 35-45mm from the ceiling, a ceiling clamp can be used instead of a support bar.												
SUPPORT 9	£140	£135	£135	£140								

PHEONIX



Glass type: Double Sided Low Iron Satin Hardware finish: Brushed Nickel (BN) Profile: Profile 1

Example configuration

Hinges: Hinge 2 GTR Knob/handle/pull: Handle 7 Wall clamps: NA Corner clamps: Clamp 7 Support bar: Support 9

Glass height: 2200mm Return A width: 800mm Door A width: 700mm Screen A width: 400mm Return B width: 800mm

Specified RRP inc VAT: £6,660.50

Technical information

The following costs and information are based on a height of 2200mm. Anything in excess of this will require a price on application.

All screens and returns are supplied with profile 1 to the floor and wall(s) in a chrome finish.

A support bar is required to any screen or return that exceeds 700mm in width and/or hinges a door (a ceiling clamp can be used if the glass finishes 35-45mm from the ceiling).

All doors are supplied with the required seals.

All prices are RRP (inc VAT) and exclude delivery.



Drawings illustrate a Left-Hand opening.

1. Choose the size of each panel

Vidth per panel up to)	100mm	200mm	300mm	400mm	500mm	600mm	700mm	800mm	900mm	1000mm
Return A	£325	£380	£435	£490	£545	£595	£650	£705	£760	£815
Door A	£365	£430	£490	£555	£620	£680	£745	POA	POA	POA
Screen A	£325	£380	£435	£490	£545	£595	£650	£705	£760	£815
Return B	£325	£380	£435	£490	£545	£595	£650	£705	£760	£815

All screens, doors and returns are priced using clear glass. Refer to step 2 for alternative glass options.

All screens and returns are supplied with profile 1 to the floor and wall(s) in a chrome finish. Refer to step 4 for alternative profiles and finishes.

All doors are supplied with the required seals.

2. Choose your glass type

Refer to the pull-out back cover to view the price percentage uplift of alternative glass types.

3. Choose left-hand or right-hand configuration

Technical drawing shows left-hand configuration.

4. Choose your profile

Finishes	CH	PN	BN	MBL	BR	SB	ABR	BBRZ	ABRZ	PCO	ABCO
		Prism s tive finis								e uplift.	
PROFILE 1	inc	£1060	£540	£600	£840	£580	£1200	£1600	£1560	£1840	£1340
PROFILE 2	£240		£240								
PROFILE 3	£500		£610	£620							
		amps (c				es can b	e replac	ed with	a pair o	f clamps	S.
CLAMP 1	£200	£255	£240	£235	£245	£250	£270	£295	£380	£325	£335
CLAMP 2	£250	£260	£250	£305	£530	£250	£450	£305	£275	£265	£265
CLAMP 5	£355	£395	£370	£400	£380	£435	£490	£570	£500	£360	£455
CLAMP 6	£435	£435	£435	£350	£395	£520	£590	£595	£520	£360	£360

5. Choose your hinges

Finishes												
	СН	PN	BN	MBL	BR	SB	ABR	BBRZ	ABRZ	PCO	ABCC	
	Glass	to retu	rn (cos	t per pa	air)							
HINGE 1 GTR	£555	£635	£555	£405	£605	£525	£605	£735	£620	£500	£535	
HINGE 2 GTR	£620	£620	£620	£515	£665	£540	£625	£755	£635	£515	£518	
Floor to ceiling (cost per pair) These hinges can only be used when the door is being fixed to the floor and ceiling.												
HINGE 7	£345	£360	£345	£370	£355	£445	£445	£545	£525	£380	£380	
HINGE 8	£360	£370	£360	£440	£340	£360	£455	£620	£455	£525	£41	

7. Choose your corner clamps

Finishes											
	CH	PN	BN	MBL	BR	SB	ABR	BBRZ	ABRZ	PCO	ABCO
	Corne	r clamp	os (cos	t per pa	ir)						
CLAMP 3	£145	£155	£145	£155	£170	£165	£195	£235	£205	£180	£120
CLAMP 4	£150	£160	£150	£205	£145	£175	£350	£205	£180	£160	£160
CLAMP 7	£315	£345	£325	£355	£430	£240	£350	£405	£480	£360	£430
CLAMP 8	£370	£370	£340	£340	£325	£340	£375	£360	£340	£340	£340

6. Choose your knob, handle or pull

Finishes	CH	PN	BN	MBL	BR	SB	ABR	BBRZ	ABRZ	PCO	ABCO
	Knobs	3									
KNOB 1	£50	£55	£50	£50	£50	£55	£60	£85	£55	£70	£70
KNOB 2	£55	£60	£60	£60	£55	£55	£70	£90	£65	£75	£85
KNOB 3	£40	£40	£40	£50	£35	£50	£50	£70	£60	£55	£50
KNOB 4	£65	£95	£95	£80	£85	£85	£100	£100	£85	£90	£75
KNOB 5	£135	£160	£160	£160	£155	£130	£150	£160	£160	£135	£135
	Handl	es									
HANDLE 1	£220	£210	£220	£240	£190	£210	£210	£240	£240	£240	£325
HANDLE 2	£125	£125	£125	£140	£120	£145	£185	£175	£185	£185	£185
HANDLE 3	£70	£80	£70	£70	£70	£70	£110	£90	£110	£110	£110
HANDLE 4	£105	£155	£140	£155	£140	£200	£200	£155	£200	£200	£200
HANDLE 5	£75	£95	£75	£85	£100	£95	£105	£105	£70	£130	£130
HANDLE 6	£255	£255	£255	£275	£235	£370	£370	£370	£370	£370	£370
HANDLE 7	£120	£175	£150	£160	£145	£175	£175	£240	£230	£240	£165
HANDLE 8	£115	£125	£115	£120	£110	£115	£120	£115	£110	£115	£110
	CNC p	oull (po	ished h	ole only	/)						
PULL 1 Round	£85										
PULL 1 Oval	£85										
	Finge	r-pull									
PULL 2	£125		£115	£130							
PULL 3	£125		£115	£95							

8. Choose your support bar

Finishes											
	CH	PN	BN	MBL	BR	SB	ABR	BBRZ	ABRZ	PCO	ABCO
			are re		on any	fixed s	creen t	hat hin	ges a d	oor AN	D/OR
SUPPORT 1	£210	£235	£225	£235	£260	£265	£305	£370	£335	£255	£265
SUPPORT 2	£220	£250	£245	£245	£270	£260	£310	£370	£345	£265	£265
SUPPORT 3	£195	£250	£210	£240	£220	£260	£290	£345	£315	£255	£260
SUPPORT 4	£185	£200	£180	£190	£205	£225	£230	£330	£260	£230	£225
SUPPORT 5	£205	£230	£205	£205	£220	£245	£245	£355	£290	£255	£365
SUPPORT 6	£145	£185	£150	£160	£185	£175	£205	£255	£190	£170	£185
SUPPORT 7	£450	£520	£480	£505	£540	£575	£665	£800	£735	£550	£560
SUPPORT 8	£420	£495	£430	£430	£455	£500	£540	£715	£580	£500	£505
			ps For a					om the	ceiling,	a ceilir	ig
SUPPORT 9	£140	£135	£135	£140							

SAVARONA



Glass type: Low Iron Hardware finish: Matt Black (MBL) Profile: Profile 1 Hinges: Hinge 3 GTG Knob/handle/pull: Handle 6 Wall clamps: NA Corner clamps: Clamp 4 Support bar: Support 7

Example configuration

Glass height: 2200mm Return A width: 900mm Screen A width: 1000mm Door A width: 700mm Screen B width: 1000mm Return B width: 900mm

Specified RRP inc VAT: £6,698.50

Technical information

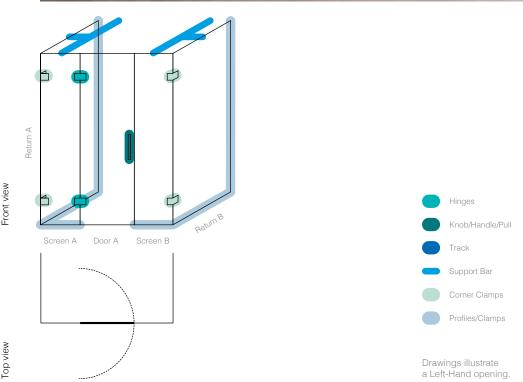
The following costs and information are based on a height of 2200mm. Anything in excess of this will require a price on application.

All screens and returns are supplied with profile 1 to the floor and wall(s) in a chrome finish.

A support bar is required to any screen or return that exceeds 700mm in width and/or hinges a door (a ceiling clamp can be used if the glass finishes 35-45mm from the ceiling).

All doors are supplied with the required seals.

All prices are RRP (inc VAT) and exclude delivery.



1. Choose the size of each panel

Width per panel (up to)	100mm	200mm	300mm	400mm	500mm	600mm	700mm	800mm	900mm	1000mm
Return A	£325	£380	£435	£490	£545	£595	£650	£705	£760	£815
Screen A	£420	£475	£530	£585	£640	£690	£745	£800	£855	£910
Door A	£365	£430	£490	£555	£620	£680	£745	POA	POA	POA
Screen B	£325	£380	£435	£490	£545	£595	£650	£705	£760	£815
Return B	£325	£380	£435	£490	£545	£595	£650	£705	£760	£815

All screens, doors and returns are priced using clear glass. Refer to step 2 for alternative glass options.

All screens and returns are supplied with profile 1 to the floor and wall(s) in a chrome finish. Refer to step 4 for alternative profiles and finishes.

All doors are supplied with the required seals.

2. Choose your glass type

Refer to the pull-out back cover to view the price percentage uplift of alternative glass types.

4. Choose your profile

Finishes	СН	PN	BN	MBL	BR	SB	ABR	BBRZ	ABRZ	PCO	ABCO
		Prism sl tive finis								uplift.	
PROFILE 1	inc	£1060	£540	£600	£840	£580	£1200	£1600	£1560	£1840	£1340
PROFILE 2	£240		£240								
PROFILE 3	£500		£610	£620							
		amps (c				es can b	e replac	ed with	a pair o	f clamps	š.
CLAMP 1	£200	£255	£240	£235	£245	£250	£270	£295	£380	£325	£335
CLAMP 2	£250	£260	£250	£305	£530	£250	£450	£305	£275	£265	£265
CLAMP 5	£355	£395	£370	£400	£380	£435	£490	£570	£500	£360	£455
CLAMP 6	£435	£435	£435	£350	£395	£520	£590	£595	£520	£360	£360

6. Choose your knob, handle or pull

Finishes											
	CH	PN	BN	MBL	BR	SB	ABR	BBRZ	ABRZ	PCO	ABCO
	Knobs	5									
KNOB 1	£50	£55	£50	£50	£50	£55	£60	£85	£55	£70	£70
KNOB 2	£55	£60	£60	£60	£55	£55	£70	£90	£65	£75	£85
KNOB 3	£40	£40	£40	£50	£35	£50	£50	£70	£60	£55	£50
KNOB 4	£65	£95	£95	£80	£85	£85	£100	£100	£85	£90	£75
KNOB 5	£135	£160	£160	£160	£155	£130	£150	£160	£160	£135	£135
	Handl	es									
HANDLE 1	£220	£210	£220	£240	£190	£210	£210	£240	£240	£240	£325
HANDLE 2	£125	£125	£125	£140	£120	£145	£185	£175	£185	£185	£185
HANDLE 3	£70	£80	£70	£70	£70	£70	£110	£90	£110	£110	£110
HANDLE 4	£105	£155	£140	£155	£140	£200	£200	£155	£200	£200	£200
HANDLE 5	£75	£95	£75	£85	£100	£95	£105	£105	£70	£130	£130
HANDLE 6	£255	£255	£255	£275	£235	£370	£370	£370	£370	£370	£370
HANDLE 7	£120	£175	£150	£160	£145	£175	£175	£240	£230	£240	£165
HANDLE 8	£115	£125	£115	£120	£110	£115	£120	£115	£110	£115	£110
	CNC p	oull (po	lished h	ole only	/)					-	-
PULL 1 Round	£85										
PULL 1 Oval	£85										
	Finge	r-pull									
PULL 2	£125		£115	£130							
PULL 3	£125		£115	£95							

3. Choose left-hand or right-hand configuration Technical drawing shows left-hand configuration.

5. Choose your hinges

Finishes											
	CH	PN	BN	MBL	BR	SB	ABR	BBRZ	ABRZ	PCO	ABCO
	Glass	to glas	s (cost	per pa	ir)						
HINGE 1 GTG	£325	£365	£330	£485	£360	£625	£695	£840	£705	£575	£630
HINGE 2 GTG	£470	£540	£470	£500	£515	£745	£935	£865	£665	£500	£590
HINGE 3 GTG	£430		£580	£525							
HINGE 4 GTG	£445		£470	£455							
HINGE 5 GTG	£420		£405	£400	£445	£445					
Floor to ceiling (cost per pair) These hinges can only be used when the door is being fixed to the floor and ceiling.											

HINGE 7	£345	£360	£345	£370	£355	£445	£445	£545	£525	£380	£380
HINGE 8	£360	£370	£360	£440	£340	£360	£455	£620	£455	£525	£415

7. Choose your corner clamps

Finishes											
	СН	PN	BN	MBL	BR	SB	ABR	BBRZ	ABRZ	PCO	ABCC
	Corne	r clam	os (cos	t per pa	ir)						
CLAMP 3	£145	£155	£145	£155	£170	£165	£195	£235	£205	£180	£120
CLAMP 4	£150	£160	£150	£205	£145	£175	£350	£205	£180	£160	£160
CLAMP 7	£315	£345	£325	£355	£430	£240	£350	£405	£480	£360	£430
CLAMP 8	£370	£370	£340	£340	£325	£340	£375	£360	£340	£340	£340

8. Choose your support bar

Finishes												
	СН	PN	BN	MBL	BR	SB	ABR	BBRZ	ABRZ	PCO	ABCO	
			are red 700mn	quired (on any	fixed s	creen ti	hat hing	ges a d	oor AN	D/OR	
SUPPORT 1	£210	£235	£225	£235	£260	£265	£305	£370	£335	£255	£265	
SUPPORT 2	£220	£250	£245	£245	£270	£260	£310	£370	£345	£265	£265	
SUPPORT 3	£195	£250	£210	£240	£220	£260	£290	£345	£315	£255	£260	
SUPPORT 4	£185	£200	£180	£190	£205	£225	£230	£330	£260	£230	£225	
SUPPORT 5	£205	£230	£205	£205	£220	£245	£245	£355	£290	£255	£365	
SUPPORT 6	£145	£185	£150	£160	£185	£175	£205	£255	£190	£170	£185	
SUPPORT 7	£450	£520	£480	£505	£540	£575	£665	£800	£735	£550	£560	
SUPPORT 8	£420	£495	£430	£430	£455	£500	£540	£715	£580	£500	£505	
Ceiling Clamps For screens that finish 35-45mm from the ceiling, a ceiling clamp can be used instead of a support bar.												
SUPPORT 9	£140	£135	£135	£140								

FALCON



Example configuration

Glass type: Low Iron Hardware finish: Chrome (CH) Profile: Profile 1 Hinges: Hinge 6 GTG Knob/handle/pull: NA Wall clamps: NA Corner clamps: NA Support bar: NA

Glass height: 2200mm Screen A width: 800mm Door A width: 350mm

Specified RRP inc VAT: £1,756.00

Technical information

The following costs and information are based on a height of 2200mm. Anything in excess of this will require a price on application.

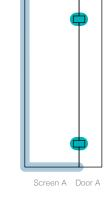
All screens and returns are supplied with profile 1 to the floor and wall(s) in a chrome finish.

A support bar is required to any screen or return that exceeds 700mm in width and/or hinges a door (a ceiling clamp can be used if the glass finishes 35-45mm from the ceiling).

All doors are supplied with the required seals.

This type requires door A to be smaller in width than screen A.

All prices are RRP (inc VAT) and exclude delivery.



1. Choose the size of each panel

Width per panel (up to)	100mm	200mm	300mm	400mm	500mm	600mm	700mm	800mm	900mm	1000mm
Screen A	£325	£380	£435	£490	£545	£595	£650	£705	£760	£815
Door A	£345	£410	£470	£535	£600	POA	POA	POA	POA	POA

All screens, doors and returns are priced using clear glass. Refer to step 2 for alternative glass options.

All screens and returns are supplied with profile 1 to the floor and wall(s) in a chrome finish. Refer to step 4 for alternative profiles and finishes.

All doors are supplied with the required seals.

This type requires door A to be smaller in width than screen A.

2. Choose your glass type

Refer to the pull-out back cover to view the price percentage uplift of alternative glass types.

4. Choose your profile

Finishes				
	СН	BN	MBL	
		rs are priced with all re finishes and/or styl r price uplift.		
PROFILE 1	inc	£135	£150	
PROFILE 2	£120	£120		
PROFILE 3	£250	£305	£310	
		oer pair) Wall profiles s. See options and pr		
CLAMP 1	£200	£240	£235	
CLAMP 2	£250	£250	£305	
CLAMP 5	£355	£370	£400	
CLAMP 6	£435	£435	£350	

3. Choose left-hand or right-hand configuration

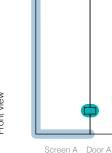
Technical drawing shows left-hand configuration.

5. Choose your hinges

Finishes	CH	BN	MBL				
Glass to glass (cost per pair)							
HINGE 6 GTG	£330	£360	£330				

6. Choose your support bar

Finishes									
	CH	BN	MBL						
Support bars are required on any fixed screen that hinges a door AND/OR is wider than 700mm									
SUPPORT 1	£210	£225	£235						
SUPPORT 2	£220	£245	£245						
SUPPORT 3	£195	£210	£240						
SUPPORT 4	£185	£180	£190						
SUPPORT 5	£205	£205	£205						
SUPPORT 6	£145	£150	£160						
	• .	screens that finish 35 mp can be used inste							
SUPPORT 9	£140	£135	£140						





Hinges

Drawings illustrate a Left-Hand opening.

MOONRISE



Example configuration

Glass type: Clear Hardware finish: Matt Black (MBL) Profile: NA Hinges: Hinge 6 GTW & GTG Knob/handle/pull: Pull 1 Wall clamps: NA Corner clamps: NA Support bar: NA

Glass height: 2200mm Door A width: 450mm Door B width: 450mm

Specified RRP inc VAT: £2,045.00

Technical information

The following costs and information are based on a height of 2200mm. Anything in excess of this will require a price on application.


All screens and returns are supplied with profile 1 to the floor and wall(s) in a chrome finish.

A support bar is required to any screen or return that exceeds 700mm in width and/or hinges a door (a ceiling clamp can be used if the glass finishes 35-45mm from the ceiling).

All doors are supplied with the required seals.

This type requires door A to be equal or larger in width than door B.

All prices are RRP (inc VAT) and exclude delivery.



Hinges Knob/Handle/Pull Track Support Bar Corner Clamps Profiles/Clamps

Drawings illustrate a Left-Hand opening.

1. Choose the size of each panel

Width per panel (up to)	100mm	200mm	300mm	400mm	500mm	600mm	700mm	800mm	900mm	1000mm
Door A	£475	£540	£600	£665	£730	POA	POA	POA	POA	POA
Door B	£365	£430	£490	£555	£620	POA	POA	POA	POA	POA

All screens, doors and returns are priced using clear glass. Refer to step 2 for alternative glass options.

All doors are supplied with the required seals.

This type requires door A to be equal or larger in width than door B.

2. Choose your glass type

Refer to the pull-out back cover to view the price percentage uplift of alternative glass types.

4. Choose your hinges

Finishes							
	CH	BN	MBL				
Hinges (cost per set) - includes all required hinges							
HINGE 6	£595	£690	£610				

3. Choose left-hand or right-hand configuration

Technical drawing shows left-hand configuration.

5. Choose your knob, handle or pull

Finishes			
	CH	BN	MBL
	Knobs		
KNOB 1	£50	£50	£50
KNOB 2	£55	£60	£60
KNOB 3	£40	£40	£50
KNOB 4	£65	£95	£80
KNOB 5	£135	£160	£160
	CNC pull (polished	hole only)	
PULL 1 Round	£85		

PULL 1 Round	£85		
PULL 1 Oval	£85		
	Finger-pull		
PULL 2	£125	£115	£130
PULL 3	£125	£115	£95

xtra:

ARIELA



Example configuration

Glass type: Double Sided Low Iron Satin Hardware finish: Brushed Nickel (BN) Profile: Profile 1 Hinges: Hinge 6 GTW & GTG Knob/handle/pull: Pull 2 Wall clamps: NA Corner clamps: NA Support bar: NA

Glass height: 2200mm Door A width: 350mm Door B width: 350mm Screen A width: 300mm

Specified RRP inc VAT: £3,904.00

Technical information

The following costs and information are based on a height of 2200mm. Anything in excess of this will require a price on application.

All screens and returns are supplied with profile 1 to the floor and wall(s) in a chrome finish.

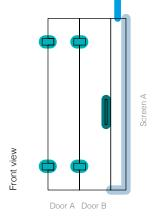
A support bar is required to any screen or return that exceeds 700mm in width and/or hinges a door (a ceiling clamp can be used if the glass finishes 35-45mm from the ceiling).

All doors are supplied with the required seals.

This type requires door A to be equal or larger in width than door B.

All prices are RRP (inc VAT) and exclude delivery.







Drawings illustrate a Left-Hand opening.

1. Choose the size of each panel

Width per panel (up to)	100mm	200mm	300mm	400mm	500mm	600mm	700mm	800mm	900mm	1000mm
Door A	£475	£540	£600	£665	£730	POA	POA	POA	POA	POA
Door B	£365	£430	£490	£555	£620	POA	POA	POA	POA	POA
Screen A	£230	£285	£340	£395	£450	£500	£555	£610	£665	£720

All screens, doors and returns are priced using clear glass. Refer to step 2 for alternative glass options.

All screens and returns are supplied with profile 1 to the floor and wall(s) in a chrome finish. Refer to step 4 for alternative profiles and finishes.

All doors are supplied with the required seals.

This type requires door A to be equal or larger in width than door B.

2. Choose your glass type

Refer to the pull-out back cover to view the price percentage uplift of alternative glass types.

4. Choose your profile

Finishes			
	CH	BN	MBL
		rs are priced with all re finishes and/or styl r price uplift.	
PROFILE 1	inc	£135	£150
PROFILE 2	£120	£120	
PROFILE 3	£250	£305	£310
		oer pair) Wall profiles s. See options and pr	
CLAMP 1	£200	£240	£235
CLAMP 2	£250	£250	£305
CLAMP 5	£355	£370	£400
CLAMP 6	£435	£435	£350

6. Choose your knob, handle or pull

Finishes	CH	BN	MBL
	Knobs	BN	WIDE
KNOB 1	£50	£50	£50
KNOB 2	£55	£60	£60
KNOB 3	£40	£40	£50
KNOB 4	£65	£95	£80
KNOB 5	£135	£160	£160
	CNC pull (polished	hole only)	
PULL 1 Round	£85		
PULL 1 Oval	£85		
	Finger-pull		
PULL 2	£125	£115	£130
PULL 3	£125	£115	£95

3. Choose left-hand or right-hand configuration

Technical drawing shows left-hand configuration.

5. Choose your hinges

Finishes							
	CH	BN	MBL				
Hinges (cost per set) - includes all required hinges							
HINGE 6	£595	£690	£610				

7. Choose your support bar

Finishes	СН	BN	MBL
	Support bars are re a door AND/OR is v	equired on any fixed wider than 700mm	screen that hinges
SUPPORT 1	£210	£225	£235
SUPPORT 2	£220	£245	£245
SUPPORT 3	£195	£210	£240
SUPPORT 4	£185	£180	£190
SUPPORT 5	£205	£205	£205
SUPPORT 6	£145	£150	£160
		screens that finish 35 mp can be used inste	
SUPPORT 9	£140	£135	£140



Styles to compliment every bathtub, our screens are practical and look the business.



SONATA



Example configuration

Glass type: Low Iron Hardware finish: Chrome (CH) Profile: Profile 1 Hinges: NA Knob/handle/pull: NA Wall clamps: NA Corner clamps: NA Support bar: NA

Glass height: 1500mm Screen A width: 700mm

Specified RRP inc VAT: £534.75

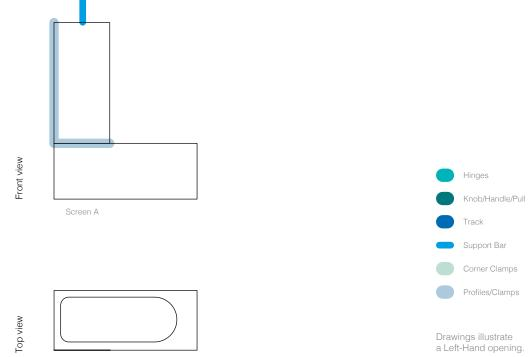
Technical information

The following costs and information are based on a height of 1500mm. Anything in excess of this will require a price on application.

All screens and returns are supplied with profile 1 to the floor and wall(s) in a chrome finish.

A support bar is required to any screen or return that exceeds 700mm in width and/or hinges a door (a ceiling clamp can be used if the glass finishes 35-45mm from the ceiling).

All prices are RRP (inc VAT) and exclude delivery.



1. Choose the size of each panel

Width per panel (up to)	100mm	200mm	300mm	400mm	500mm	600mm	700mm	800mm	900mm	1000mm
Screen A	£210	£255	£295	£340	£380	£420	£465	£505	£550	£590

All screens, doors and returns are priced using clear glass. Refer to step 2 for alternative glass options.

All screens and returns are supplied with profile 1 to the floor and wall(s) in a chrome finish. Refer to step 4 for alternative profiles and finishes.

2. Choose your glass type

Refer to the pull-out back cover to view the price percentage uplift of alternative glass types.

4. Choose your profile

Finishes											
	СН	PN	BN	MBL	BR	SB	ABR	BBRZ	ABRZ	PCO	ABCO
									s in chr side any		ıplift.
PROFILE 1	inc	£265	£135	£150	£210	£145	£300	£400	£390	£460	£335
PROFILE 2	£120		£120								
PROFILE 3	£250		£305	£310							
	Wall a										
			ptions				an be re	eplaced	with a	pair of	
CLAMP 1			•				£270	£295	with a	£325	£335
CLAMP 1 CLAMP 2	clamp	s. See o	ptions	and prid	ce uplift	below					£335
	£200	£255	£240	£235	£245	£250	£270	£295	£380	£325	

3. Choose left-hand or right-hand configuration

Technical drawing shows left-hand configuration.

5. Choose your support bar

SUPPORT 9 £140 £135 £135 £140

	CH	PN	BN	MBL	BR	SB	ABR	BBRZ	ABRZ	PCO	ABCC
		ort bars er than			on any	fixed s	creen t	hat hing	ges a d	oor AN	D/OR
SUPPORT 1	£210	£235	£225	£235	£260	£265	£305	£370	£335	£255	£265
SUPPORT 2	£220	£250	£245	£245	£270	£260	£310	£370	£345	£265	£265
SUPPORT 3	£195	£250	£210	£240	£220	£260	£290	£345	£315	£255	£260
SUPPORT 4	£185	£200	£180	£190	£205	£225	£230	£330	£260	£230	£225
SUPPORT 5	£205	£230	£205	£205	£220	£245	£245	£355	£290	£255	£365
SUPPORT 6	£145	£185	£150	£160	£185	£175	£205	£255	£190	£170	£185
Ceiling Clamps For screens that finish 35-45mm from the ceiling, a ceiling clamp can be used instead of a support bar.										ıg	

Extra:

CELESTE



Example configuration

Glass type: Grey Tint Hardware finish: Polished Brass (BR) Profile: NA Hinges: Hinge 1 GTW Knob/handle/pull: NA Wall clamps: NA Corner clamps: NA Support bar: NA

Glass height: 1500mm Door A width: 700mm

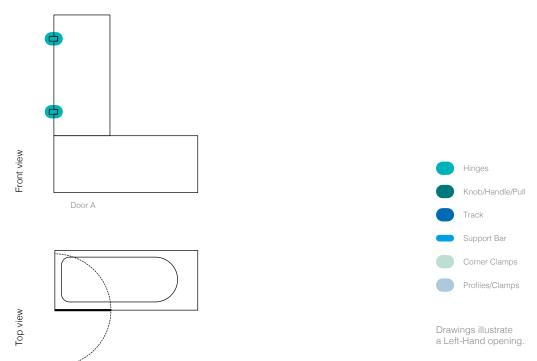
Specified RRP inc VAT: £1,126.00

Technical information

The following costs and information are based on a height of 1500mm. Anything in excess of this will require a price on application.

All doors are supplied with the required scale

All prices are RRP (inc VAT) and exclude delivery.



1. Choose the size of each panel

Width per panel (up to)	100mm	200mm	300mm	400mm	500mm	600mm	700mm	800mm	900mm	1000mm
Door A	£280	£320	£365	£405	£450	£490	£535	POA	POA	POA

All screens, doors and returns are priced using clear glass. Refer to step 2 for alternative glass options.

All doors are supplied with the required seals.

2. Choose your glass type

Refer to the pull-out back cover to view the price percentage uplift of alternative glass types.

3. Choose left-hand or right-hand configuration

Technical drawing shows left-hand configuration.

4. Choose your hinges

Finishes											
	CH	PN	BN	MBL	BR	SB	ABR	BBRZ	ABRZ	PCO	ABCO
	Glass	to wall	(cost p	er pair)						
HINGE 1 GTW	£315	£305	£330	£360	£270	£445	£455	£625	£525	£430	£470
HINGE 2 GTW	£325	£400	£330	£325	£420	£480	£530	£640	£540	£325	£480
HINGE 3 GTW	£320		£390	£350							
HINGE 4 GTW	£285		£305	£295							
HINGE 5 GTW	£415		£425	£425	£425	£425					

Extra:

MELODY



Example configuration

Glass type: Low Iron Hardware finish: Matt Black (MBL) Profile: Profile 1 Hinges: Hinge 4 (GTG) Knob/handle/pull: NA Wall clamps: NA Corner clamps: NA Support bar: Support 2

Glass height: 1500mm Screen A width: 300mm Door A width: 700mm

Specified RRP inc VAT: £1,913.75

Technical information

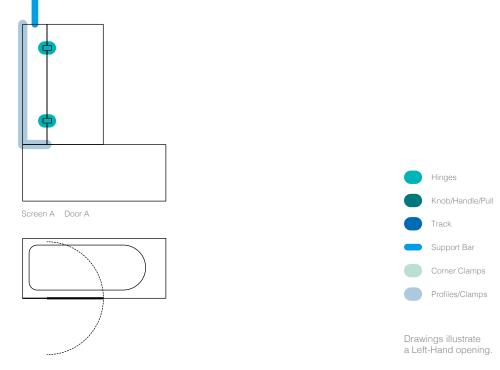
The following costs and information are based on a height of 1500mm. Anything in excess of this will require a price on application.

All screens and returns are supplied with profile 1 to the floor and wall(s) in a chrome finish.

A support bar is required to any screen or return that exceeds 700mm in width and/or hinges a door (a ceiling clamp can be used if the glass finishes 35-45mm from the ceiling).

All doors are supplied with the required seals.

All prices are RRP (inc VAT) and exclude delivery.



1. Choose the size of each panel

Width per panel (up to)	100mm	200mm	300mm	400mm	500mm	600mm	700mm	800mm	900mm	1000mm
Screen A	£305	£350	£390	£435	£475	£515	£560	£600	£645	£685
Door A	£280	£320	£365	£405	£450	£490	£535	POA	POA	POA

All screens, doors and returns are priced using clear glass. Refer to step 2 for alternative glass options.

All screens and returns are supplied with profile 1 to the floor and wall(s) in a chrome finish. Refer to step 4 for alternative profiles and finishes.

All doors are supplied with the required seals.

2. Choose your glass type

Refer to the pull-out back cover to view the price percentage uplift of alternative glass types.

4. Choose your profile

Finishes											
	CH	PN	BN	MBL	BR	SB	ABR	BBRZ	ABRZ	PCO	ABCO
				s are pr nd/or st							uplift.
PROFILE 1	inc	£265	£135	£150	£210	£145	£300	£400	£390	£460	£335
PROFILE 2	£120		£120								
PROFILE 3	£250		£305	£310							
				er pair) and pri			an be re	eplaced	I with a	pair of	
CLAMP 1	£200	£255	£240	£235	£245	£250	£270	£295	£380	£325	£335
CLAMP 2	£250	£260	£250	£305	£530	£250	£450	£305	£275	£265	£265
CLAMP 5	£355	£395	£370	£400	£380	£435	£490	£570	£500	£360	£455
CLAMP 6	£435	£435	£435	£350	£395	£520	£590	£595	£520	£360	£360

3. Choose left-hand or right-hand configuration

Technical drawing shows left-hand configuration.

5. Choose your hinges

Finishes											
	CH	PN	BN	MBL	BR	SB	ABR	BBRZ	ABRZ	PCO	ABCO
	Glass	to glas	s (cost	per pa	ir)						
HINGE 1 GTG	£325	£365	£330	£485	£360	£625	£695	£840	£705	£575	£630
HINGE 2 GTG	£470	£540	£470	£500	£515	£745	£935	£865	£665	£500	£590
HINGE 3 GTG	£430		£580	£525							
HINGE 4 GTG	£445		£470	£455							
HINGE 5 GTG	£420		£405	£400	£445	£445					

6. Choose your support bar

Finishes											
	CH	PN	BN	MBL	BR	SB	ABR	BBRZ	ABRZ	PCO	ABCO
		ort bars er than			on any	fixed s	creen t	nat hing	ges a d	oor AN	D/OR
SUPPORT 1	£210	£235	£225	£235	£260	£265	£305	£370	£335	£255	£265
SUPPORT 2	£220	£250	£245	£245	£270	£260	£310	£370	£345	£265	£265
SUPPORT 3	£195	£250	£210	£240	£220	£260	£290	£345	£315	£255	£260
SUPPORT 4	£185	£200	£180	£190	£205	£225	£230	£330	£260	£230	£225
SUPPORT 5	£205	£230	£205	£205	£220	£245	£245	£355	£290	£255	£365
SUPPORT 6	£145	£185	£150	£160	£185	£175	£205	£255	£190	£170	£185
		g Clam can be						om the	ceiling,	a ceilir	ıg
SUPPORT 9	£140	£135	£135	£140							

CAPELLA



Example configuration

Glass type: Black Tint Hardware finish: Brushed Nickel (BN) Profile: Profile 1 Hinges: Hinge 6 GTG Knob/handle/pull: NA Wall clamps: NA Corner clamps: NA Support bar: Support 2

Glass height: 1500mm Screen A width: 700mm Door A width: 300mm

Specified RRP inc VAT: £2,358.75

Technical information

The following costs and information are based on a height of 1500mm. Anything in excess of this will require a price on application.

All screens and returns are supplied with profile 1 to the floor and wall(s) in a chrome finish.

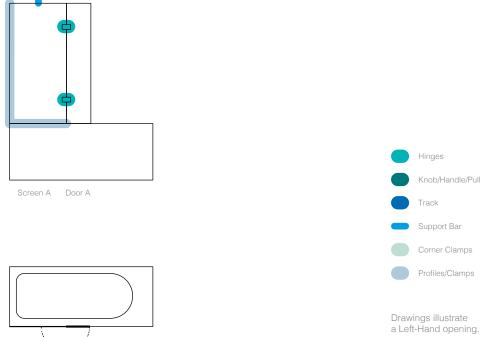
A support bar is required to any screen or return that exceeds 700mm in width and/or hinges a door (a ceiling clamp can be used if the glass finishes 35-45mm from the ceiling).

All doors are supplied with the required seals.

This type requires door A to be smaller in width than screen A.

All prices are RRP (inc VAT) and exclude delivery.





1. Choose the size of each panel

Width per panel (up to)	100mm	200mm	300mm	400mm	500mm	600mm	700mm	800mm	900mm	1000mm
Screen A	£305	£350	£390	£435	£475	£515	£560	£600	£645	£685
Door A	£280	£320	£365	£405	£450	POA	POA	POA	POA	POA

All screens, doors and returns are priced using clear glass. Refer to step 2 for alternative glass options.

All screens and returns are supplied with profile 1 to the floor and wall(s) in a chrome finish. Refer to step 4 for alternative profiles and finishes.

All doors are supplied with the required seals.

This type requires door A to be smaller in width than screen A.

2. Choose your glass type

Refer to the pull-out back cover to view the price percentage uplift of alternative glass types.

4. Choose your profile

Finishes			
	CH	BN	MBL
	Profile Prism shower in chrome. Alternative below alongside any		
PROFILE 1	inc	£135	£150
PROFILE 2	£120	£120	
PROFILE 3	£250	£305	£310
		per pair) Wall profiles s. See options and pr	
CLAMP 1	£200	£240	£235
CLAMP 2	£250	£250	£305
CLAMP 5	£355	£370	£400
CLAMP 6	£435	£435	£350

3. Choose left-hand or right-hand configuration

Technical drawing shows left-hand configuration.

5. Choose your hinges

Finishes	CH	BN	MBL
	Glass to glass (cos	t per pair)	
HINGE 6 GTG	£330	£360	£330

6. Choose your support bar

£140

SUPPORT 9

Finishes			
	Support bars are re a door AND/OR is v	equired on any fixed wider than 700mm	screen that hinges
SUPPORT 1	£210	£225	£235
SUPPORT 2	£220	£245	£245
SUPPORT 3	£195	£210	£240
SUPPORT 4	£185	£180	£190
SUPPORT 5	£205	£205	£205
SUPPORT 6	£145	£150	£160
		screens that finish 35	

£135

£140

ARIA



Example configuration

Glass type: Low Iron Satin Hardware finish: Brushed Nickel (BN) Profile: NA Hinges: Hinge 6 GTW & GTG
Knob/handle/pull: NA
Wall clamps: NA
Corner clamps: NA Support bar: NA

Glass height: 1500mm Door A width: 400mm Door B width: 400mm

Specified RRP inc VAT: £1,911.75

Technical information

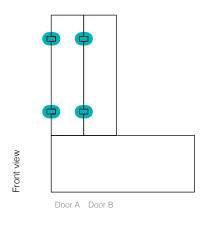
The following costs and information are based on a height of 1500mm. Anything in excess of this will require a price on application.

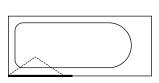
All screens and returns are supplied with profile 1 to the floor and wall(s) in a chrome finish.


All doors are supplied with the required seals.

This type requires door A to be equal or larger in width than door B.

All prices are RRP (inc VAT) and exclude delivery.







1. Choose the size of each panel

Width per panel (up to)	100mm	200mm	300mm	400mm	500mm	600mm	700mm	800mm	900mm	1000mm
Door A	£375	£415	£460	£500	£545	POA	POA	POA	POA	POA
Door B	£280	£320	£365	£405	£450	POA	POA	POA	POA	POA

All screens, doors and returns are priced using clear glass. Refer to step 2 for alternative glass options.

All doors are supplied with the required seals.

This type requires door A to be equal or larger in width than door B.

2. Choose your glass type

Refer to the pull-out back cover to view the price percentage uplift of alternative glass types.

4. Choose your hinges

Finishes			
	CH	BN	MBL
	Hinges (cost per se	et) - includes all requi	red hinges
HINGE 6	£595	£690	£610

3. Choose left-hand or right-hand configuration

Technical drawing shows left-hand configuration.

Create your bespoke triple bi-fold bath screen in 4 easy steps

CALYPSO



Example configuration

Glass type: Low Iron Hardware finish: Chrome (CH) Hinges: Hinge 6 GTW & GTG Knob/handle/pull: NA Wall clamps: NA Corner clamps: NA Support bar: NA

Glass height: 1500mm Door A width: 300mm Door B width: 300mm Door C width: 300mm

Specified RRP inc VAT: £2,402.75

Technical information

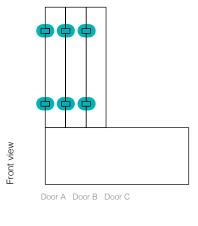
The following costs and information are based on a height of 1500mm. Anything in excess of this will require a price on application.

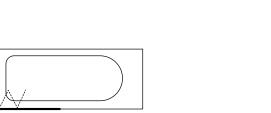
All screens and returns are supplied with profile 1 to the floor and wall(s) in a chrome finish.

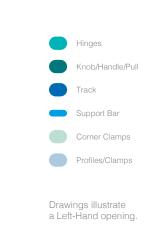
All doors are supplied with the required seals.

This type requires doors A, B and C

All prices are RRP (inc VAT) and exclude delivery.







1. Choose the size of each panel

Width per panel (up to)	100mm	200mm	300mm	400mm	500mm	600mm	700mm	800mm	900mm	1000mm
Door A	£375	£415	£460	POA						
Door B	£375	£415	£460	POA						
Door C	£280	£320	£365	POA						

All screens, doors and returns are priced using clear glass. Refer to step 2 for alternative glass options.

All doors are supplied with the required seals.

This type requires doors A, B and C

2. Choose your glass type

Refer to the pull-out back cover to view the price percentage uplift of alternative glass types.

4. Choose your hinges

Finishes			
	CH	BN	MBL
	Hinges (cost per se	et) - includes all requir	red hinges
HINGE 6	£925	£1050	£940

3. Choose left-hand or right-hand configuration

Technical drawing shows left-hand configuration.

SLIDING DOORS

We offer 3 sliding door systems

- All styles are available in 3 finishes: Chrome, Brushed Nickel and Matt Black
- All sliding door systems come with 2000mm track as standard All tracks can be cut down to size to fit smaller spaces
- Track 1 and Track 2 are also avialable in 3000mm track, POA


Track 1

The Track 1 system combines minimalist design with functionality, great for making the most of tight spaces.



Track 2

The Track 2 system offers a traditional design with a modern look and feel, perfect for a sophisticated, high-end finish in any bathroom.




Track 3

The Track 3 system is designed with safety in mind. Bold and attractive to the eye, it has a hidden soft-brake system providing enhanced sliding action, whilst ensuring maximum safety.



ASTORIA



Example configuration

Glass type: Clear Hardware Finish: Chrome (CH) Profile: Profile 1 System: Track 3 Knob/handle/pull: Handle 2

Glass height: 2200mm Screen A width: 900mm Door A width: 700mm

Specified RRP inc VAT: £3,360.00

Technical information


The following costs and information are based on a height of 2200mm. Anything in excess of this will require a price on application.

All screens and returns are supplied with profile 1 to the floor and wall(s) in a chrome finish.

All doors are supplied with the required seals.

We advise that the door is less than or equal to the width of the fixed screen that it slides behind.

All prices are RRP (inc VAT) and exclude delivery.





Drawings illustrate a Left-Hand opening.

1. Choose the size of each panel

Width per panel (up to)	100mm	200mm	300mm	400mm	500mm	600mm	700mm	800mm	900mm	1000mm
Screen A	£210	£260	£310	£365	£415	£470	£520	£570	£625	£675
Door A	£305	£355	£410	£460	£515	£565	£615	£670	£720	£775

All screens, doors and returns are priced using clear glass. Refer to step 2 for alternative glass options.

All screens and returns are supplied with profile 1 to the floor and wall(s) in a chrome finish. Refer to step 5 for alternative profiles and finishes.

All doors are supplied with the required seals.

We advise that the door is less than or equal to the width of the fixed screen that it slides behind.

Pull 1, 2 or 3 is recommended in lieu of a handle on all sliding systems.

2. Choose your glass type

Refer to the pull-out back cover to view the price percentage uplift of alternative glass types.

3. Choose left-hand or right-hand configuration


Technical drawing shows left-hand configuration.

4. Choose your sliding system

Finishes					
	CH	BN	MBL		
	Sliding system				
Track 1	£1,285	£1,405	£1,395		
Track 2	£1,385	£1,355	£1,505		
Track 3	£1,995	£1,810	£1,940		







Track 3 (Minimum door width: 675mm)

5. Choose your profile

Finishes	CH	BN	MBI
	Profile Prism showe	ers are priced with all we finishes and/or styl	necessary profiles
PROFILE 1	inc	inc	inc
PROFILE 2	£120	£120	
PROFILE 3	£250	£305	£310
		per pair) Wall profiles s. See options and pr	
CLAMP 1	£200	£240	£235
CLAMP 2	£250	£250	£305
CLAMP 5	£355	£370	£400
CLAMP 6	£435	£435	£350

Finishes			
	СН	BN	MBL
	Knobs		
KNOB 1	£50	£50	£50
KNOB 2	£55	£60	£60
KNOB 3	£40	£40	£50
KNOB 4	£65	£95	£80
KNOB 5	£135	£160	£160
	Handles		
HANDLE 1	£220	£220	£240
HANDLE 2	£125	£125	£140
HANDLE 3	£70	£70	£70
HANDLE 4	£105	£140	£155
HANDLE 5	£75	£75	£85
HANDLE 6	£255	£255	£275
HANDLE 7	£120	£150	£160
	CNC pull (polished	hole only)	
PULL 1 Round	£85		
PULL 1 Oval	£85		
	Finger-pull		
PULL 2	£125	£115	£130
PULL 3	£125	£115	£95

AVALON



Example configuration

Glass type: Clear Hardware Finish: Matt Black (MBL) Profile: Profile 1 System: Track 1 Knob/handle/pull: Pull 3

Glass height: 2200mm Screen A width: 700mm Door A width: 600mm Screen B width: 700mm

Specified RRP inc VAT: £3,355.00

Technical information

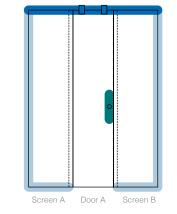
The following costs and information are based on a height of 2200mm. Anything in excess of this will require a price on application.


All screens and returns are supplied with profile 1 to the floor and wall(s) in a chrome finish.

All doors are supplied with the required seals.

We advise that the door is less than or equal to the width of the fixed screen that it slides behind.

All prices are RRP (inc VAT) and exclude delivery.





Drawings illustrate a Left-Hand opening.

1. Choose the size of each panel

Width per panel (up to)	100mm	200mm	300mm	400mm	500mm	600mm	700mm	800mm	900mm	1000mm
Screen A	£210	£260	£310	£365	£415	£470	£520	£570	£625	£675
Door A	£305	£355	£410	£460	£515	£565	£615	£670	£720	£775
Screen B	£210	£260	£310	£365	£415	£470	£520	£570	£625	£675

All screens, doors and returns are priced using clear glass. Refer to step 2 for alternative glass options.

All screens and returns are supplied with profile 1 to the floor and wall(s) in a chrome finish. Refer to step 5 for alternative profiles and finishes.

All doors are supplied with the required seals.

We advise that the door is less than or equal to the width of the fixed screen that it slides behind.

Pull 1, 2 or 3 is recommended in lieu of a handle on all sliding systems.

2. Choose your glass type

Refer to the pull-out back cover to view the price percentage uplift of alternative glass types.

3. Choose left-hand or right-hand configuration

Technical drawing shows left-hand configuration.

4. Choose your sliding system

Finishes					
	CH	BN	MBL		
	Sliding system				
Track 1	£1,515	£1,670	£1,655		
Track 2	£1,530	£1,510	£1,680		
Track 3	£2,070	£1,900	£2,040		







Track 3 (Minimum door width: 675mm)

5. Choose your profile

Finishes	СН	BN	MBL
		ers are priced with all we finishes and/or style y price uplift.	
PROFILE 1	inc	inc	inc
PROFILE 2	£240	£240	
PROFILE 3	£500	£610	£620
		per pair) Wall profiles s. See options and pri	
CLAMP 1	MP 1 £200 £240		£235
CLAMP 2	£250	£250	£305
CLAMP 5	£355	£370	£400
CLAMP 6	£435	£435	£350

Finishes			
	СН	BN	MBL
	Knobs		
KNOB 1	£50	£50	£50
KNOB 2	£55	£60	£60
KNOB 3	£40	£40	£50
KNOB 4	£65	£95	£80
KNOB 5	£135	£160	£160
	Handles		
HANDLE 1	£220	£220	£240
HANDLE 2	£125	£125	£140
HANDLE 3	£70	£70	£70
HANDLE 4	£105	£140	£155
HANDLE 5	£75	£75	£85
HANDLE 6	£255	£255	£275
HANDLE 7	£120	£150	£160
	CNC pull (polished	hole only)	
PULL 1 Round	£85		
PULL 1 Oval	£85		
	Finger-pull		
PULL 2	£125	£115	£130
PULL 3	£125	£115	£95

ECLIPSE



Example configuration

Glass type: Double Sided Low Iron Satin Hardware finish: Brushed Nickel (BN)
Profile: Profile 1 System: Track 2 Knob/handle/pull: Pull 2

Glass height: 2200mm Return A width: 900mm Screen A width: 700mm Door A width: 600mm

Specified RRP inc VAT: £4,839.00

Technical information

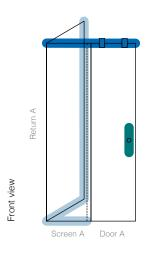
The following costs and information are based on a height of 2200mm. Anything in excess of this will require a price on application.


All screens and returns are supplied with profile 1 to the floor and wall(s) in a chrome finish.

All doors are supplied with the required seals.

We advise that the door is less than or equal to the width of the fixed screen that it slides behind.

All prices are RRP (inc VAT) and exclude delivery.





1. Choose the size of each panel

Width per panel (up to)	100mm	200mm	300mm	400mm	500mm	600mm	700mm	800mm	900mm	1000mm
Return A	£210	£260	£310	£365	£415	£470	£520	£570	£625	£675
Screen A	£210	£260	£310	£365	£415	£470	£520	£570	£625	£675
Door A	£305	£355	£410	£460	£515	£565	£615	£670	£720	£775

All screens, doors and returns are priced using clear glass. Refer to step 2 for alternative glass options.

All screens and returns are supplied with profile 1 to the floor and wall(s) in a chrome finish. Refer to step 5 for alternative profiles and finishes.

All doors are supplied with the required seals.

We advise that the door is less than or equal to the width of the fixed screen that it slides behind.

Pull 1, 2 or 3 is recommended in lieu of a handle on all sliding systems.

2. Choose your glass type

Refer to the pull-out back cover to view the price percentage uplift of alternative glass types.

3. Choose left-hand or right-hand configuration

Technical drawing shows left-hand configuration.

4. Choose your sliding system

Finishes					
	CH	BN	MBL		
	Sliding system				
Track 1	£1,375	£1,475	£1,465		
Track 2	£1,495	£1,475	£1,630		
Track 3	£2,365	£2,205	£2,405		







Track 3 (Minimum door width: 675mm)

5. Choose your profile

Finishes			
	CH	BN	MBL
		ers are priced with all we finishes and/or style price uplift.	
PROFILE 1	inc	inc	inc
PROFILE 2	£240	£240	
PROFILE 3	£250	£305	£310
		per pair) Wall profiles s. See options and pri	
CLAMP 1	£200	£240	£235
CLAMP 2	£250	£250	£305
CLAMP 5	£355	£370	£400
CLAMP 6	£435	£435	£350

Finishes			
	СН	BN	MBL
	Knobs		
KNOB 1	£50	£50	£50
KNOB 2	£55	£60	£60
KNOB 3	£40	£40	£50
KNOB 4	£65	£95	£80
KNOB 5	£135	£160	£160
	Handles		
HANDLE 1	£220	£220	£240
HANDLE 2	£125	£125	£140
HANDLE 3	£70	£70	£70
HANDLE 4	£105	£140	£155
HANDLE 5	£75	£75	£85
HANDLE 6	£255	£255	£275
HANDLE 7	£120	£150	£160
	CNC pull (polished	hole only)	
PULL 1 Round	£85		
PULL 1 Oval	£85		
	Finger-pull		
PULL 2	£125	£115	£130
PULL 3	£125	£115	£95

LUNA



Example configuration

Glass type: Low Iron Hardware finish: Matt Black (MBL) Profile: Profile 1 System: Track 3 Knob/handle/pull: Pull 3

Glass height: 2200mm Return A width: 800mm Screen A width: 700mm Door A width: 650mm Screen B width: 300mm

Specified RRP inc VAT: £4,912.25

Technical information

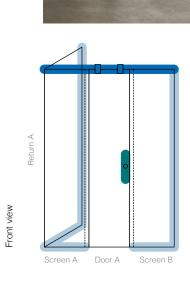
The following costs and information are based on a height of 2200mm. Anything in excess of this will require a price on application.


All screens and returns are supplied with profile 1 to the floor and wall(s) in a chrome finish.

All doors are supplied with the required seals.

We advise that the door is less than or equal to the width of the fixed screen that it slides behind.

All prices are RRP (inc VAT) and exclude delivery.





1. Choose the size of each panel

Width per panel (up to)	100mm	200mm	300mm	400mm	500mm	600mm	700mm	800mm	900mm	1000mm
Return A	£210	£260	£310	£365	£415	£470	£520	£570	£625	£675
Screen A	£210	£260	£310	£365	£415	£470	£520	£570	£625	£675
Door A	£305	£355	£410	£460	£515	£565	£615	£670	£720	£775
Screen B	£210	£260	£310	£365	£415	£470	£520	£570	£625	£675

All screens, doors and returns are priced using clear glass. Refer to step 2 for alternative glass options.

All screens and returns are supplied with profile 1 to the floor and wall(s) in a chrome finish. Refer to step 5 for alternative profiles and finishes.

All doors are supplied with the required seals.

We advise that the door is less than or equal to the width of the fixed screen that it slides behind.

Pull 1, 2 or 3 is recommended in lieu of a handle on all sliding systems.

2. Choose your glass type

Refer to the pull-out back cover to view the price percentage uplift of alternative glass types.


3. Choose left-hand or right-hand configuration

Technical drawing shows left-hand configuration.

4. Choose your sliding system

Finishes					
	СН	BN	MBL		
	Sliding system				
Track 1	£1,605	£1,740	£1,720		
Track 2	£1,565	£1,540	£1,710		
Track 3	£2,440	£2,290	£2,500		








5. Choose your profile

Finishes				
	CH	BN	MBL	
		ers are priced with all ye finishes and/or styl- y price uplift.		
PROFILE 1	inc	inc	inc	
PROFILE 2	£240	£240		
PROFILE 3	£500	£610	£620	
		oer pair) Wall profiles s. See options and pri		
CLAMP 1	£200	£240	£235	
CLAMP 2	£250	£250	£305	
CLAMP 5	£355	£370	£400	
CLAMP 6	£435	£435	£350	

Finishes			
	СН	BN	MBL
	Knobs		
KNOB 1	£50	£50	£50
KNOB 2	£55	£60	£60
KNOB 3	£40	£40	£50
KNOB 4	£65	£95	£80
KNOB 5	£135	£160	£160
	Handles		
HANDLE 1	£220	£220	£240
HANDLE 2	£125	£125	£140
HANDLE 3	£70	£70	£70
HANDLE 4	£105	£140	£155
HANDLE 5	£75	£75	£85
HANDLE 6	£255	£255	£275
HANDLE 7	£120	£150	£160
	CNC pull (polished	hole only)	
PULL 1 Round	£85		
PULL 1 Oval	£85		
	Finger-pull		
PULL 2	£125	£115	£130
PULL 3	£125	£115	£95

SOLARIS



Example configuration

Glass type: Low Iron Hardware finish: Matt Black (MBL) Profile: Profile 1 System: Track 1 Knob/handle/pull: Pull 2

Glass height: 2200mm Return A width: 900mm Screen A width: 700mm Door A width: 600mm Screen B width: 700mm Return B width: 900mm

Specified RRP inc VAT: £5,298.25

Technical information

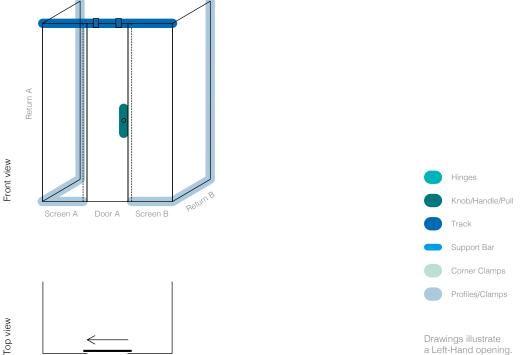
The following costs and information are based on a height of 2200mm. Anything in excess of this will require a price on application.

All screens and returns are supplied with profile 1 to the floor and wall(s) in a chrome finish.

All doors are supplied with the required seals.

We advise that the door is less than or equal to the width of the fixed screen that it slides behind.

All prices are RRP (inc VAT) and exclude delivery.



1. Choose the size of each panel

Width per panel (up to)	100mm	200mm	300mm	400mm	500mm	600mm	700mm	800mm	900mm	1000mm
Return A	£210	£260	£310	£365	£415	£470	£520	£570	£625	£675
Screen A	£210	£260	£310	£365	£415	£470	£520	£570	£625	£675
Door A	£305	£355	£410	£460	£515	£565	£615	£670	£720	£775
Screen B	£210	£260	£310	£365	£415	£470	£520	£570	£625	£675
Return B	£210	£260	£310	£365	£415	£470	£520	£570	£625	£675

All doors are supplied with the required seals.

We advise that the door is less than or equal to the width of the fixed screen that it slides behind.

All screens, doors and returns are

priced using clear glass. Refer to step 2 for alternative glass options. All screens and returns are supplied with profile 1 to the floor and wall(s) in a chrome finish. Refer to step 5 for alternative profiles and finishes.

Pull 1, 2 or 3 is recommended in lieu of a handle on all sliding systems.

2. Choose your glass type

Refer to the pull-out back cover to view the price percentage uplift of alternative glass types.

3. Choose left-hand or right-hand configuration

Technical drawing shows left-hand configuration.

4. Choose your sliding system

Finishes					
	CH	BN	MBL		
	Sliding system				
Track 1	£1,770	£1,900	£1,885		
Track 2	£1,670	£1,660	£1,835		
Track 3	£2,600	£2,495	£2,770		







Track 3 (Minimum door width: 675mm)

5. Choose your profile

Finishes			
	CH	BN	MBL
		ers are priced with all we finishes and/or styl y price uplift.	
PROFILE 1	inc	inc	inc
PROFILE 2	£240	£240	
PROFILE 3	£500	£610	£620
		per pair) Wall profiles s. See options and pr	
CLAMP 1	£200	£240	£235
CLAMP 2	£250	£250	£305
CLAMP 5	£355	£370	£400
CLAMP 6	£435	£435	£350

Finishes			
	CH	BN	MBL
	Knobs		
KNOB 1	£50	£50	£50
KNOB 2	£55	£60	£60
KNOB 3	£40	£40	£50
KNOB 4	£65	£95	£80
KNOB 5	£135	£160	£160
	Handles		
HANDLE 1	£220	£220	£240
HANDLE 2	£125	£125	£140
HANDLE 3	£70	£70	£70
HANDLE 4	£105	£140	£155
HANDLE 5	£75	£75	£85
HANDLE 6	£255	£255	£275
HANDLE 7	£120	£150	£160
	CNC pull (polished	hole only)	
PULL 1 Round	£85		
PULL 1 Oval	£85		
	Finger-pull		
PULL 2	£125	£115	£130
PULL 3	£125	£115	£95

ODYSSEY



Example configuration

Hardware finish: Chrome (CH) Profile: Profile 1 System: Track 2 Knob/handle/pull: Pull 3

Glass height: 2200mm Screen A width: 500mm Door A width: 450mm Door B width: 450mm Screen B width: 500mm

Specified RRP inc VAT: £5,109.00

Technical information

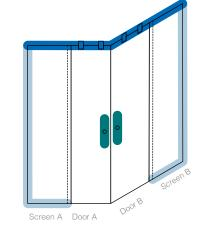
The following costs and information are based on a height of 2200mm.
Anything in excess of this will require a price on application.

All screens and returns are supplied with profile 1 to the floor and wall(s) in a chrome finish.

All doors are supplied with the required seals.

We advise that the door is less than or equal to the width of the fixed screen that it slides behind.

All prices are RRP (inc VAT) and exclude delivery.



Hinges Knob/Handle/Pull Support Bar Corner Clamps Profiles/Clamps

1. Choose the size of each panel

Width per panel (up to)	100mm	200mm	300mm	400mm	500mm	600mm	700mm	800mm	900mm	1000mm
Screen A	£210	£260	£310	£365	£415	£470	£520	£570	£625	£675
Door A	£305	£355	£410	£460	£515	£565	£615			
Door B	£305	£355	£410	£460	£515	£565	£615			
Screen B	£210	£260	£310	£365	£415	£470	£520	£570	£625	£675

All screens, doors and returns are priced using clear glass. Refer to step 2 for alternative glass options.

All screens and returns are supplied with profile 1 to the floor and wall(s) in a chrome finish. Refer to step 4 for alternative profiles and finishes.

All doors are supplied with the required seals.

We advise that the door is less than or equal to the width of the fixed screen that it slides behind.

Pull 1, 2 or 3 is recommended in lieu of a handle on all sliding systems.

2. Choose your glass type

Refer to the pull-out back cover to view the price percentage uplift of alternative glass types.

3. Choose your sliding system

Finishes			
	CH	BN	MBL
	Sliding system		
Track 1	£2,545	£2,755	£2,725
Track 2	£2,720	£2,615	£2,905
Track 1 (Maxim	num door width: 700mm		1
la constitution of			-
100	-91		7 10 10 10 10 10 10 10 10 10 10 10 10 10

Track 2 (Maximum door width: 700mm)

4. Choose your profile

Finishes	CH	BN	MBL				
	Profile Prism showers are priced with all necessary profiles in chrome. Alternative finishes and/or styles are detailed below alongside any price uplift.						
PROFILE 1	inc	inc	inc				
PROFILE 2	£240	£240					
PROFILE 3	£500	£610	£620				
Wall clamps (cost per pair) Wall profiles can be replaced with a pair of clamps. See options and price uplift below							
CLAMP 1	£200	£240	£235				
CLAMP 2	£250	£250	£305				
CLAMP 5	£355	£370	£400				
CLAMP 6	£435	£435	£350				

Finishes			
	СН	BN	MBL
	Knobs (cost per pa	nir)	
KNOB 1	£100	£100	£100
KNOB 2	£110	£120	£120
KNOB 3	£80	£80	£100
KNOB 4	£130	£190	£160
KNOB 5	£270	£320	£320
	Handles (cost per p	oair)	
HANDLE 1	£440	£440	£480
HANDLE 2	£250	£250	£280
HANDLE 3	£140	£140	£140
HANDLE 4	£210	£280	£310
HANDLE 5	£150	£150	£170
HANDLE 6	£510	£510	£550
HANDLE 7	£240	£300	£320
	CNC pull (polished	hole only) (cost per p	pair)
PULL 1 Round	£170		
PULL 1 Oval	£170		
	Finger-pull (cost pe	er pair)	
PULL 2	£250	£230	£260
PULL 3	£250	£230	£190

6mm Standard Mirror 10mm Lunaris T on Low Iron mall Ribbed / 6mm Small Ribbed. Anti-Slip Secret - Trust - Elegance dard Reeded / 6mm Standard Reeded 6mm Standard Mirror with ted Extra Clear/8mm Med. Fluted Extra Clear 7.5mm IG465 for Backlighting 6mm Antique Silver 6mm Bronze Mirror /6mm 3 9.5mm IG365 for Backlighting 6mm Masterling Texture 6mm Antique Bronze lown Double Sided Satin nti-Reflective DS/USmm Clarity Anti-Reflective DS / 10mm Scratch Resistant BP good Tint Float / 6mm Grey Tint Float 10mm Scratch Resistant 6mm Grey Mirror

GLASS OPTIONS

EASY CLEAN COATING

Every glass screen by Prism is coated with Easy Clean on the inside. Prism Easy Clean protection is an antimicrobial spray applied at the end of the manufacturing process, to create an invisible coating that makes the shower screen water repellent to reduce cleaning and maintenance.

The coating minimises the build-up of limescale and other water related build-up, by applying a hydrophobic surface to the glass encouraging water to run straight in to the tray. The result is shower screens that are easy to clean and maintain, looking at their best by simply wiping aways excess water after every shower with a soft damp cloth.

- Cuts cleaning time glass stays cleaner for longer
- Superior protection against limescale
- Repels both water and oil based stains
- Once only application (in accordance with our cleaning and maintenance guidelines)
- Helps reduce the need for chemical cleaners
- Seals etched/satin surfaces




ALTERNATIVE GLASS OPTIONS

If you have a particular shower image/finish in mind that can not be replicated using one of the Prism 8 types of glass, it is likely that Mega Glass will be able to help with its stock holding of over 75 types of glass, most of which is suitable for showers (please email info@megaglass.co.uk to discuss further)



Graduated privacy etching: gradient and finish point can be specified



Laminated glass using either mesh, fabric or digitally printed interlayer

FRAME OPTIONS

For a bold and striking statement

FRAME

Beyond the frameless offerings throughout the brochure, all screen and bath combinations are available with a stylish 20mm frame. Available in four popular finishes, frames offer continued flexibility to match other hardware and ensure design aesthetic is fulfilled from vision to reality. If our framed option is chosen, glass thickness will be reduced to 8mm to accommodate the required hardware.



UNDERFRAME OPTION

Designed with practicality in mind, Prism's underframe option provides a non-intrusive leak-proof barrier beneath the shower door. Our underframe option can be added to all shower screen combinations in four finishes: Chrome, Brushed Nickel, Matt Black and Polished Brass.



CRITTAL STYLE

Prism is delighted to offer a selection of bespoke, shower screens and bath screens in this on trend style, all hand crafted in our UK Factory.

Crittal styles are reminiscent of that of the historical Art Deco and Modernist movements of the early 20th Century. This decorative style is incredibly popular and exudes elegance, whether you are trying to achieve a traditional or contemporary feel to your bathroom.

With its clean lines and sleek, industrial aesthetics, Prism's slim profiles offer a strikingly bold, yet minimalist look, creating a real wow factor, one that will no doubt stand the test of time.

Our slim crittal style profiles are 20mm.

If our crittal style option is chosen, glass thickness will be reduced to 8mm to accommodate the required hardware.



ASSOCIATED COSTS

Underframe and crittal style costs

Finishes			•	
	CH	BN	MBL	BR
Part				
Underframe	£55	£75	£80	£125
Frame Cost per panel	£255	£240	£250	£280
Crittal style bars Cost per panel	NA	NA	£140	NA

If our framed option is chosen, glass thickness will be reduced to 8mm to accommodate the required hardware

If crittal style bars are chosen, add the cost of the bars and frame together




OTHER PRODUCTS

Why not complete the look with the following bespoke products, available from our UK factory.

CLADDING

Our glass cladding is a great design option to replace more traditional tiles or stone, creating a fresh contemporary space that compliments glass screens. Sheets of glass are cut to bespoke shapes and sizes and fixed to walls to create large panel surrounds for shower spaces, eliminating discolouration of conventional grout lines. Glass wall cladding is quick to measure and easy to install. Limescale, cleaning and maintenance are all reduced when protected with Prism Easy Clean Coating. Cladding offers versatility in finish, from any backpainted colour to digitally printed image, on either satin or gloss.



SCRATCH RESISTANT GLASS

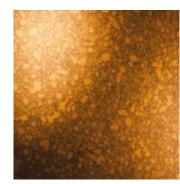
Manufactured using optically clear low iron glass, our scratch resistant product is non-porous and provides a fantastic alternative for worktops and vanities. Not only do they look stunning, but they are also extremely strong (MOHs 6 comparable to granite), hard wearing and hygienic. The versatility of the scratch resistant coating combined with a wide range of colour and printed options make them suitable for high-use, functional areas both commercially and domestically.



MIRRORS/ANTIQUE MIRRORS

A fully comprehensive range of mirrors are held in stock at our factory: Silver, Low Iron, Bronze, Grey, Green, Classic Gold & Rose Gold. The Mega Glass Colour Reflect range offers colour options to suit any taste – you choose the colour, we reflect it on glass. In addition to our contemporary finishes, we offer a range of antique mirrors in colour tones of silver, gold, grey and bronze. All mirrors can be backed with demister pads, either 12v/24v or 230v.





BESPOKE LED MIRRORS

Our LED back-lit mirrors offer flexibility in design and are customisable to any shape and size. Electrics are wired in to either a light switch of smart home management system, whilst luminosity can be tailored to either a warm or cold light.



GLASS RADIATORS

For a cutting-edge aesthetic, our glass fronted radiators can be plumbed in or converted to electric power. Four standard sizes are available, we can also produce to a wider range on request. The glass fronts are fully customisable by back-painting in any colour or printed with an image. Alternatively, choose any of our mirror finishes to add practicality and style to any size space. Towel bars are available for additional functionality.



FRAMED MIRRORS

Custom made to meet design intent, we produce a range of fully customisable framed mirrors available with or without LEDs. With options available to suit square, circular and shaped mirrors, our frames can be colour coated to blend with the area seamlessly and apply the perfect finishing touch.



PRISM SHOWER SYSTEMS GUARANTEE

All shower screens manufactured by Prism are guaranteed for 10 years from the date of the purchase against manufacturing defects for all glass and components, with the exception of plastic/rubber seals and gaskets.

This guarantee is only valid within the UK and is available to the original purchaser only. This guarantee is non-transferable.

If after inspection the glass and/or components are deemed to be defective, Prism will, at our discretion, either repair or replace any part of the item originally purchased. This shall constitute our sole obligation covered by the guarantee.

The responsibility for disconnecting, removing, reconnecting and reinstalling any services, in the immediate area of installation and/or any costs incurred by so-doing, lies exclusively with the customer.

Under no circumstances will Prism be liable for:

Any item that has been modified

Any item that has been subjected to accidental damage, normal wear and tear, willful neglect or that has failed as a result of incorrect maintenance installation (by others)

Any compensation payments for the loss of use of the product or any consequential loss of any kind or any other associated cost

Water escaping from the shower. No shower is an aquarium so we cannot guarantee that the glass screens will create a watertight seal. However, a properly designed shower with the right seals will prevent most water from 'leaking out' so long as:

- The water is directed down towards the gully and not directly at the glass or hinges
- 2. The gully is suitable for the shower pressure
- 3. The gully is kept clear of waste build-up

Appropriate care must be taken when cleaning glass (including glass that has been treated with Prism Easy Clean coating) as the use of abrasive cleaner may damage the specialist surface protection.

This guarantee is in addition to and does not affect your statutory rights.

Please refer to our T&C's which are available upon request.

SUSTAINABILITY

At Prism, 95% of our glass waste is recycled through SGGUK, resulting in a reduction of 3.75 tonnes of CO₂ going into the atmosphere and prevention of 12.5 tonnes of cullet going to landfill every month. Working with Saint Gobain, Mega Glass is contributing toward Saint Gobain's goals of using 50% cullet in their manufacture of glass by 2025 and having net zero carbon emissions by 2050.

25% of the Prism fleet of delivery vehicles are fully electric and the intention is for this to be a minimum of 50% by the end of 2023.

All our glass is purchased through reputable manufacturers and comes with ISO 14001 Environmental management certification and/or Environmental Product Declaration and/or cradle-to-grave certification.

We deliver over 60% of glass manufactured using our in-house fleet of vans. Our fleet is fully FORs accredited so ensuring efficiency of fuel consumption, lack of engine idling, driving at optimum speed for fuel efficiency etc are part of our modus operandi.

We proactively promote environmentally responsible purchasing where possible.

ACCREDITATIONS

Mega Glass/Prism is ISO 9001 accredited and working towards ISO 14001.

Mega Glass/Prism is accredited by CEN to produce toughened glass in compliance with BSEN 12150. CEN mark number 3394T.
















All Prism products are manufactured in the UK at the production facility of Mega Glass Ltd. Prism shower spaces feature 10mm (except reeded which is 8mm) toughened safety glass tested to BS EN 12150 (CEN mark number 3394T) and have been treated with Prism Easy Clean coating.

All Prism Systems

- Are manufactured in the UK at the Mega Glass Ltd factory
- Are manufactured using 8mm and 10mm toughened safety glass (in conformity with BS EN 12150)
- Are manufactured with our Prism Easy Clean protective coating applied
- Should be installed to well ventilated areas to minimise the build up of steam to help reduce the build up of mineral deposits and limescale. Where there is a build up of steam, glass should be cleaned in accordance with our cleaning and maintenance information
- Are subject to variation to the visuals in this brochure. Depictions are indicative only
 and may physically appear differently. It is advisable to request a sample of the finish
 prior to placing an order
- Are subject to colour variation between batches of glass ordered at different times
- Are supplied with some hardware that requires the end user to cut down on site. Where hardware is cut to size on site the raw colour of the metal will be visible on the edge:
 - o Seals
 - o Profiles
 - o Stabilising bars
 - o Sliding door tracks
- Are subject to rules that can, in cases, determine hardware required:
 - A support bar is required to any screen or return that exceeds 700mm width and/ or hinges a door
 - o A ceiling clamp can be used if the glass finishes 35-45mm from the ceiling
- All ceiling clamps and support bars should be installed 100mm from the edge furthest from the wall or closest to the door
- Will, where a satin or textured glass type is selected, always be manufacture with the textured and satin faces as the outside face of the glass unless otherwise requested and confirmed in writing
- Will have all hinge cut-outs positioned 300mm from the top and 300mm from the bottom (to centre of cut outs) unless otherwise requested and confirmed in writing
- Will have all handles, knobs and pulls positioned 1000mm from the bottom of the glass and 100mm from the edge of the glass (to the centre of the handles, knobs and pulls) unless otherwise requested and confirmed in writing. Where a horizontal door handle is selected, the handle will be centred across the width of the glass, unless otherwise requested and confirmed in writing
- Will have all clamps positioned to run in line with hinges unless otherwise requested and confirmed in writing
- Are manufactured in accordance with Prism's standard terms & conditions and tolerances (available on request)

Water Retentio

- When installed correctly, water egress will be minimal. Some level of water egress is to be
 expected with all frameless shower systems, particularly at points whereby seals meet as well
 as where hinges are positioned. To minimise water egress:
 - o Ensure seals are installed firmly and correctly at all times
 - o Ensure the shower head is not directed at the screen itself, or the hardware. Areas with only a fixed screen may allow water spray to pass beyond the glass. This depends largely on the position and power of the shower head
 - o Consider using our Underframe option (at the point of order i.e. cannot be added once the order has been placed)
 - We advise suitable water proofing to be installed outside of the shower area to best mitigate moisture damage occurring should any water escape

Shower Screens

- We recommend that seals do not run in line with the shower head(s) i.e. water should not fall
 in line with the seal
- Are approved for use with power showers, where installed correctly

Bath Screens

- Are not designed to fit baths with steeped fronts, integral soap dishes, headrests, roll top
 designs or those with handles sitting above the top of the bath. If they are installed in this
 setting, this may affect the performance of the screen
- Designs with a door are to be opened outward from the bath. Inward opening bath screens need appropriate space to move. Care must be given to position the taps in the bath, to ensure that sufficient space is left to fold the screen flat
- Are most suitable for use with standard pressure showers. They are not recommended for use with power showers
- We recommend that seals are not positioned in line with the shower head(s) i.e. water should not fall in line with the seal

Hardware

- Finishes in this brochure are indicative only and may physically appear differently.
 All hardware is displayed by colour shown in the catalogue as accurately as possible within the limits of the printing process. It is advisable to request a sample of the finish prior to placing an order
- Colour variation can occur between hardware due to their difference in base metals
- Where a finish is described, it does not imply the use of precious or valuable materials.
 All materials are described by colour shown in the catalogue, as accurately as possible within the limits of the printing process. Please ask to see our component finishes and plass in person
- We follow a policy of continuous improvement and product design. Therefore, we reserve the right to change product information and prices without notice

When measuring for a Prism shower system

- Ensure the floors and walls are tiled and the shower tray is installed. Any dimensions
 received by Prism assume that the area is in a finished state. It is the sole responsibility
 of the purchaser for ensuring suitability of the substrate
- Overall opening dimensions should be supplied to Prism in writing:
 - o Prism will make the necessary deduction to manufacture from
 - It is presumed all measurements are taken from outside the shower area looking in unless otherwise stated and confirmed in writing

When installing a Prism shower system

- Take care to ensure installation is carried out properly and safely. Installation instructions
- Ensure that the area is suitable and prepared for the installation. The base should be level
 across the whole length. All walls should be level and plumb and suitable for installation:
- across the whole length. All walls should be level and plumb and suitable for installation:
 Be aware that 10mm glass weighs 25kg/m2 and 8mm glass weighs 20kg/m2.
 Hinges, profiles and support bars must be safety installed to appropriate surfaces.
 This is particularly important where a door will be hinged from a wall
 - It is the installers responsibility to ensure that there is a minimum of an 18mm ply substrate (or equivalent) when fixing hinges, profiles, clamps and support bars
 - o When installing to stud walls, timber supports (pattresses) should be located behind the fixing points. These should be fitted where the hinges, profiles, clamps or support bars are fixed directly to the wall. The exact placement will be governed by the overall height of the shower system. All stud walls must be structurally sound and movement free.
- Consideration should be given to potential deferred damage to items beneath a tile when
 profiles are being fitted to walls and floors:
 - o When fixing through a tile, it is essential that there is a full bed of adhesive between the tile and the substrate. Without this the tile is likely to crack as the fixing point is drilled through the tile to grab the timber behind
- Consideration should be given to how other bathroom items are to be installed in the same
 area (towel rails, radiators, basins, extractor fans, WC etc.,) which could impact on the future
 operation of your shower. Particular attention must be given to ensure that the door swing
 does not clash with any ironmongery
- It is recommended that the slope or fall is always planned to run directly away from the shower door. Any flat area by the door will reduce the efficiency of the seals and can cause the shower system to leak
- Care must be taken when choosing wall finishes. Where a shower door closes directly to
 the wall, it will close to a translucent seal. All shower systems are supplied with a seal to be
 applied to both vertical edges, as well as long the bottom edge, including a soft bubble seal
 that will compress against the wall (where necessary):
 - Gaps between the tiles for grout may act as a path, through which water can escape, as can the breaks in the seal for hinges. Prism will not be held responsible for leakages as described

Cleaning & Maintenance

- Gloss face glass:
 - o Glass to be wiped with a clean, lint-free cloth to remove excess dust
 - Glass cleaner (can be purchased via Prism) to be applied across the whole face of the glass
 - Using a new lint-free cloth, wipe in circular motions being careful not to apply excessive pressure
 - The more uniform the wet surface, the lower the chances of stains and/or dirt remaining
 - o Using a new lint-free cloth, wipe in circular motions until dry
 - o Should any stains and/or dirt remain, repeat the glass cleaning process
 - o If stains and/or dirt are still present, please contact Prism
 - Never use cleaning agents that are highly acidic or alkaline. These abrade the glass surface
 - o Never use cleaning agents containing hydrofluoric acid, fluorine, chlorine or ammonia. These can damage the decorative coating and/or surface of the glass
 - Satin and/or sandblasted face glass
 - o Glass to be wiped with a clean, lint-free cloth to remove excess dust
 - o Elbow Grease to be applied across the whole face of the glass (can be purchased at all major supermarkets):
 - Using a new lint-free cloth, wipe in circular motions being careful not to apply excessive pressure
 - Glass must be cleaned uniformly over the whole surface
 - Using a new lint-free cloth, wipe in circular motions until dry
 - o Never use abrasive cleaners or strong alkalis on the satin/sandblasted surface
 - o Never use razor blades, wire wool or similar
 - Damage of satin/sandblasted surface from silicone or similar materials are usually irreversible
 - Satin/sandblasted surfaces should always be wet cleaned on the entire surface; never perform soot cleaning



SHOWERS, CREATED BY YOU, MADE BY US

