# Inspire

Elevate Spaces with Grestec Premium Architectural Tiles





www.grestec.co.uk 03451302241 sales@grestec.co.uk



#### Welcome to Inspire Magazine

In this edition, we showcase eight of our newest tile ranges, launched at this year's Surface Design Show. With a strong emphasis on achieving a PTV of 36+ for floors to meet updated British Standards, each collection draws inspiration from the latest interior design trends. These ranges feature stone-effect textures, marble finishes, artisanal craftsmanship, and pre-scored tile designs.



## Contents

Over 36 PTV with Grestec	04
Splendor	06
Tarant	12
Sym 2.0	18
Woodhaven	24
Whispered Hues	30
Terrosa	36
Twin	40
Ridgepoint	44



#### Over 36 PTV with Grestec: Meeting New Slip Resistance Regulations


#### - Simplifying Safe Commercial Design with Grestec Tiles

In commercial design, safety has always been a priority. With updated regulations introducing more stringent slip resistance requirements, all commercial buildings must now use flooring with a slip resistance of over 36 PTV. This presents a new challenge for designers and specifiers: achieving a balance between compliance, functionality, and aesthetics while adhering to the highest safety standards.

At Grestec Tiles, we understand the complexities of navigating evolving safety standards while delivering innovative and visually striking spaces. Thats why from 2025, all our floor tile ranges will be designed to meet or exceed the 36 PTV slip resistance threshold. Our extensive range is rigorously tested to ensure compliance with industry standards, giving our clients confidence and peace of mind for their commercial projects Whether you're designing for retail, hospitality, healthcare, or education, our collections provide compliant solutions without compromising on style.

#### - Why Slip Resistance Matters?

Slip resistance is more than just a safety checkbox; it's about protecting people and minimising liability. A floor with adequate slip resistance reduces the risk of accidents, ensuring spaces are safer for staff, clients, and visitors. By implementing over 36 PTV flooring across your commercial projects, you're future-proofing your design and adhering to mandatory standards.



#### - The Grestec Advantage

Navigating compliance can be daunting, but Grestec Tiles takes the guesswork out of the equation. Here's how we've evolved to make it easier for you:

- 1. Guaranteed Compliance: For 2025, every floor tile in our range now meets or exceeds 36 PTV slip resistance, so you can specify with confidence.
- 2. Extensive Options: We believe safety shouldn't limit creativity. Our collections include a wide array of colours, textures, and finishes, ensuring you can achieve the desired aesthetic without compromising on performance.
- 3. Expert Support: Our experienced team is on hand to assist with product selection, technical advice, and design inspiration, streamlining your project from start to finish.
- 4. Sustainability First: Many of our tiles are manufactured with sustainability in mind, combining eco-friendly production with robust performance to meet the needs of modern construction.

#### - A Solution for Every Space

From busy hotel receptions to bustling office corridors, every commercial environment presents unique challenges. Grestec Tiles offers tailored solutions that address the specific demands of each space while ensuring compliance with safety regulations. Our collections have been meticulously tested and designed to perform in the most demanding environments.

#### - Your Partner in Safe Design

By choosing Grestec Tiles, you're not just ensuring compliance—you're investing in quality, durability, and innovative design. Our commitment to over 36 PTV flooring simplifies the specifying process, empowering you to create commercial spaces that are as safe as they are beautiful.

Let Grestec Tiles help you bring your vision to life while meeting the latest safety standards. Explore the tile options featured in this booklet and see how we make safe commercial design simple and effective.

For further information, contact our team or visit www.grestec.co.uk.







### Splendor

Splendor reimagines the beauty of limestone, capturing its natural textures and subtle colours—ranging from warm white to rich ivory and rugged stone tones. Splendor porcelain stoneware delivers an exceptionally expressive surface: smooth to the touch, with uniform hues, intricate relief details and a PTV rating exceeding 36.







## Splendor











ICCD47988

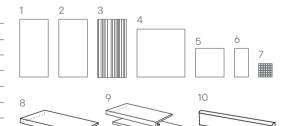
ICCD47989

ICCD47990

ICCD47991

ICCD47992

	Sizes (mm)	>  <	Finishes	
1	600x1200	8.8mm	NAT R10   ≥36PTV	-
2	600x1200 THK	20mm	-	THK R11   ≥42 PTV
3	600x1200 3D stripes	8.8mm	NAT R10   ≥36PTV	-
4	1000x1000	8.8mm	NAT R10   ≥36PTV	-
5	600x600	8.8mm	NAT R10   ≥36PTV	-
6	300x600	8.8mm	NAT R10   ≥36PTV	-
7	50x50 MOS on 300x300	8.8mm	NAT R10   ≥36PTV	-
8	330x1200 ST	8.8mm	NAT R10   ≥36PTV	-
9	330x1200 ST L + R	8.8mm	NAT R10   ≥36PTV	-
10	70x1000 / 70x600 SK	8.8mm	NAT R10   ≥36PTV	-



LRV and PTV values can vary batch to batch, please contact for advice. PTV values refer to Slider 96 Shod – Wet (unless stated). Swatch colours may vary, samples should be requested.




Collection: Splendor | Material: Porcelain | Appearance: Limestone ≥36PTV | Application: Walls and floors



Above Wall: Splendor ICCD47990 Floor: Splendor ICCD47990

Right Floor: Splendor ICCD47992THK









#### **Tarant**

Tarant draws inspiration from the finest marbles, showcasing textures and veining characteristic of the natural stone. It seamlessly blends technology with aesthetics to produce flawless surfaces, perfect for contemporary architecture and design, adding a touch of elegance and prestige.





Collection: Tarant | Material: Porcelain | Appearance: Marble ≥36PTV | Application: Walls and floors



## **Tarant**





FVBH50030 FVBH50030POL FVBH50030HONED FVBH50030BRU

FVBH50033 FVBH50033POL FVBH50033HONED

FVBH50034 FVBH50034POL FVBH50034HONED



FVBH50035 FVBH50035POL FVBH50035HONED FVBH50035BRU



FVBH50036 FVBH50036POL FVBH50038POL FVBH50036HONED FVBH50036BRU

FVBH50038



≥36

FVBH52403 FVBH52403POL



FVBH50042 FVBH50042POL FVBH50042HONED FVBH50042BRU



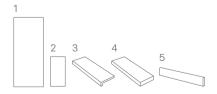
FVBH50045 FVBH50045POL FVBH50039

FVBH50039POL



FVBH52421 FVBH52421POL

Sizes (mm) >||< Finishes 1200x2780 POL HONED 1 6mm BRU 2 600x1200 NAT R10/B | ≥36PTV 6mm POL 3 NAT R10/B | ≥36PTV 330x1200x50 ST 6mm POL 4 330x1200x50 ST CORNER 6mm NAT R10/B | ≥36PTV POL \_ 5 80x1200 SK NAT R10/B | ≥36PTV POL 6mm



LRV and PTV values can vary batch to batch, please contact for advice. PTV values refer to Slider 96 Shod - Wet (unless stated). Swatch colours may vary, samples should be requested.

Collection: Tarant | Material: Porcelain | Appearance: Marble ≥36PTV | Application: Walls and floors



Above Wall: Cammock FVCB52414T1 Floor: Tarant FVBH50034

Right Wall: Tarant FVBH50042 Floor: Tarant FVBH50042







### Sym 2.0

Sym 2.0 offers endless possibilities for creative customisation and distinctive designs. The collection includes ten carefully crafted patterns, all featuring a natural ≥36PTV finish, ensuring both durability and style.







# Sym 2.0

















BMCB52110

BMCB52111

BMCB52113

BMCB52114

BMCB52115


BMCB52117





BMCB52118

BMCB52119



1 200x200	8.2mm	NAT R10   ≥36PTV
-----------	-------	------------------

LRV and PTV values can vary batch to batch, please contact for advice. PTV values refer to Slider 96 Shod - Wet (unless stated). Swatch colours may vary, samples should be requested.

Collection: Sym 2.0 | Material: Porcelain | Appearance: Pattern ≥36PTV | Application: Walls and floors



Above Floor: Sym 2.0 BMCB52110 BMCB52111 BMCB52118

Right Floor: Sym 2.0 BMCB52111 BMCB52114





Collection: Woodhaven | Material: Porcelain | Appearance: Timber ≥36PTV | Application: Walls and floors





#### Woodhaven

Woodhaven, available in a 48×450mm plank format, is a perfect choice for those seeking the natural beauty of wood combined with the durability of porcelain stoneware. This collection, inspired by the essence of oak, comes in six sophisticated colour variants that enhance its authentic wooden charm.







Collection: Woodhaven | Material: Porcelain | Appearance: Timber ≥36PTV | Application: Walls and floors



### Woodhaven













#### TTDB54710

TTDB54711

TTDB54712

TTDB54713

TTDB54714

TTDB54715

	Sizes (mm)	>!!<	Finishes	
L				
Г				

	Sizes (mm)	>  <	Finishes
1	48x450	9.5mm	NAT R10   ≥36PTV

LRV and PTV values can vary batch to batch, please contact for advice. PTV values refer to Slider 96 Shod – Wet (unless stated). Swatch colours may vary, samples should be requested.



Collection: Woodhaven | Material: Porcelain | Appearance: Timber ≥36PTV | Application: Walls and floors

Above Floor: Woodhaven TTDB54713

Right Floor: Woodhaven TTDB54711









### **Whispered Hues**

Whispered Hues introduces relief tiles designed with elongated, pre-cut strips on 150x300mm ceramic. These tiles create a seamless visual effect of continuous lines when grouted. Offered in six colours with a glossy finish.







### **Whispered Hues**







EWDC55602



EWDC55603



EWDC55604



EWDC55600

1

	Sizes (mm)	>  <	Finishes	
1	150x300	8.8mm	Gloss	

LRV and PTV values can vary batch to batch, please contact for advice. PTV values refer to Slider 96 Shod – Wet (unless stated). Swatch colours may vary, samples should be requested.

Collection: Whispered Hues | Material: Ceramic | Appearance: Pre-cut/scored | Application: Walls




Above Wall: Whispered Hues EWDC55601 EWDC55603

Right Bar front: Whispered Hues EWDC55604





#### Collection: Terrosa | Material: Ceramic | Appearance: Pre-cut/scored | Application: Walls





### Terrosa

Terrosa presents a range of earthy ceramic wall tiles, designed to bring natural warmth and understated elegance to interiors. Featuring a smooth matt finish, these tiles exude a soft, contemporary charm, perfect for creating serene and grounded spaces.





#### Collection: Terrosa | Material: Ceramic | Appearance: Pre-cut/scored | Application: Walls




Inspire | 38

### Terrosa



SCDC47157

SCDC47158



	Sizes (mm)	>  <	Finishes
1	100x100 PRESCORED on 200x200	7.8mm	Matt
2	50x200 PRESCORED on 200x200	7.8mm	Matt
3	25x200 PRESCORED on 200x200	7.8mm	Matt
4	75x300	8.4mm	Matt

LRV and PTV values can vary batch to batch, please contact for advice. PTV values refer to Slider 96 Shod – Wet (unless stated). Swatch colours may vary, samples should be requested.



Inspire | 40



## Twin

Twin ceramic wall tiles showcase a captivating undulating surface, inspired by a handcrafted aesthetic that adds depth and character to any interior. Designed in a practical 25x100 or 100x100mm layout on a 200x200mm prescored format, these tiles offer both style and versatility.





#### Collection: Twin | Material: Ceramic | Appearance: Pre-cut/scored | Application: Walls



## Twin

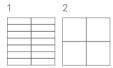
#### Gloss



Matt



SCDG47200 SCDG47201



	Sizes (mm)	>  <	Finis	hes
1	25x100 PRESCORED on 200x200	7.8mm	Gloss	Matt
2	100x100 PRESCORED on 200x200	7.8mm	Gloss	Matt

LRV and PTV values can vary batch to batch, please contact for advice. PTV values refer to Slider 96 Shod – Wet (unless stated). Swatch colours may vary, samples should be requested.

Collection: Twin | Material: Ceramic | Appearance: Pre-cut/scored | Application: Walls





### Ridgepoint

Ridgepoint transforms architectural spaces with its innovative 3D micro-structure that create light-reflecting textures, adding depth and dimension to surfaces. Featuring 25x100mm tiles prescored on 200x200mm sheets, Ridgepoint offers versatility and ease of installation.







# Ridgepoint

1



	Sizes (mm)	>  <	Finishes
1	25x100 PRESCORED on 200x200	7.8mm	Gloss

LRV and PTV values can vary batch to batch, please contact for advice. PTV values refer to Slider 96 Shod – Wet (unless stated). Swatch colours may vary, samples should be requested.

T: 0345 130 2241 E: sales@grestec.co.uk W: www.grestec.co.uk

Office: Unit 4-6 Marley Farm Business Estate, Headcorn Road, Smarden, Kent TN27 8PJ

**Grestec Studio 329:** Unit 329, Business Design Centre, 52 Upper Street, Islington, London, N1 0QH (By appointment only)

Grestec Material Source Studio, Glasgow: 180 W George Street Glasgow G2 2NR (Un-manned: Walk-ins or request an appointment



