



Beta Climbing Designs has been designing and manufacturing high quality climbing and remote access equipment for over 20 years.

Our in-house design and production workshop, based in Sheffield UK, enables us to constantly innovate our range of products. This also allows us to offer custom work for clients who have specific needs.

We are a committed team that shares a passion for climbing and quality equipment. All our products are designed and made by climbers who have a wealth of knowledge and experience in both climbing and high access scenarios, to create optimal equipment. These unique products have benefitted climbers as well as operatives in rescue,


telecommunications, utilities, tactical and arbor industries worldwide.

Our designs are both functional and effective, creating a safer environment for the specialist user. The initial specialist design that Beta Climbing Designs created has been continuously improved. Our considerable experience in design and manufacturing has enabled us to become the global market leaders in remote reach solutions.

We always try our best to meet our customers' expectations and greatly value all support and feedback to develop customer based initiatives for innovation and safety in the remote reach sector.







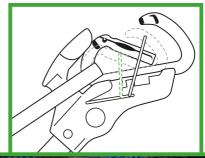




Designed for smooth and efficient remote clipping of fixed anchors.

- Our newest model EVO CLIMB has been designed with climbing in mind
- Specifically enhanced pole design to prevent spinning with secure flip lock mechanisms and a stiffer, more durable build quality
- A dual positioned sprung gate trap to securely retain karabiners and maximise a smooth clipping action
- Compatible with a wide range of snap gate karabiners – both solid and wire gate
- Ergonomically angled head to easily access bolt hangers in difficult clipping situations

- Capacity for lasso clipping and quickdraw removal
- Integral hooking feature for rope retrieval
- Clips to harness for 'bolt-to-bolting'
- The Compact, Standard and long is not recommended for lead climbing.



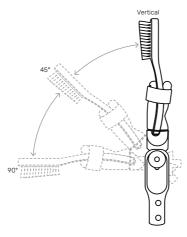






Brush responsibly

Designed to clean out-of-reach holds, brushing away dirt, dust and excess chalk.



- Compresses to 86cm to fit inside most standard bouldering mats
- BCD brush is supplied with each BrushStick for optimal brushing performance
- Designed to be compatible with a range of current bouldering brushes
- Head angle is easily adjusted and securely locked to 3 positions -vertical, 45 & 90 degrees.

BETA Brush



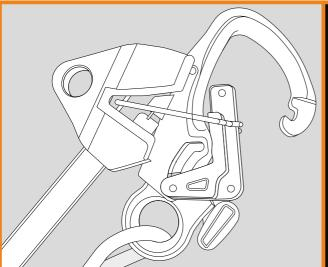




Designed for remote reach access for rescue and working at height.


- Channelled pole sections designed to reduce flex and twist
- Double internal pole collar for added stiffness
- External pole section locking mechanism
- Protective vinyl end cap

- Six section flip lock, terminating at 15mm diameter for additional strength
- 2.7mm stainless steel gate trap
- Nylon 6 orange head
- Designed specifically for use with EN 362 triple locking/ double action and captive eye karabiners.









Pro Pole

Specifically designed adjustable fliplock mechanism.

- 1mm extruded aluminium pole section
- Anodised black
- Adjustable external flip lock
- Channelled pole section reduces flex and twist

- Protective vinyl end cap
- Fitted with a bonded and pinned screw fitting, compatible with all Pro Modular Heads.

Access Pro Pole Range

Pro Pole Standard

Compacted = 63cm (extends to 310cm) Weight 520g

Pro Pole Long

Compacted = 100cm (extends to 542cm) Weight 820g

Pro pole Extreme

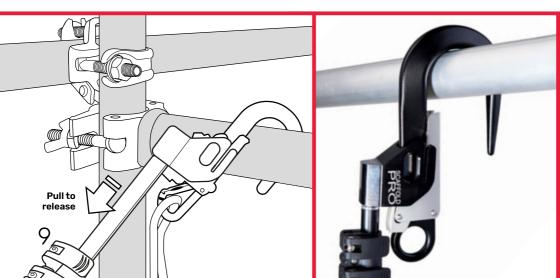
Compacted = 183cm (extends to 800cm) Weight 1.75kg



Scaffold Pro Head

Works with our 3 sizes of modular pole - all round solution for working at height.

- Designed for large aluminium double action flanged scaffold hooks e.g. IKAR no. IK V03
- Modular and compatible with all Pro Reach Poles
- Machined from marine grade 5083 aluminium
- Harness clip compatible
- Colour anodising is non conductive, non corrosive and wear resistant.

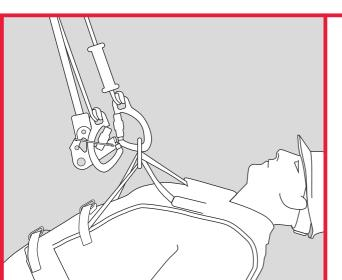




Access Pro Head

Designed to work with our 3 sizes of modular pole - all round solution for working at height.

- Designed to work with EN362 3-way Twist Lock and 2-way Trigger Lock Karabiners, with or without captive eyes stropped and double action
- Modular and compatible with all Pro Reach Poles
- Machined from Marine Grade 5083 Aluminium
- Can be clipped to a harness
- Integrated stainless steel tempered gate trap
- Colour anodising is non conductive, non corrosive and wear resistant.








Access Pro Threader

Designed for Utilities, Arbour, Tactical, Rigging, Fire & Rescue and Technical rescue.

- For working at height where a rope needs to be threaded over a beam
- Head design is compatible with all 3 pro poles
- Gate open aperture 65mm
- Manufactured from Stainless steel, Nylon and Marine grade Aluminium
- Can be clipped to a harness
- Patent pending.







Access Carry bag

Designed to carry and protect the beta access poles.

- Vinyl bag edged with black nylon tape
- Available in orange or fluorescent green
- Logo and max extension details screen printed in black
- Black vinyl on reverse side

- Fastex buckle to secure bag closed
- Shoulder strap for easy carrying (25mm webbing)
- Hang point to attach to a harness






Stash Bag

Perfect for the climbing gyms/gear organising/cragsacs.

- Compressible roll top
- Bag for life
- Internal key/wallet clip
- 20 Ltr capacity
- Over the shoulder or inside your bouldering mat













Distributors

At the heart of our operation at Beta Climbing Designs is our international distributors with representation in over 30 countries.

Our partners support has helped to establish us as the world leader in remote reach solutions.

Australia Intertrek Pty Ltd

Belgium Axis Round Edges

Brazil Hi Tec Enterprises

Bulgaria Vertical World

Canada Technical Access

Group

Croatia Igloo Sport

Chile Hi Tec Enterprises Trango

Cyprus Lella Kentonis Investment

Czech Republic Singing Rock

Denmark Gubbies - Sensing Climbing

Finland Aalto Group Oy **France** Amwear

Greece MV Trade (Kalymnos)

Germany Aliens

Hong Kong Altisafe

Ireland Beta Outdoor Sports

Hal Corp Italy LDR

India

Mexico Hi Tec Enterprises

Norway XC Sports

Poland

Netherlands Axis Round Edges

Trafo Base camp

Singapore Kinetics Climbing Slovakia (Access) Capital Safety Group 3M

Spain Esportiva

Sweden High Sport

Switzerland MB Mountain Gear

South Korea MNS Global

South East Asia Altisafe

South America Hi Tec Enterprises

UK Contacts (Access) Beta Outdoor Sports

USA Trango

Please get in touch if you would like to become part of our expanding global team.

Product range and specifications

EVO Range

EVO ClimbCompacted = 46cm(extends to 147cm)Weight 281gUltra CompactCompacted = 55cm(extends to 238cm)Weight 415gSuper StandardCompacted = 74cm(extends to 374cm)Weight 600gUltra LongCompacted = 113cm(extends to 648cm)Weight 930g

BETA Brush stick

BrushStick Compacted = 86cm (extends to 264cm) Weight 560g

BETA Brush

Boar hair, wedged head and recurved handle Length = 17.5cm Weight 35g

Access Range

CompactCompacted = 46cm(extends to 196cm)Weight 370gStandardCompacted = 63cm(extends to 310cm)Weight 520gLongCompacted = 100cm(extends to 542cm)Weight 820g

Access Pro Range

Pro Pole StandardCompacted = 63cm (extends to 310cm)Weight 520gPro Pole LongCompacted = 100cm (extends to 542cm)Weight 820gPro pole Extreme 8mCompacted = 183cm (extends to 800cm)Weight 1.75kg

Access Carry Bag

Compact:Length = 54cmWeight 180gStandard:Length = 72cmWeight 230gLong:Length = 115cmWeight 320g



We offer custom design and rapid prototyping for clients with specific needs.















Scaffold Pro



Access Pro Head

