

Techbar

eLocker







THE PROBLEM



Diary scheduling is a nightmare

Setting pickup points and collection times is hard, staff are busy and often miss scheduled collection times



Collections are not contactless

Without a collect locker, distributing orders are carried out face to face, with the current COVID situation this is not a viable option





Parcel systems are expensive

Traditionally parcel locker systems have been expensive to implement, eLocker breaks this mould with our wireless technology

THE SOLUTION

Automated, contactless lockers with the market leading locker management system

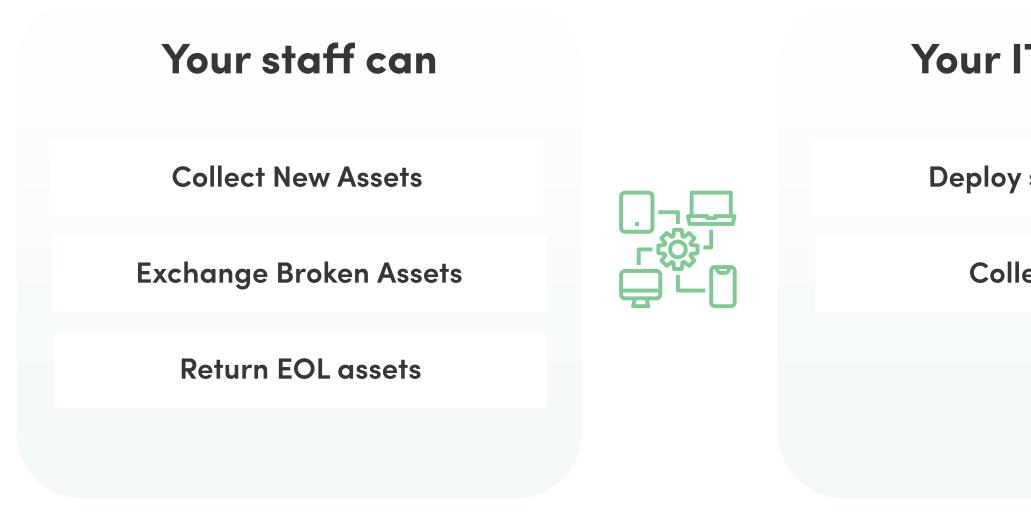


- A fully self-service locker solution
- Contactless asset collection
- Real-time notifications and logs of all locker use
- A fully secure, 128 byte encrypted lock
- A fully automated order distribution, collection and exchange platform
- Multi-site management solution for enterprise
- A move into the 21st century
- Increased productivity of your employees

«eLocker

TECHBAR OVERVIEW

An automated, contactless solution to deploy, exchange or return IT assets within your organisation




«eLocker

Your IT team can

Deploy stock assets

Collect Assets

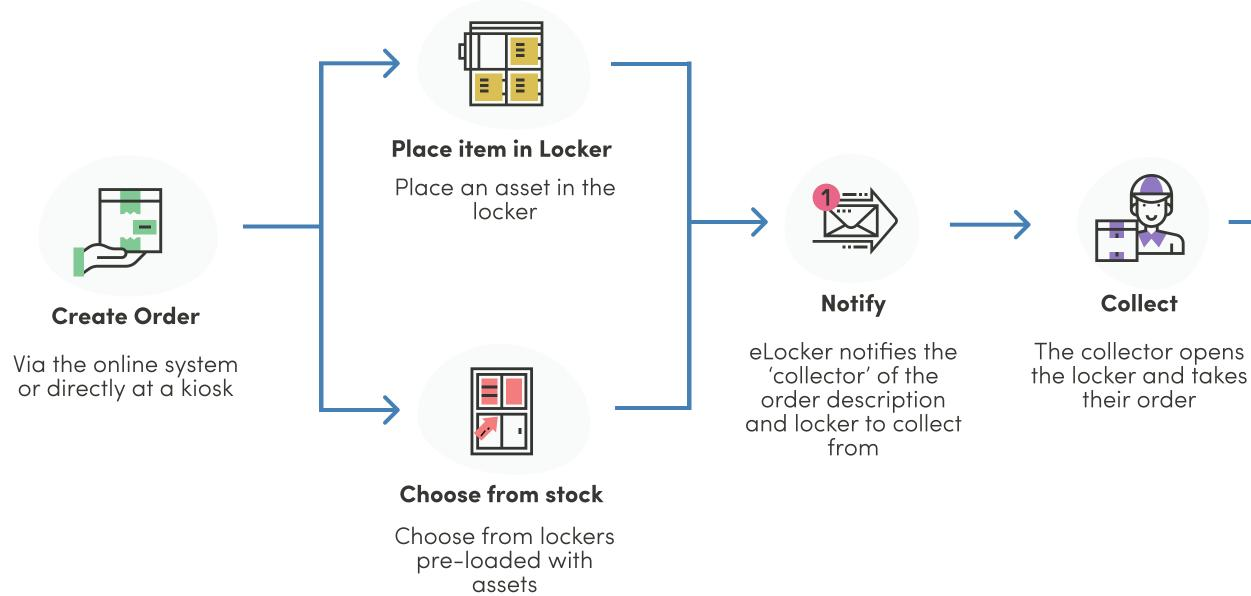
eLocker End User Workflows



Collect

Create an order where a user can collect an item from a locker.

«eLocker





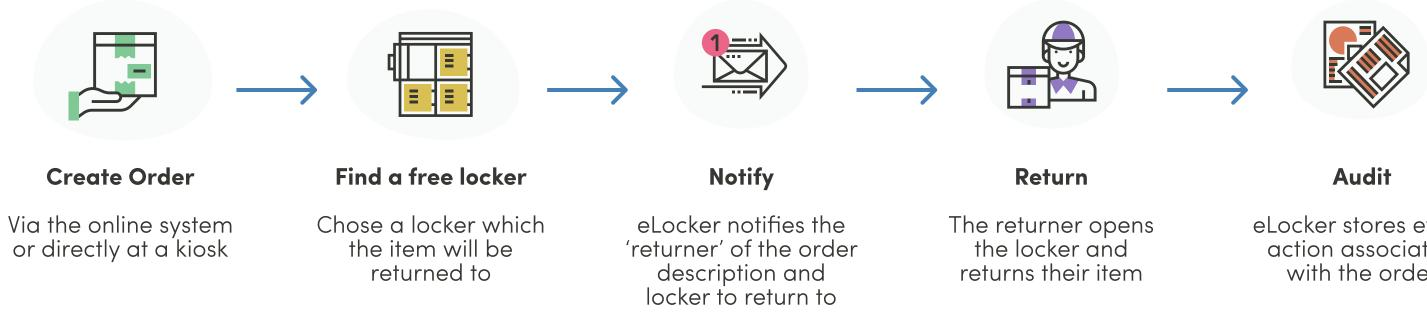


eLocker stores every action associated with the order

Audit

Return

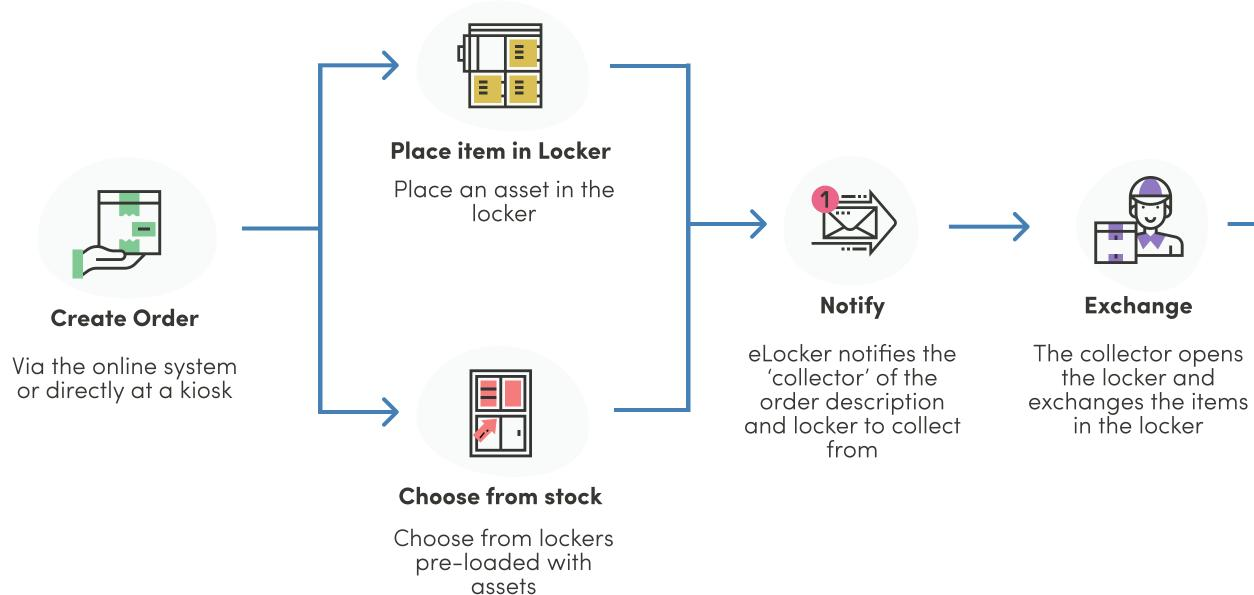
Create an order where a user can return an asset to a locker.



eLocker stores every action associated with the order

Exchange

Create an order where a user can exchange their assets.



«eLocker





eLocker stores every action associated with the order

Audit

eLocker Admin Admin Workflows



Deploy

The admin can deploy assets to lockers outside of a user workflow, so the asset is pre-loaded ready to be allocated to an order.



Select Assets

Via the online system or directly at a kiosk

Assign to lockers

Chose a locker which the asset will be stored in

Deploy

Place the asset into the locker via the online system using a mobile device or directly at the kiosk

In Stock

The asset is now 'in-stock', ready to be assigned to an order

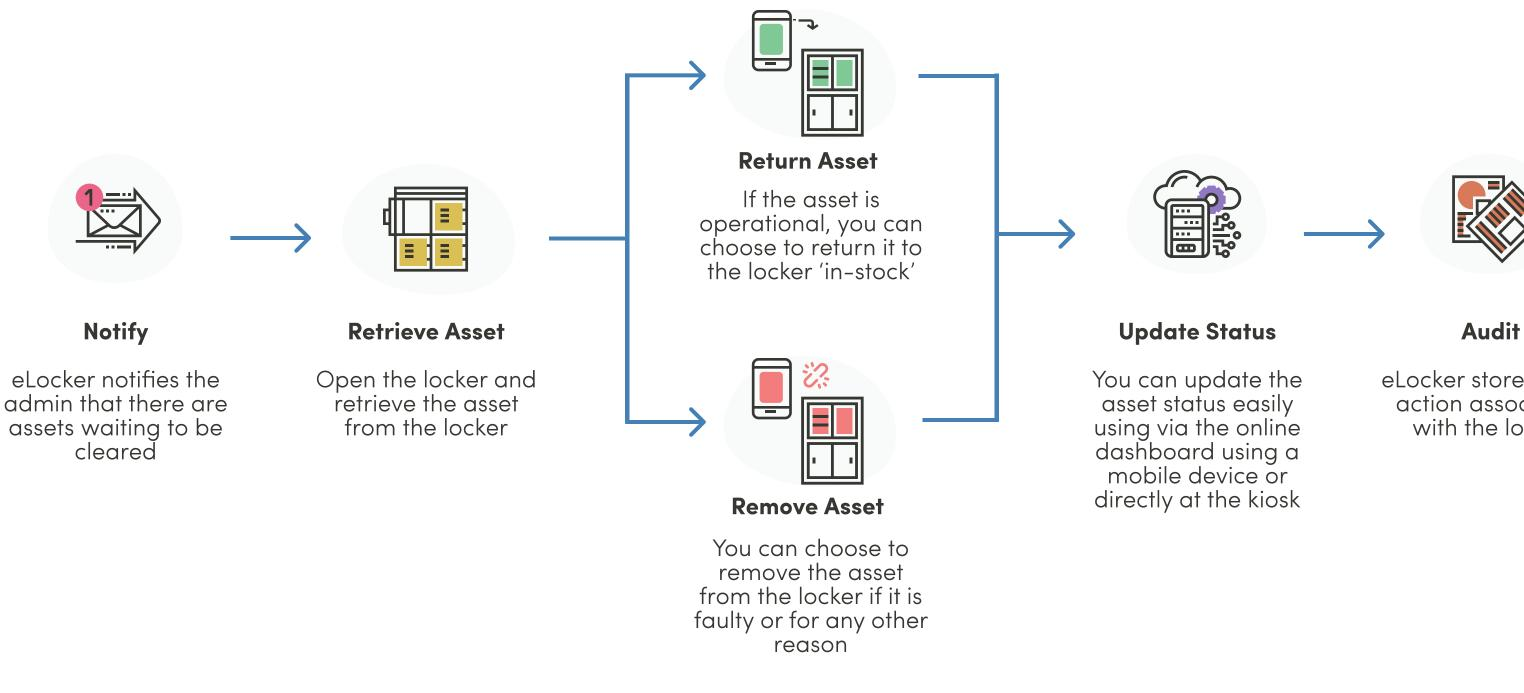
«eLocker

Audit

eLocker stores every action associated with the asset

Clear Out

Clear out assets which have been returned or exchanged.



«eLocker

eLocker stores every action associated with the locker

LOCKERS IN BLACK

Controller Lockers

400mm x 400mm x 2053mm

400mm x 400mm x 2053mm

Controller lockers contain either 4 or 10 doors and a kiosk to run the system



400mm x 400mm x 2053mm400mm x 400mm x 2053mm800mm x 400mm x 2053mm5 Door For parcels16 Door For devices4 Door Oversized

eLocker

Add-on lockers

LOCKERS IN WHITE

Controller Lockers



۲

۲

۲


۲

400mm x 400mm x 2053mm

۲

۲

Controller lockers contain either 4 or 10 doors and a kiosk to run the system



400mm x 400mm x 2053mm400mm x 400mm x 2053mm800mm x 400mm x 2053mm5 Door For parcels16 Door For devices4 Door Oversized

«eLocker

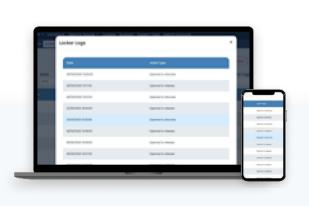
Add-on lockers

Dashboard and reporting



Dashboard Data

- Easily see live global or per-site information on open collection/exchange/return orders in the system
- View a live list of locker status'
- Review full analytics and reporting of usage on a daily, weekly or monthly basis
- Receive digest emails as required



- View logs per person to see which lockers they have used
- View Locker logs to see who has used each locker
- Full download and exports available for each log type



Cloud Based Platform





«eLocker



Multi-site visibility

Locker Usage Data

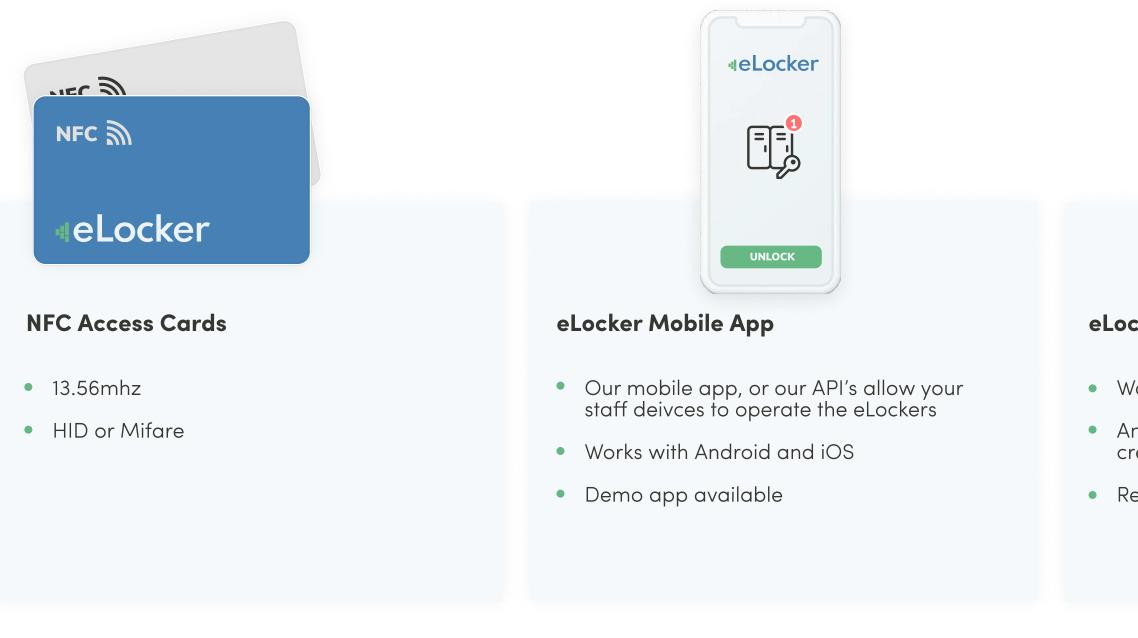




Alerts and notifications

Credential management

eLocker can use several different credentials and authentication methods, below is how you can open eLocks.



«eLocker



eLocker Kiosk

• Works with eLocker manager

• An easy way to open lockers with very little credentials

• Remove open over Bluetooth

The Importance of Integration

When working with customers on longer-term, rollout projects, we understand the importance of a fully autonomous system. That's why we always try to integrate as deeply as possible, to make the customer experience as simple as it can be.



HR System Integration

- Connect eLocker with your HR system
- Automatically add and remove staff as they join and leave the company
- Fully automate your locker management

Access Control Integration

- Automatically add card data for your staff
- secure solution
- A fully integrated locker system

«eLocker



• Automate your credential management for a fully

Required Infrastructure






eLocker Manager

- SAAS (hosted by eLocker)
- Login online
- Supported by the eLocker SLA

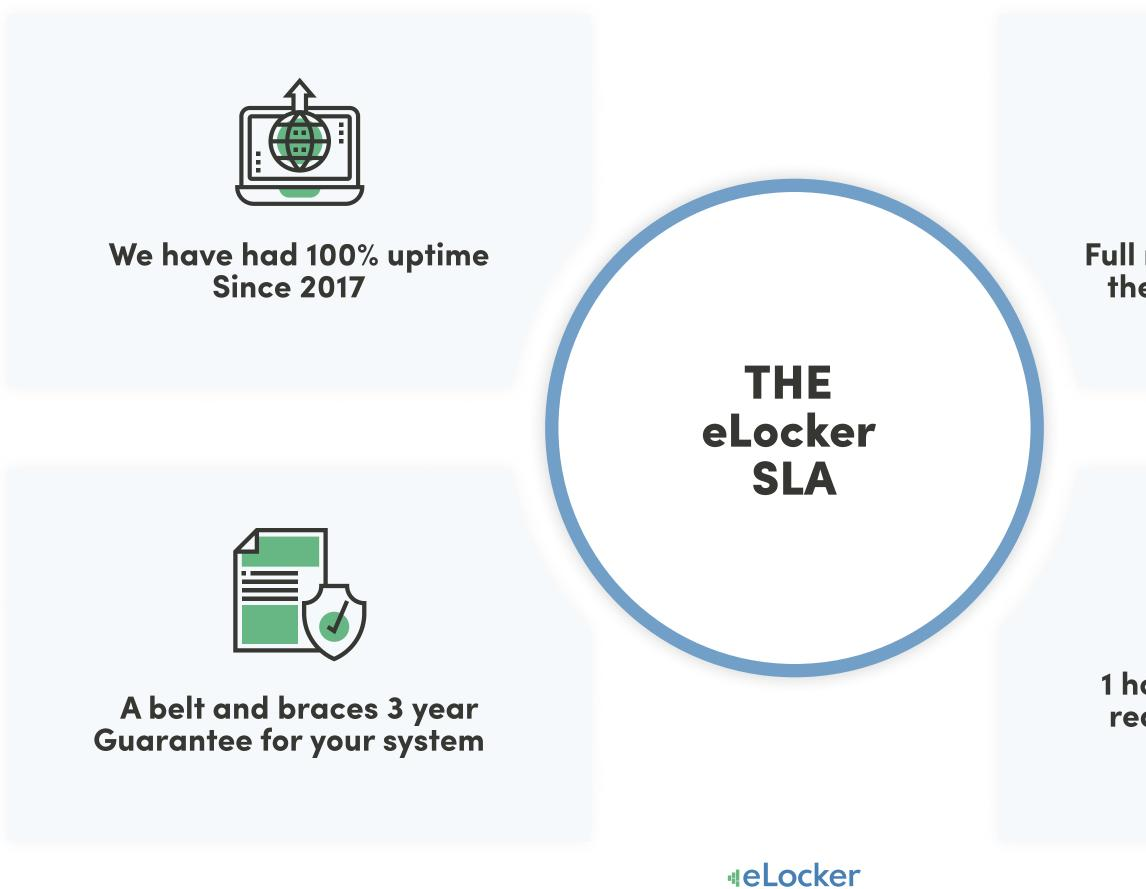
Smart Box / KioskLa• Powered by POE and mains power•• Connected to internet via LAN•• Gateway between locks and cloud•

«eLocker



Locks and Lockers

- Battery Powered
- No requirement for power
- Bluetooth enabled





Full remote support through the eLocker application



1 hour response on urgent requests and site visits if required

CONTACT US





 \mathbf{O}

eLocker, 2 The Hill, Swarkestone Road, Chellaston, Derby, DE73 6WB, United Kingdom.

«eLocker