# REBA Wellbeing Congress 2019 Generali Employee Benefits Network

Supporting global employee health: Data-driven decision making



## Outline

- Learn via a real life client case study Identify trends and cost drivers, gain insight into root causes and understand local health & wellbeing needs
- Interpret & Apply Use findings to see how they can be translated into meaningful initiatives for mitigation and prevention
- Build closer partnerships and work more collaboratively between Human Resources, Work Health and Safety, Employee Benefits, Risk Managers, and local insurers, allowing for more informed decision-making at both a local and global level.



### Data-driven decision making

How much value do you currently derive from health and wellbeing provider reports?

- Wealth of reports we can access from different parts of the business
- We are often not sure <u>how</u> to access them, <u>how</u> to reacthem and <u>how</u> to use them effectively
  - EAP reports
  - Medical claim reports
  - Employee engagement surveys
  - Participation reports
  - HRA data





## Build closer Partnerships

Some data can be accessed from different departments and initiatives might be related to:

#### Human Resources:

- HR Policy changes
- Communication, education

#### Work Health and Safety:

- Workplace setup, condition and equipment
- Hygiene, cleaning and maintenance

#### Employee Benefits:

- Benefit design
- Communication about benefits

- Identifying main cost drivers
- Medical insurance should be micro-managed

#### Local insurers:

 Understand capabilities and offering from insurer



#### Risk Managers:

# Why do we need to make data driven decisions? Global Medical Cost Trends

#### **Medical Trend**

G7 Countries	WTW	Mercer	AON	
Canada	12.7%	5.6%	6.0%	
France	2.5%	1.5%	3.5%	
Germany	3.0%	-	5.0%	
Italy	2.1%	2.1%	4.0%	
Japan	-	-	2.7%	
UK	6.3%	4.9%	6.0%	
USA	7.9%	-	6.5%	

E7 Countries	wtw	Mercer	AON
China	10.7%	10.3%	6.0%
India	10.6%	9.5%	9.0%
Brazil	15.3%	15.4%	17.0%
Mexico	11.4%	12.0%	13.0%
Russia	8.0%	6.8%	11.0%
Indonesia	10.8%	12.6%	13.0%
Turkey	18.2%	14.0%	15.0%

### **Medical Trend contributing factors:**

- Aging populations
- New technologies
- Patient demand
- Provider practice patterns
- Shift from public sector
- Change in burden of illness











#### Data Reporting & Analysis

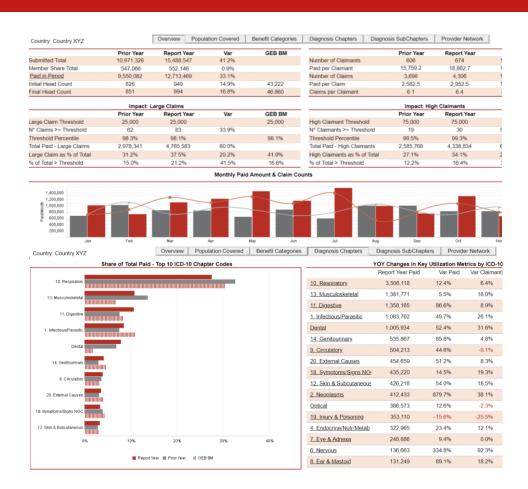
- Identify trends and cost drivers to provide insight into root causes
- Interpret findings and help clarify complex information
- Work collaboratively to identify local and global issues and solutions
- Summarize local market data through
- Find the tool to use that best meets your needs





#### Global Medical Dashboards

- A number of our clients use our Global Medical Dashboard Reports
- Reports are produced annually and include country-specific data sorted by:
  - Membership type
  - Benefit category
  - High claimants/large claims
  - Diagnostic chapter/subchapter
  - Provider network spending and related diagnoses
- Reports provide insight through year-over-year comparisons revealing root causes including: Incidence, Frequency of services, and Unit cost
- Key features: web-based, interactive, tabular, drill-down capability, embedded benchmark comparisons










#### Health & Wellbeing Initiatives

Identify and recommend relevant local and global wellbeing programs that address specific health issues, with the aim of helping members:

- Stay healthy
  - Primary prevention via Customised health lectures, workplace health screenings including biometric testing, online health risk assessments.
- Return to health
  - Medical Case Management and Medical Second
     Opinion service to identify treatment alternatives and support members before / during / after hospitalisation.
- Manage chronic illness
  - Programs to help members track and manage certain conditions including Asthma, COPD, Depression, Diabetes, Hypertension, Maternity.









#### Healthplan management

Leverage the tools available to insurers to impact claim utilisation:

- Tailored, cost-effective plan design
- Strategic provider network design
- Medical case management
- Claims administration
- Member service & support
- Anti-fraud / waste / abuse programs





## CASE STUDY - Thailand

Observations - Diagnosis

Observations - Population

Observations – Plan Management




## Case study: Thailand respiratory illness

### Observations: Diagnosis, Population, Plan Management

Diagnosis	Population	Plan Management
<ul> <li>IP treatment for flu &amp; pneumonia</li> <li>Respiratory claims represent 23% of total paid claims 2017</li> <li>Acute upper resp. diseases represent 63% total paid for respiratory claims</li> <li>Influenza/pneumonia represent 37% of total respiratory claims</li> </ul>	<ul> <li>Mainly Dependant children</li> <li>Influenza = 5% all claims paid:</li> <li>60% of Inpatient claims incurred by children</li> <li>31% of Outpatient claims incurred by children</li> <li>Pneumonia = 3% off all claims paid</li> <li>77% of Inpatient claims incurred by children,</li> </ul>	<ul> <li>Low cost hospitals</li> <li>Admission during evening hours / after work hours</li> <li>Only a few clients with outpatient cover in Thailand</li> </ul>
	65% of OP care was incurred by children	SE GENERALI

## Suggested Health and Wellbeing Initiatives

- Family Health Day including children vaccinations (flu and pneumonia)
- HR Policy Review for absence from work to care for dependants (esp. blue collar)
- Expanding to outpatient cover to eliminate hospitalisations for acute upper respiratory illnesses
- Education and awareness campaigns
- Telemedicine
- Pre-authorisation process or triage service for respiratory illnesses
- Review of air filters to improve air quality
- Exclusion of low cost hospitals for specific conditions







## Summary

- Identify trends and cost drivers to provide insight into root causes
- Interpret findings and help clarify complex information
- Work collaboratively to identify local and global issues and solutions
- Summarize local market data
- Find initiatives that address main cost drivers and needs



## Thank you

Generali Employee Benefits Network

Daniela Masters - Head of Health and Wellness Programs