




Contents page

Discover Platinum spas	05
Your wellness is important to us	06
Benefits of a Hot Tub and Swim spas	07
Who are Platinum spas	08
Why choose Platinum spas	09
Hand quality craftsmanship	10
Quality and Innovation	11
Control at your fingertips	12
Platinum spa touch	13
Jet design and formation	14
Energy efficient insulation	16
Platinum Premium Shield Explained (PPS)	17
Platinum thermo cover	18

05	Platinum Premium Shield Plus	18
06	Platinum innovations	20
07	The Platinum spas collection	28
08	Deluxe range	30
09	Premium range	36
10	Luxury range	42
11	Swim spas	46
12	Comparison tables.	50
13	Accessories for your purchase	54
14	Frequently Asked Questions	55
16	Real customers, Real relaxation	56
17	Experience relaxation worldwide with our products	58



Discover Platinum spas – Elevate your wellness journey

Where innovation meets luxury for unrivalled relaxation

Welcome to the world of Platinum spas, where cutting-edge technology and luxurious design come together to create the ultimate spa experience. With over a decade of industry expertise and hundreds of thousands of satisfied customers worldwide, Platinum spas is dedicated to delivering the best in relaxation, hydrotherapy, and wellness. Whether you seek to unwind or rejuvenate, our range of hot tubs and swim spas are is crafted to transform your wellbeing.

At the heart of our collection are innovative features that set Platinum spas apart. From our advanced hydrotherapy systems and intuitive user controls to energy-efficient design and premium materials, each model is built with your comfort and enjoyment in mind. Our dedication to quality ensures every spa delivers unmatched performance, providing a sanctuary of calm that you can enjoy year after year.

Explore our three exceptional ranges—Deluxe, Premium, and Luxury—each offering a unique blend of indulgence and innovation. Whether you're looking for classic comfort or state-of-the-art features, Platinum spas has the perfect hot tub for you. Discover the future of wellness today and take your relaxation to the next level with Platinum spas.



Your wellness is important to us

We focus on improving wellness and offer a global range of award-winning hot tubs and swim spas to suit every customer's needs.

Our hot tubs and swim spas aim to improve wellness, help you relax, spend quality time with loved ones and lead happier and healthier lives.

What are the benefits of a hot tub and swim spa

A hot tub or swim spa not only brings you hours of enjoyment but has a number of health benefits too. It can help to reduce stress and anxiety, relieves headaches, helps to burn fat faster and is even great for your skin.

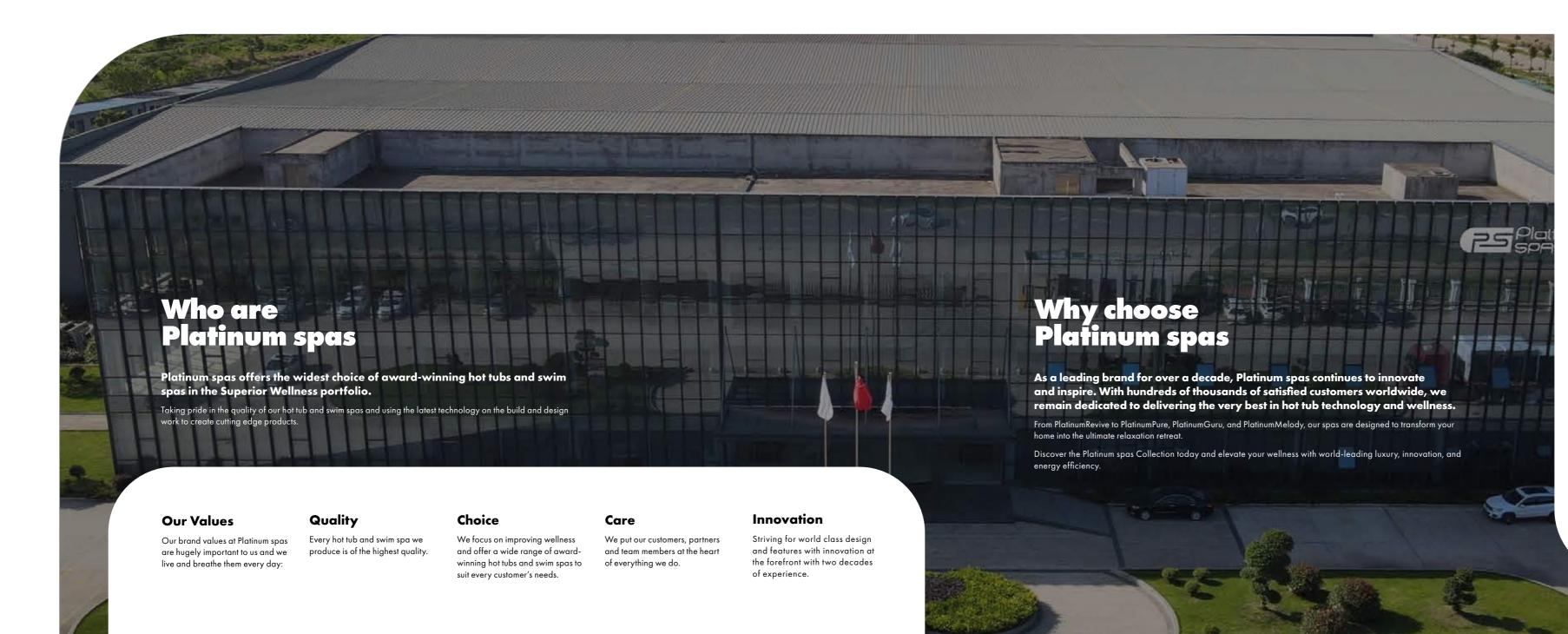
Hot tubs can boost your circulation and reduce strain on the heart, lowers blood pressure and can even

Hot tubs are also great if you have aching joints from injuries, arthritis or other conditions. The warm water Soothe away your stresses with a soak in a hot tub or swim spa. and bubbles can help to soothe any aches and pains, often to lasting effect.

A swim spa also gives you the benefit of exercise as well as relaxation. They can form an important part of the day to day fitness regime of anyone that wants to stay in good shape.

Swim spas can offer different exercise stations, either swimming or rowing against the powerful built-in jets will provide an intense workout.





Buying with confidence

Quality reassurance

With Platinum spas, you can have confidence in the components used. We are proud to partner with industry leading suppliers to bring you the highest quality hot tubs with the best hydrotherapy experience. Superior Wellness, world's fastest growing hot tub manufacturer, provides the warranty for Platinum spas.













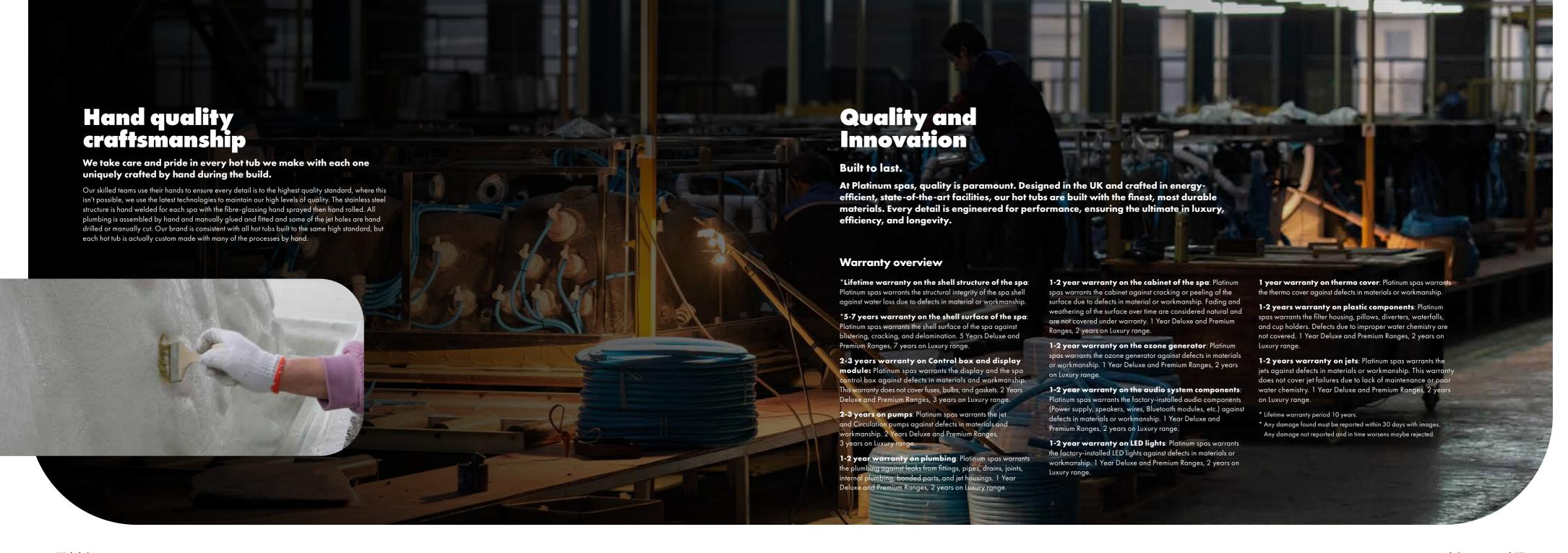




Structure with lifetime warranty*

Hot tubs are often subjected to extreme changes in weather, so having a solid structural frame that doesn't warp, shrink or contract in such harsh conditions is incredibly important while they are supporting vast volumes of water.

All Platinum spas hot tubs are built around an impressive tubular stainless steel framework, due to its robustness we are proud to give a lifetime warranty* on its integrity.



Control at your fingertips

We use Balboa as our control system, recognised globally for its high quality and innovation always providing the latest technology. On every Platinum spas hot tub and swim spa we use Balboa heaters, control panels and control board.

Platinum spas control panels have WIFI as an option where the customer can control the hot tub from any 3G enabled location. With colour screen and directional key pads users can go through their settings and have their hot tub or swim spa set up perfectly for their needs with ease.

Platinum spa touch We are excited to unveil the 7" Platinum spa touch, the latest advancement in our Spa Touch panel series.

The 7" Platinum spa touch screen offers a stunning, intuitive graphical interface designed to elevate your spa experience. Powered by an Arm® dual-core 800MHz processor with an additional co-processor, this advanced display merges cutting-edge performance with unparalleled ease of use.

With integrated Wi-Fi, you can control your spa remotely from your mobile device, whether you're relaxing at home or traveling across the country. Manage your settings, monitor performance, and enjoy total control at your fingertips.

Transform your hot tub experience with the next evolution in spa technology.



Hydrophobic Screen



Built In Wi-Fi

Captive Touch

Bluetooth Connectivity



Spa Touch 2T **TP500**



Platinum Spa Touch



012 | platinum-spas.com platinum-spas.com | 013

Jet design and formation

More jets do not equal a better hydromassage, but the right jets do. Utilising the perfect mix of air and water – to deliver a massage that reduces stress and lower back pain, improves sleep and post exercise recovery. It will also alleviate restless leg syndrome, cramps, arthritis and fibromyalgia, improving your overall wellbeing.

A regular hydromassage routine can be more beneficial than you realise.

Seats designed to follow the contours of the body and recessed jets are placed to perfectly match the muscle structure of the human form, which delivers a comfortable, premium hydromassage experience for most body types.





Deluxe range: Serenity meets style

The Deluxe range delivers the perfect balance of style and function. Featuring six arch jets that are precisely positioned to target key muscle groups, these jets offer gentle yet effective hydrotherapy to ease tension and promote relaxation.

Additionally, the Deluxe range is enhanced by beautiful fountains, creating a soothing visual and auditory experience. With thoughtful designed headrests, cupholders, and diverters, this range offers a complete sensory retreat.







Premium & Luxury ranges: Advanced hydrotherapy power

In our Premium and Luxury ranges, we elevate hydrotherapy with slimline recessed hydrotherapy jets.

These powerful jets are designed to deliver deep tissue massage and therapeutic relief where you need it most. The infinity fountains and waterfalls in both ranges create a tranquil, flowing water experience, enhancing your relaxation. The luxury embossed headrests provide added comfort, ensuring you can fully unwind during each session.




















Energy efficient insulation

Our Platinum Premium Shield* features on all Platinum spas hot tubs.

This combines five different types of insulation to retain the heat within the cabinet by the Superior Heatlock Insulation Process (SHIP) providing a considerable difference in the heat retained in the hot tub as well as a reduction in energy costs.

By reflecting the heat back inwards, the wasted heat created by the pumps and other components can be recycled. The heat is then used to help maintain the temperature through heat transfer via the vast amount of plumbing, this assists with the overall running costs.

Image shown below is Deluxe range and features PPS*





Tested to CEC standards

The manufacturer has certified this product to the California Energy

Commission in accordance with California law.

Platinum Premium Shield Explained

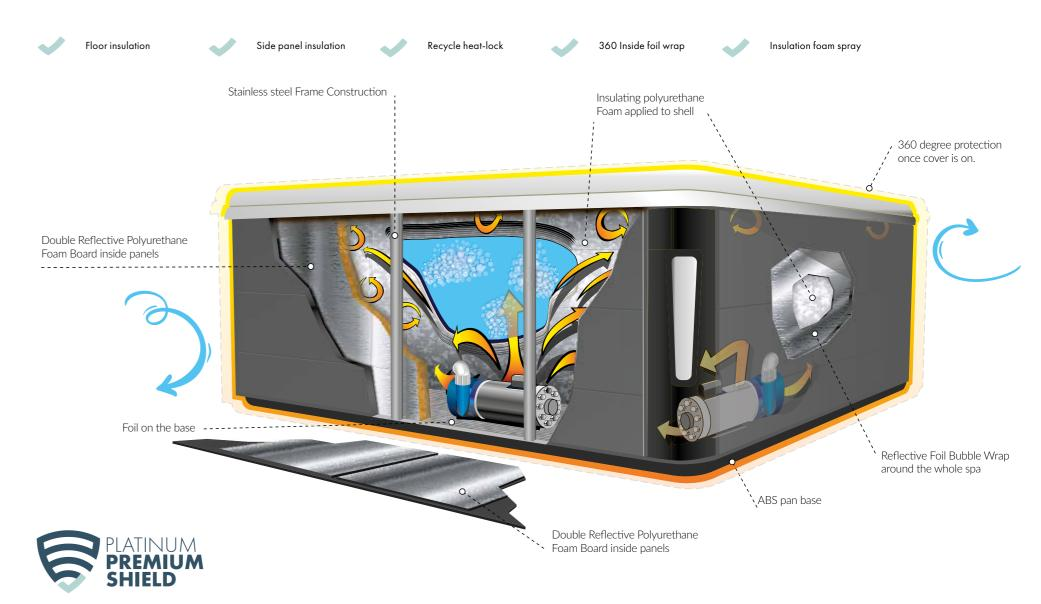


Image shown above is Premium range and features PPS *

Platinum Thermo cover

Built for safety, efficiency, and all-weather protection.

Energy-Efficient Insulation with Polystyrene Layers

Our covers are engineered for outstanding energy efficiency, thanks to multiple layers of high-quality polystyrene foam inside. This advanced insulation minimises heat loss, helping to keep your water warm for longer and reducing energy costs.

All-Weather durability with weatherproof fabric and polystyrene protection

Our hot tub covers are built to endure all types of weather, featuring a high-quality weatherproof fabric that withstands rain, snow, and UV rays. The polystyrene layers are carefully wrapped in a polyester bag, which adds an extra layer of durability by protecting against moisture absorption and extending the lifespan of the cover.

Stainless steel spring support

For added strength, each cover includes a stainless steel spine in the middle of its structure. This spine reinforces the cover, providing structural support that prevents sagging and keeps it securely in place even in harsh conditions.

UV and Weather protection

Each cover includes a protective cap that shields it from sun damage, snow, rain, and debris. This protective layer helps prevent fading and material degradation due to prolonged UV exposure, maintaining the look and durability of our weatherproof fabric.

Our hot tub covers are designed for safety, efficiency, and durability in all conditions. With premium materials and reinforced design elements, they offer reliable protection for a clean, energy-efficient, and comfortable hot tub experience year-round.



Platinum Premium Shield Plus

Only available in our Luxury range, Platinum Premium Shield Plus sets a new standard for efficiency and relaxation, providing a perfectly cosy spa experience while saving you on energy—no matter the season.

efficiency, exclusive to our Luxury range. This advanced insulation system features:

Enhanced side panel insulation with thicker layers, designed to trap and retain warmth efficiently. This prevents heat from escaping through the sides, keeping your water at an ideal temperature longer and lowering energy costs.





PlatinumEverBase

Platinum spas are built from the ground up, with a rigid pan-base which is made from a tough ABS plastic that is further strengthened with fibreglass giving superb structural integrity along with longevity.

The addition of reflective insulating bubble foil acts as a thermal sock and is designed to eliminate the cold penetrating the inside of the spa by bouncing the cold away.

PlatinumEverFrame

Platinum spas is designed to be used anywhere in the world and to withstand all environments. To meet these challenging demands, the spas are built with a tubular 304 grade stainless steel frame.

By using a stainless-steel frame, the spa is more stable and therefore will not expand, contract, twist or warp in changing temperatures or weather conditions that a hot tub may be subjected to.

Being tubular, EverFrame is perfectly designed to absorb and evenly disseminate the weight of the largest modern hot tub, especially with the vast volumes of water they can hold.

018 | platinum-spas.com platinum-spas.com | 019

reducing stress on the heating system.

Platinum innovations

At the heart of our collection are three pioneering technologies, designed to elevate your spa experience:

At Platinum spas, our Luxury range introduces cutting-edge innovations for a superior spa experience. The PlatinumRevive system combines hydrotherapy with red light therapy, targeting reflexology points in the feet to promote healing, reduce inflammation, and enhance relaxation. Paired with PlatinumPure, a quadruple-layered purification system using UV, ozone, and mineral ionization for pristine water, and PlatinumGuru, a real-time water monitoring system, our technology ensures perfect water quality and a deeper sense of wellness with every soak.



PlatinumRevive

Exclusive to the Luxury range, PlatinumRevive is a breakthrough in hydrotherapy, combining red light therapy with targeted foot jets for enhanced healing, reflexology, and relaxation, focusing on vital pressure points.



PlatinumPure

Available only in the Luxury range, PlatinumPure is the purest water purification system, offering quadruple-layer protection with advanced UV sanitisation, an optimised Ozone system, and our proprietary PlatinumPure Mineral Ioniser.



PlatinumGuru

Designed exclusively for the Luxury Collection, is our advanced water monitoring system. It continually tracks your water quality, providing real-time feedback and alerts to ensure your spa water remains pristine.

PlatinumRevive

A Revolution in Hydrotherapy

PlatinumRevive, our patent-pending innovation exclusive to our Luxury range, is the first hydrotherapy system that combines red light therapy with foot jets, focusing on reflexology points for deeper healing and relaxation.

How red light Therapy works: Using specific wavelengths of red and near-infrared light, this therapy triggers cellular mechanisms that promote healing, reduce inflammation, and rejuvenate cells. It accelerates wound healing, alleviates pain, and improves skin health.

The Importance of foot therapy: Reflexology teaches that the feet contain key pressure points connected to various parts of the body. By concentrating red light therapy on the feet, PlatinumRevive stimulates circulation, relieves tension, and promotes overall healing.

Accelerate healing, as in cell reproduction and regeneration



The Pinnacle of water purity

Exclusively crafted for our Luxury range, PlatinumPure sets a new standard in water purification, providing four layers of advanced protection with minimal effort:

Advanced UV sanitiser: Eliminates harmful bacteria and viruses, reducing the need for harsh chemicals while maintaining a clean, safe soak.

Ozone system: Breaks down organic impurities, ensuring your water remains crystal clear and inviting.

Ozone mixing chamber: Maximizes the effectiveness of ozone by increasing contact time with the water, enhancing the purity process.

PlatinumPure mineral ioniser: Enriches the water with natural minerals, offering longer-lasting cleanliness that's gentle on both skin and the environment.

With PlatinumPure, you'll enjoy pristine water with every soak.

Combining the four powerful elements of PlatinumPure—Advanced UV Sanitiser, Ozone System, Ozone Mixing Chamber, and Mineral Ionizer—with our state-of-the-art filtration system delivers unmatched water quality. This comprehensive approach ensures that every stage of water purification is maximized, from neutralizing harmful microorganisms to breaking down organic impurities and infusing the water with natural minerals. The result is crystal-clear, balanced water that remains clean for longer, with fewer chemical additives required. This not only means a safer, more enjoyable soak for you and your family but also less maintenance and more time to relax. With the synergy of PlatinumPure and our advanced filtration system, you can trust that every soak will be as pure and refreshing as the first.

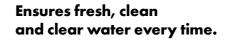
4x the purity giving you the cleanest water to date

PlatinumGuru

Perfect water, always

Exclusive to the Luxury Collection, continuously tracks water quality, providing realtime feedback to ensure your spa water is always in perfect condition, enhancing your overall wellness.

No more guesswork! Relax in your hot tub knowing that the chemical is correct, helping to protect you, your family, your spa and the equipment.





PlatinumIllumination

Illumination is a key component of a fulfilling hot tub experience. Chromotherapy is a science and refers to the positive influence lights have on the body and mind.

All Platinum spas models are fitted with an array of multi-coloured LED lights that can be simply controlled with a push of a button. If you are in the mood to have an individual colour or want our mood lighting where the colours softly fading between each other, the choice is yours.

Platinum Illumination+ — Elevate your hot tub experience

Our Luxury range features the Platinum Illumination+ system, putting complete lighting control at your fingertips. Whether you're in the mood for serene, calming colours or a vibrant, party-ready light show, the choice is entirely yours. It's the attention to detail that transforms your hot tub into a personalised haven.



Simple navigation, Unmatched customisation

Effortlessly transition between different zones or groups of lighting with ease. The 3-Zone Lighting Control lets you tailor each area of your hot tub to match your mood, offering unlimited naming possibilities to keep things uniquely yours.

Limitless colour options

Choose from over 16.7 million colours to create your ideal ambience. Whether you're looking to relax or energise, stunning colour groups help you elevate any mood. With the ability to save your personalised lighting zones, you can illuminate your hot tub just the way you like, time and time again.

Complete control at your fingertips

From single-colour displays to immersive light shows, take your lighting experience to the next level. Easily adjust brightness and intensity to suit the moment, offering a sensory experience that's entirely your own.

Transform your hot tub into a sanctuary of light and colour, designed by you, for you.





PlatinumMelody

There is nothing better than a soothing massage while listening to your favourite music, radio station, podcast or even a book and achieving this has never been easier thanks to our PlatinumMelody system.

This high-quality Bluetooth system is fitted as standard to the Deluxe and Premium models and is very simply to use. Simply search, then connect your smartphone or model device to the hot tubs Bluetooth and away you go.

Luxury models, Immersive sound experience

Elevate your relaxation with the integrated sound system in every Platinum spas Luxury range hot tub. Featuring integrated Music system within the control panel, two high-quality speakers, a powerful subwoofer, and two advanced transducers, this system transforms your hot tub into a full-body auditory experience. The transducers turn the hot tub shell into a resonating speaker, allowing you not only to hear your favourite music but to feel it pulse through your body as you soak. Whether you're unwinding to gentle melodies or energizing beats, Platinum spas creates a unique sensory experience where sound and water unite for ultimate relaxation.







PlatinumHydromassage

Hydrotherapy is one of the main reasons why people purchase a hot tub. It's important to offer a variety of jet configurations, and therefore each seat within our Platinum spas hot tubs offer different styles and layouts of jets.

From reverse mould shoulder jets, to larger pulsating back jets and even powerful foot jets for great reflexology we have designed seats to produce a massage for every requirement.

We feel that you should be in control of the massage you receive, so each jet can be turned up or down to allow the pressure you want. We also have Air Valve controls to introduce air into the water stream which makes the jets more powerful or you can reduce it for a subtler massage.





PlatinumSuperior-Zone

Water quality is extremely important and the addition of our Superior-Zone helps keep your water crystal clear, whilst also reducing the amount of sanitising chemicals used.

Longevity is what our patented ozone has been designed for and it will provide years of worry-free purification, long after many ozone generators have given up. Working quietly in the background our Superior-Zone is looking after your water both day and night, meaning the hot tub is ready to use at any time.

Superior-Zone is fitted as standard on all Platinum Spa models, as we believe good water clarity shouldn't come at an additional cost.



PlatinumLiquidEffects

Relaxation comes from many forms and there is nothing better or relaxing when looking at a waterfall or fountains and enjoying the sound they project. We have taken inspiration from these to produce a variety of Liquid Effects to enhance your soak time and relaxation. With pop up fountains and wide waterfalls offering different visual and sounds effects.

For the night time bather, we have added Platinum Illumination so you can take advantage of wonderful fountains and waterfalls as all Liquid Effect features are backlit enabling you to view the stunning dancing water.





Welcome to the Platinum spas Collection, where hot tub design and technology reach new heights. With innovation at our core, Platinum spas has sold hundreds of thousands of hot tubs to satisfied customers worldwide. As industry leaders for over a decade, we are experts in relaxation and hydrotherapy, committed to enhancing your wellness routine with cutting-edge features and unrivalled comfort.

We put our customers at the heart of everything we do and strive to go beyond expectations.

We are here to support you every step of the way and advise you on how to look after your hot tub so you can enjoy it for many years to come. Refer back to your hot tub manual for troubleshooting issues and the chemical guide for maintenance tips. Alternatively, take a look at our Frequently Asked Questions for answers to our most popular questions.

For more advice, information, manuals and guides, please visit our website at **platinum-spas.com**



Deluxe range

Classic comfort with modern innovation

For those seeking performance and comfort, the Deluxe Range offers essentials with modern enhancements:

Precision-controlled hydrotherapy: Customisable jets for tailored massage experiences, available across all ranges

Intuitive controls: Easily manage settings with simple controls, available across all ranges.

Timeless design: Classic features with modern updates for a luxurious experience.

LED mood lighting: Enhances the spa's ambience, available across all ranges.

Deluxe models: Refresh, Happy, Palma, Tahiti, Seville, St. Tropez and Reims.

Shell colour options











Sterling Midnight
Silver Canyon

Side panel at a glance



*Reims and St.Tropez only available in this colour.









3	2,130 x 1,650 x 870 mm	35	13 Amp
People	Dimensions	Total jets	Power supply
	ς <i>γ</i> ∠ У	<u></u>	4

4 seats	TP500	2 kw	1 x 2 HP	1 x 0.35 HP
Seat layout	Control	Heater	Pumps	Circulation pump

251 kg / 553 lbs	1,151 kg / 2,538 lbs	900L / 238 Gallons
Dry weight	Filled weight	Avg spa Water capacity





Palma



1 '	2,000 X 2,000 X 700 IIIIII		02 Amp
7	2,000 x 2,000 x 900 mm	48	32 Amp
People	Dimensions	Total jets	Power supply
200	ベフ ビリ	<u></u>	4

Seat layout	Control	Heater	Pumps	Circulation pump
7 seats	TP500	3 kw	2 x 2 HP	1 x 0.35 HP

306 kg / 675 lbs	1,306 kg / 2,879 lbs	1,000 L / 264 Gallons
Dry weight	Filled weight	Avg spa Water capacity





Filter required

SS01 x 2



Seat layout	Control	Heater	Pumps	Circulation pump
5 seats + 1 lounger	TP500	3 kw	2 x 3 HP	1 x 0.35 HP

336 kg / 741 lbs	1,336 kg / 2,945 lbs	1,000 L / 264 Gallons
Dry weight	Filled weight	Avg spa Water capacity





Refresh



	The state of the s		I
People	Dimensions	Total jets	Power supply
$\stackrel{\circ}{\cap}$	K 7	(3)	4


5 seats + 1 lounger	TP500	3 kw	2×2HP	1 x 0.35 HP
Seat layout	Control	Heater	Pumps	Circulation pump

306 kg / 675 lbs	1,306 kg / 2,879 lbs	1,000 L / 264 Gallons
Dry weight	Filled weight	Avg spa Water capacity





Нарру




%	∇ Z ∠ Y	©	4
People	Dimensions	Total jets	Power supply
5	2,000 x 2,000 x 900 mm	47	32 Amp

Seat layout	Control	Heater	Pumps	Circulation pump
3 seats + 2 loungers	TP500	3 kw	2 x 2 HP	1 x 0.35 HP

Dry weight	Filled weight	Avg spa Water capacity	
304 kg / 670 lbs	1,304 kg / 2,875 lbs	1,000 L / 264 Gallons	







Reims



6	2,000 x 2,000 x 800 mm	25	13 Amp
People	Dimensions	Total jets	Power supply
%	ベ オ ピソ	©	4

5 seats + 1 Lounger	TP500	2 kw	1 x 2 HP	1 x 0.35 HP
Seat layout	Control	Heater	Pumps	Circulation pump

258 kg / 569 lbs	1,258 kg / 2,773 lbs	1,000 L / 264 Gallons
Dry weight	Filled weight	Avg spa Water capacity





St. Tropez




6	2,000 x 2,000 x 800 mm	25	13 Amp
People	Dimensions	Total jets	Power supply
%	K 7J	<u></u>	4

6 seats	TP500	2 kw	1 x 2 HP	1 × 0.35 HP
Seat layout	Control	Heater	Pumps	Circulation pump

Dry weight	Filled weight	Avg spa Water capacity
258 kg / 569 lbs	1,258 kg / 2,773 lbs	1,000 L / 264 Gallons







Premium range

Redefined for 2025

The Premium range offers elegance and advanced features:

Advanced hydrotherapy Jets: Powerful, targeted jets for soothing massages, available across all ranges.

Ergonomic headrests: Optimal comfort for total relaxation

Crystal-clear sound system: Enjoy high-quality audio with enhanced speakers.

Waterfall feature: A calming cascade adds to the peaceful ambience.

LED mood lighting: Enhances the atmosphere for complete relaxation and is available across all ranges

Intuitive controls: Easily manage settings with intuitive controls, available across all ranges.

Premium models: Santorini, Kenya, Colombo, Tokyo, Barcelona, Oslo, Onyx, Topaz, Maximus.

Shell colour options









Side panel at a glance





Topaz





rremium siep



3	2,200 x 1,560 x 900 mm	64	32 Amp
People	Dimensions	Total jets	Power supply
%	ς л Ľ У	0	4

1 seat + 2 loungers	Spa Touch 2T	3 kw	2 x 3 HP	1 x 0.35 HP
Seat layout	Control	Heater	Pumps	Circulation pump

250 kg / 551 lbs	1,045 kg / 2,304 lbs	795 L / 210 Gallons
Dry weight	Filled weight	Avg spa Water capacity





Kenya






Seat layout	Control	Heater	Pumps	Circulation pump
7 seats	Spa Touch 2T	3 kw	3 x 3 HP	1 x 0.35 HP

490 kg / 1,080 lbs	1,740 kg / 3,836 lbs	1,250 L / 330 Gallons
Dry weight	Filled weight	Avg spa Water capacity







5	2,100 x 2,100 x 940 mm	52	32 Amp
People	Dimensions	Total jets	Power supply
%	ベ オ ピソ	0	4

Seat layout	Control	Heater	Pumps	Circulation pump
3 seats + 2 loungers	Spa Touch 2T	3 kw	2 x 3 HP	1 x 0.35 HP

Dry weight	Filled weight	Avg spa Water capacity
450 kg / 992 lbs	1,604 kg / 3,536 lbs	1,154 L / 305 Gallons





Filter required

SS01 x 2

Barcelona



%	Γ Ζ		4
People 5	Dimensions 2,230 x 2,230 x 940 mm	Total jets 86	Power supply 32 Amp

3 seats + 2 loungers	Spa Touch 2T	3 kw	3×3HP	1 x 0.35 HP
Seat layout	Control	Heater	Pumps	Circulation pump

490 kg / 1,080 lbs	1,740 kg / 3,836lbs	1,250 L / 330 Gallons
Dry weight	Filled weight	Avg spa Water capacity





SS01 x 2

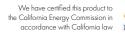


5	2,200 x 2,200 x 940 mm	90	40 Amp
People	Dimensions	Total jets	Power supply
~	К Л Ľ У	0	4

Seat layout	Control	Heater	Pumps	Circulation pump
3 seats + 2 loungers	Spa Touch 2T	3 kw	4 x 2 HP	1 x 0.35 HP

Dry weight	Filled weight	Avg spa Water capacity
490 kg / 1,080 lbs	1,740 kg / 3,836 l	1,250 L / 330 Gallons




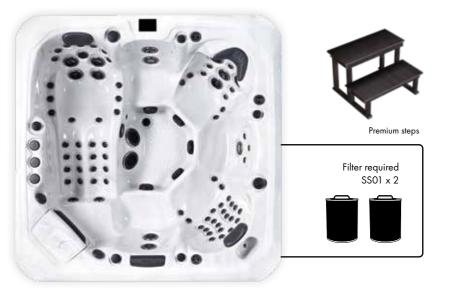


Filter required

SS01 x 2







6	2,230 x 2,230 x 940 mm	89	32 Amp
People	Dimensions	Total jets	Power supply
200	ベオ ビリ	0	4

Seat layout	Control	Heater	Pumps	Circulation pump
5 seats + 1 lounger	Spa Touch 2T	3 kw	3 x 3 HP	1 x 0.35 HP

490 kg / 1080 lbs	1,740 kg / 3,836 lbs	1,250 L / 330 Gallons
Dry weight	Filled weight	Avg spa Water capacity





Santorini



6	2,100 x 2,100 x 940 mm	52	32 Amp
People	Dimensions	Total jets	Power supply
~	ベ オ ピソ	0	4

5 seats + 1 lounger	Spa Touch 2T	3 kw	2 x 3 HP	1 x 0.35 HP
Seat layout	Control	Heater	Pumps	Circulation pump

450 kg / 992 lbs	1,604 kg / 3,536 lbs	1,154 L / 305 Gallons
Dry weight	Filled weight	Avg spa Water capacity





Colombo



	1		1
People	Dimensions	Total jets	Power supply
	ベ オ ピリ	0	4

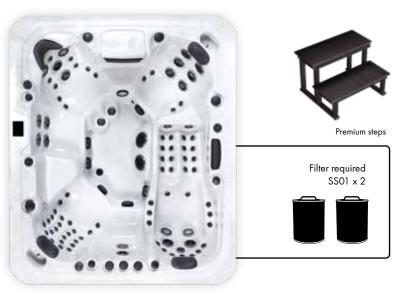
7 seats	Spa Touch 2T	3 kw	2×2HP	1 x 0.35 HP
Seat layout	Control	Heater	Pumps	Circulation pump

450 kg / 992 lbs	1,604 kg / 3,536 lbs	1,154 L / 305 Gallons
Dry weight	Filled weight	Avg spa Water capacity





Maximus



6	2,600 x 2,200 x 980 mm	99	40 Amp
People	Dimensions	Total jets	Power supply
~~	K 7 L 7	0	4

Seat layout	Control	Heater	Pumps	Circulation pump
5 seats + 1 loungers	Spa Touch 2T	3 kw	2 x 2 HP 2 x 3HP	1 x 0.35 HP

Dry weight	Filled weight	Avg spa Water capacity
510 kg / 1,124 lbs	2,100 kg / 4,629 lbs	1,590 L / 420 Gallons







Luxury range

The Ultimate in perfection

For those who demand the best, the Luxury range represents the pinnacle of spa craftsmanship and technology:

PlatinumRevive red light therapy: Exclusive to the Luxury range, this world-first system combines red light therapy with foot jets for targeted reflexology (availble on selected models).

PlatinumPure quadruple purity: Also exclusive to the Luxury range, UV sanitisation, Ozone, and the PlatinumPure Mineral Ioniser deliver the cleanest water possible.

7" Personalised Platinum* spa touch: Intuitive controls allow effortless adjustment of your spa settings.

PlatinumMelody sound system: Experience top-tier audio with a subwoofer, Transducers, Balboa BBA amplifier, and premium speakers.

LED corner panels: Ambient lighting adds to the spa's atmosphere.

Wi-Fi Enabled: Control your spa from anywhere with built-in Wi-Fi. **PlatinumGuru**: Ensures your water remains in perfect condition.

Luxury models: Capri, Portofino, Palermo and Florence with two more arriving in 2025.

Shell colour options



Matte

White Black

Side panel at a glance







People	Dimensions	Total jets	Power supply
%	لا كا لا كا		4

4 seats	P* Spa Touch	3 kw	2 x 3 HP	1 x 0.35 HP
Seat layout	Control	Heater	Pumps	Circulation pump

360 kg / 794 lbs	1,155 kg / 2,546 lbs	795 L / 210 Gallons
Dry weight	Filled weight	Avg spa Water capacity





Florence



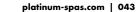
People 6	Dimensions 2,000 x 2,000 x 940 mm	Total jets	Power supply 32 Amp
~	ベ オ ピソ	0	4

Seat layout	Control	Heater	Pumps	Circulation pump
5 seats + 1 lounger	P* Spa Touch	3 kw	2 x 3 HP	1 × 0.35 HP

Dry weight	Filled weight	Avg spa Water capacity
430 kg / 948 lbs	1,527 kg / 3,366 lbs	1,097 L / 290 Gallons







Luxury steps Filter required SS01 x 2

7	2,100 x 2,100 x 940 mm	50	32 Amp
People	Dimensions	Total jets	Power supply
?	ベ オ ビ ソ	0	4


Seat layout	Control	Heater	Pumps	Circulation pump
7 seats	P* Spa Touch	3 kw	2 x 3 HP	1 x 0.35 HP

450 kg / 992 lbs	1,605 kg / 3,538 lbs	1,155 L / 305 Gallons
Dry weight	Filled weight	Avg spa Water capacity





Positano



6	2,100 x 2,100 x 940 mm	62	32 Amp
People	Dimensions	Total jets	Power supply
~	ς д ∠ У		4


Seat layout	Control	Heater	Pumps	Circulation pump
5 seats + 1 lounger	P* Spa Touch	3 kw	2×3HP	1 X U.33 HP

Dry weight	Filled weight	Avg spa Water capacity
450 kg / 992 lbs	1,605 kg / 3,538 lbs	1,155 L / 305 Gallons





Portofino



People	Dimensions	Total jets	Power supply
reople	/ Dimensions	ioial jets	rower supply

4 seats + 1 lounger	P* Spa Touch	3 kw	3 x 3 HP	1 x 0.35 HP
Seat layout	Control	Heater	Pumps	Circulation pump

510 kg / 1,124 lbs	1,760 kg / 3,880 lbs	1,250 L / 330 Gallons
Dry weight	Filled weight	Avg spa Water capacity





Palermo



People	Dimensions	Total jets	Power supply 32 Amp	
%	K 7		4	

Seat layout	Control	Heater	Pumps	Circulation pump
6 seats	P* Spa Touch	3 kw	3 x 3 HP	1 × 0.35 HP

510 kg / 1,124 lbs	1,760 kg / 3,880 lbs	1,250 L / 330 Gallons
Dry weight	Filled weight	Avg spa Water capacity





Platinum swim spas

Ultimate in fitness and relaxation

Elevate your wellness with Platinum Swim Spas, where fitness and luxury combine in one exceptional package. Designed for all abilities, our swim spas provide a versatile aquatic experience—whether you're swimming against an adjustable current for a full-body workout, relaxing with hydrotherapy, or enjoying family fun.

With powerful swim currents, advanced jet systems, and spacious layouts, Platinum swim spas offer the perfect blend of exercise, therapy, and leisure. Transform your backyard into a year-round retreat for fitness and relaxation, tailored to your lifestyle.

Shell colour options



Side panel at a glance









Filter required SS01 x 2



10	4,300 x 2,250 x 1,200 mm	38	40 Amp
People	Dimensions	Total jets	Power supply
%	ベス ピソ		4

9 seats + 1 lounger	Spa Touch 2T	3 kw	2 x 2 HP	2 x 3 HP	1 × 0.35 HP
Seat layout	Control	Heater	Pumps	S Pumps	Circulation pump

850 kg / 1,874 lbs	6,650 kg / 14,661 lbs	5,800 L / 1,532 Gallons
Dry weight	Filled weight	Avg spa Water capacity



4	5,700 x 2,250 x 1,500 mm	42	40 Amp
People	Dimensions	Total jets	Power supply
~	ベ オ ビ ソ	0	4

2 seats + 1 loungers	Spa Touch 2T	3 kw	1 x 3 HP	3 x 3 HP	1 x 1 HP
Seat layout	Control	Heater	Pumps	S Pumps	Circulation pump

850 kg / 1,874 lbs	12,350 kg / 27,227 lbs	11,500 L / 3,036 Gallons
Dry weight	Filled weight	Avg spa Water capacity





3	4,500 x 2,250 x 1,500 mm	22	40 Amp
People	Dimensions	Total jets	Power supply
~	K 7 L 7		4

2 seats	Spa Touch 2T	3 kw	2 x 2 HP	2 x 3 HP	1 x 1 HP
Seat layout	Control	Heater	Pumps	S Pumps	Circulation pump

810 kg / 1,786 lbs	7,310 kg / 16,116 lbs	6,500 L / 1,717 Gallons
Dry weight	Filled weight	Avg spa Water capacity

Helios



200	К Л К У	0	4
People	Dimensions	Total jets	Power supply
7	5,900 x 2,250 x 1,500 mm	53	2 x 32 Amp

5 seats + 1 lounger	Spa Touch 2T	3 kw	2×2HP	3 x 3 HP	1 x 1 HP 1 x 0.35 HP
Seat layout	Control	Heater	Pumps	S Pumps	Circulation pump

Dry weight	Filled weight	Avg spa Water capacity
1,250 kg / 2,756 lbs	11,450 kg / 25,243 lbs	10,200L / 2,693 Gallons



Comparison tables

Deluxe range

	Tahiti	Reims	St. Tropez	Seville	Нарру	Refresh	Palma
People	4	6	6	7	5	6	6
Seat layout	4 seats	5 seats + 1 Lounger	6 Seats	6 Seats	3 seats + 2 Loungers	5 seats + 1 Lounger	5 seats + 1 Lounger
Dimensions (mm/inch) (Subject to Change)	2,130 x 1650 x 870 84 x 65 x 34	2,000 x 2,000 x 800 79 x 79 x 31	2,000 x 2,000 x 800 79 x 79 x 31	2,000 x 2,000 x 900 79 x 79 x 35	2,000 x 2,000 x 900 79 x 79 x 35	2,000 x 2000 x 900 79 x 79 x 35	2,000 x 2,000 x 900 79 x 79 x 35
Total jets	35	25	25	48	47	49	83
Jets break down	1 x L 11 x M 23 x S	2×L 17×M 6×S	2 x L 21 x M 2 x S	5×L 13×M 30×S	7×L 12×M 28×S	5×L 14×M 30×S	7×L 14×M 62×S
Dry weight	251 kg / 553 lbs	258 kg / 569 lbs	258 kg / 569 lbs	306 kg / 675 lbs	304 kg / 670 lbs	306 kg / 675 lbs	336 kg / 741 lbs
Filled weight	1,151 kg / 2,538 lbs	1,258 kg / 2,773 lbs	1,258 kg / 2,773 lbs	1,306 kg / 2,879 lbs	1,304 kg / 2,875 lbs	1,306 kg / 2,879 lbs	1,336 kg / 2,945 lbs
Water capacity	900L / 238 Gallons	1,000 L / 264 Gallons	1,000 L / 264 Gallons	1,000 L / 264 Gallons	1,000 L / 264 Gallons	1,000 L / 264 Gallons	1,000 L / 264 Gallons
Lighting	Internal + Logo light	Internal + Logo light	Internal + Logo light	Internal + Logo light	Internal + Logo light	Internal + Logo light	Internal + Logo light
Controls	TP500	TP500	TP500	TP500	TP500	TP500	TP500
Insulation	PPS*	PPS*	PPS*	PPS*	PPS*	PPS*	PPS*
Circulation pump	WTC50M 0.35HP	WTC50M 0.35HP	WTC50M 0.35HP	WTC50M 0.35HP	WTC50M 0.35HP	WTC50M 0.35HP	WTC50M 0.35HP
Pumps (HP)	SW LP200 2HP	SW LP200 2HP	SW LP200 2HP	2 x SW LP200 2HP	2 x SW LP200 2HP	2 x SW LP200 2HP	2 x SW LP300 3HP
Heater	2 kw	2 kw	2 kw	3 kw	3 kw	3 kw	3 kw
Electrical requirements	13 Amp	13 Amp	13 Amp	32 Amp	32 Amp	32 Amp	32 Amp
Music system	Bluetooth	Bluetooth	Bluetooth	Bluetooth	Bluetooth	Bluetooth	Bluetooth
Water care system	SW Ozone	SW Ozone	SW Ozone	SW Ozone	SW Ozone	SW Ozone	SW Ozone
Water features	Deluxe Features	Deluxe Features	Deluxe Features	Deluxe Features	Deluxe Features	Deluxe Features	Deluxe Features
Filtration	SS01 x 2 - 50 sq ft	SS01 x 2 - 50 sq ft	SS01 x 2 - 50 sq ft	SS01 x 2 - 50 sq ft	SS01 x 2 - 50 sq ft	SS01 x 2 - 50 sq ft	SS01 x 2 - 50 sq ft

Premium range

	Topaz	Santorini	Kenya	Barcelona	Tokyo	Onyx	Maximus	Colombo	Oslo
People	3	6	5	5	6	5	7	7	7
Seatlayout	1 seat + 2 loungers	5 seats + 1 lounger	3 seats + 2 loungers	3 seats + 2 loungers	5 seats + 1 lounger	3 seats + 2 loungers	5 seats + 1 lounger	7 seats	7 seats
Dimensions (mm/inch) (Subject to Change)	2,200 x 1,560 x 900 87 x 61 x 35	2,100 x 2,100 x 940 83 x 83 x 37	2,100 x 2,100 x 940 83 x 83 x 37	2,230 x 2,230 x 940 88 x 88 x 37	2,230 x 2,230 x 940 88 x 88 x 37	2,200 x 2,200 x 940 87 x 87 x 37	2,600 x 2,200 x 980 102 x 87 x 39	2,100 x 2,100 x 950 83 x 83 x 37	2,300 x 2,300 x 950 91 x 91 x 37
Total jets	64	52	52	86	89	90	99	48	64
Jets break down	10 x L 9 x M 45 x S	1 x XL 11 x L 18 x M 22 x S	1 x XL 10 x L 15 x M 26 x S	2 × XL 15 × L 8 × M 61 × S	2 x X L 13 x L 7 x M 67 x S	2 x X L 10 x L 8 x M 70 x S	2 x XL 20 x L 9 x M 68 x S	17 x L 9 x M 22 x S	23 x L 14 x M 27 x S
Dry weight	250 kg / 551 lbs	450 kg / 992 lbs	450 kg / 992 lbs	490 kg / 1,080 lbs	490 kg / 1,080 lbs	490 kg / 1,080 lbs	510 kg / 1,124 lbs	450 kg / 992 lbs	490 kg / 1,080 lbs
Filled weight	1,045 kg / 2,304 lbs	1,604 kg / 3,536 lbs	1,604 kg / 3,536 lbs	1,740 kg / 3,836lbs	1,740 kg / 3,836 lbs	1,740 kg / 3,836 lbs	2,100 kg / 4,629 lbs	1,604 kg / 3,536 lbs	1,740 kg / 3,836 lbs
Water capacity	795 L / 210 Gallons	1,154 L / 305 Gallons	1,154 L / 305 Gallons	1,250 L / 330 Gallons	1,250 L / 330 Gallons	1,250 L / 330 Gallons	1,590 L / 420 Gallons	1,154 L / 305 Gallons	1,250 L / 330 Gallons
Lighting	Internal / Corner and Logo Light	Internal / Corner and Logo Light	Internal / Corner and Logo Light	Internal / Corner and Logo Light	Internal / Corner and Logo Light	Internal / Corner and Logo Light	Internal / Corner and Logo Light	Internal / Corner and Logo Light	Internal / Corner and Logo Light
Controls	Spa Touch 2T	Spa Touch 2T	Spa Touch 2T	Spa Touch 2T	Spa Touch 2T	Spa Touch 2T	Spa Touch 2T	Spa Touch 2T	Spa Touch 2T
Insulation	PPS*	PPS*	PPS*	PPS*	PPS*	PPS*	PPS*	PPS*	PPS*
Circulation pump	WTC50M 0.35HP	WTC50M 0.35HP	WTC50M 0.35HP	WTC50M 0.35HP	WTC50M 0.35HP	WTC50M 0.35HP	WTC50M 0.35HP	WTC50M 0.35HP	WTC50M 0.35HP
Pumps (HP)	2 x SW LP300 3HP	2 x SW LP300 3HP	2 x SW LP300 3HP	3 x SW LP300 3HP	3 x SW LP300 3HP	4 x SW LP200 2HP	2 x SW LP200 2HP 2 x SW LP300 3HP	2 x SW LP200 2HP	3 x SW LP300 3HP
Heater	3 kw	3 kw	3 kw	3 kw	3 kw	3 kw	3 kw	3 kw	3 kw
Electrical requirements	32 Amp	32 Amp	32 Amp	32 Amp	32 Amp	40 Amp	40 Amp	32 Amp	32 Amp
Music system	Bluetooth	Bluetooth	Bluetooth	Bluetooth	Bluetooth	Bluetooth	Bluetooth	Bluetooth	Bluetooth
Water care system	SW Ozone	SW Ozone	SW Ozone	SW Ozone	SW Ozone	SW Ozone	SW Ozone	SW Ozone	SW Ozone
Water features	Premium Features	Premium Features	Premium Features	Premium Features	Premium Features	Premium Features	Premium Features	Premium Features	Premium Features
Filtration	SS01 x 2 - 50 sq ft	SS01 x 2 - 50 sq ft	SS01 x 2 - 50 sq ft	SS01 x 2 - 50 sq ft	SS01 x 2 - 50 sq ft	SS01 x 2 - 50 sq ft	SS01 x 2 - 50 sq ft	SS01 x 2 - 50 sq ft	SS01 x 2 - 50 sq ft

Luxury range

	Capri	Florence	Sicily	Positano	Portofino	Palermo
People	4	6	7	6	5	6
Seat layout	4 seats	5 seats + 1 lounger	7 seats	5 seats + 1 lounger	4 seats + 1 lounger	6 seats
Dimensions (mm/inch) (Subject to Change)	2,000 x 1,700 x 930 79 x 67 x 35	2,000 x 2,000 x 940 79 x 79 x 37	2,100 x 2,100 x 940 83 x 83 x 37	2,100 x 2,100 x 940 83 x 83 x 37	2,300 x 2,300 x 950 91 x 91 x 37	2,300 x 2,300 x 950 91 x 91 x 37
Total jets	49	67	50	62	66	61
Jets break down	1 x XL 5 x L 29 x M 14 x S	1 x XL 6 x L 31 x M 29 x S	9×L 24×M 17×S	2 x XL 6 x L 28 x M 26 x S	2 x XL 6 x L 32 x M 26 x S	4 x L 36 x M 21 x S
Dry weight	360 kg / 794 lbs	430 kg / 948 lbs	450 kg / 992 lbs	450 kg / 992 lbs	510 kg / 1,124 lbs	510 kg / 1,124 lbs
Filled weight	1,155 kg / 2,546 lbs	1,527 kg / 3,366 lbs	1,605 kg / 3,538 lbs	1,605 kg / 3,538 lbs	1,760 kg / 3,880 lbs	1,760 kg / 3,880 lbs
Water capacity	795 L / 210 Gallons	1,097 L / 290 Gallons	1,155 L / 305 Gallons	1,155 L / 305 Gallons	1,250 L / 330 Gallons	1,250 L / 330 Gallons
Lighting	Internal / Corner and Logo Light					
Controls	Platinum Spa Touch					
Insulation	PPS+*	PPS+*	PPS+*	PPS+*	PPS+*	PPS+*
Circulation pump	WTC50M 0.35HP					
Pumps (HP)	2 x SW LP300 3HP	3 x SW LP300 3HP	3 x SW LP300 3HP			
Heater	3 kw					
Electrical requirements	32 Amp					
Music system	WiFi + Subwoofer + Transducers					
Water care system	PlatinumPure	PlatinumPure	PlatinumPure	PlatinumPure	PlatinumPure	PlatinumPure
Water features	Luxury Features	Luxury Features	Luxury Features	Luxury Features	Luxury Features	Luxury Features
Filtration	SS01 x 2 - 50 sq ft					

^{*}Platinum Premium Shield Plus

Swim spas

	Titan	Eros	Zelus	Helios
People	10	3	4	6
Seat layout	9 seats + 1 lounger	2 seats + Swimmer	2 seats + 1 lounger + Swimmer	5 seats + 1 lounger + Swimmer
Dimensions (mm/inch) (Subject to Change)	4,300 x 2,250 x 1,200 169 x 89 x 47	4,500 x 2,250 x 1,500 177 x 89 x 59	5,700 x 2,250 x 1,500 224 x 89 x 59	5,900 x 2,250 x 1,500 232 x 89 x 59
Total jets	38	61	42	53
Jets break down	2 x River Jets 12 x L 12 x M 12 x S	3 × River Jets 5 × L 6 × M 8 × S	3 x River Jets 2 x XL 6 x L 9 x M 22 x S	3 x River Jets 1 x XL 8 x L 21 x M 20 x S
Dry weight	850 kg / 1,874 lbs	810 kg / 1,786 lbs	850 kg / 1,874 lbs	1,250 kg / 2,756 lbs
Filled weight	6,650 kg / 14,661 lbs	7,310 kg / 16,116 lbs	12,350 kg / 27,227 lbs	11,450 kg / 25,243 lbs
Water capacity	5,800 L / 1,532 Gallons	6,500 L / 1,717 Gallons	11,500 L / 3,036 Gallons	10,200 L / 2693 Gallons
Lighting	Internal and Logo Light	Internal and Logo Light	Internal and Logo Light	Internal and Logo Light
Controls	Spa Touch 2T	Spa Touch 2T	Spa Touch 2T	2 x Spa Touch 2T
Insulation	PPS*	PPS*	PPS*	PPS*
Circulation pump	WCA100 1.0 HP	WCA100 1.0 HP	WCA100 1.0 HP	WCA100 1.0 HP + WTC50M 0.35HP
Pumps (HP)	2 x SW LP300 3HP + 2 x SW LP200 2HP	2 x SW LP300 3HP + 2 x SW LP200 2HP	4 x SW LP300 3HP	3 x SW LP300 3HP + 2 x SW LP200 2HP
Heater	3 kw	3 kw	3 kw	3 kw
Electrical requirements	32 Amp	40 Amp	40 Amp	2 x 32 Amp
Music system	Bluetooth	Bluetooth	Bluetooth	Bluetooth
Water care system	SW Ozone	SW Ozone	SW Ozone	SW Ozone
Water features	Premium Features	Premium Features	Premium Features	Premium Features
Filtration	SS01 x 2 - 50 sq ft	SS01 x 2 - 50 sq ft	SS01 x 2 - 50 sq ft	SS01 x 2 - 50 sq ft

The perfect accessories for your purchase

Elevate your Platinum spas hot tub experience with accessories designed to enhance both function and style. Our carefully selected range adds outstanding value, providing useful features without ever compromising on aesthetics—so your relaxation space is as stylish as it is comfortable.



Cover Lifters

Our patented cover lifter systems make opening and closing the spa cover simple, helping maintain your hot tub, extending the life of your cover, and, most importantly, making it easier for you to enjoy your Hot Spring spa every day.

VX2 Cover Lifter

The VX2 Cover Lifter is a premium, high-quality accessory designed to make removing and replacing your hot tub cover a breeze. Engineered for ease of use, the VX2 is perfect for hot tub owners who want to enjoy their spa without the hassle of handling a bulky, heavy cover. This best-selling cover lifter combines functionality with thoughtful design features, ensuring that you can effortlessly manage your hot tub cover while protecting it from damage. With the added convenience of integrated towel and robe hooks, the VX2 is a must-have addition to any hot tub setup.



Undermount

The Under-mount - Cover Support is a practical and efficient solution designed to streamline the process of managing your hot tub cover. Engineered for convenience, this cover lifter sits neatly underneath your hot tub, offering robust support while minimising the effort required to lift and lower the cover. The Cover Lifter combines functionality with a space-saving design, making it an ideal choice for hot tub owners who want a reliable, easy-to-use accessory that enhances both the longevity of their cover and the overall hot tub experience

Caddy Cover Lifter

Caddy Cover Lifter - JZ001 is a versatile and practical solution designed to enhance your hot tub experience. Engineered with a focus on convenience and durability, this cover lifter simplifies the task of removing and replacing your hot tub cover, allowing you to enjoy your spa with minimal effort. The JZ001 combines robust construction with a sleek design, ensuring it not only performs well but also complements the aesthetic of your hot tub area. This lifter is an essential accessory for any hot tub owner looking for a reliable and easy-to-use cover management solution

Frequently Asked Questions

Hot tub FAQs

What is a 13 amp or Plug and Play hot tub?

Plug and play hot tubs are suitable for areas where you are unable to get a 40 amp Power supply to it. A 13 amp hot tub will run off a standard 3 pin plug, which will need be sourced and supplied by you. The hot tub needs to have its own circuit from the main distribution board, the supply should not be shared. You will need to install a 13 amp outdoor waterproof plug socket with RCD protection. For full details of the Electrical requirements, check with your hot tub retailer.

What is a 32 amp hot tub?

The larger the hot tub the more power and electrical current that is needed. When you go up to three or four pumps for hot tubs you may be looking at a 40-amp feed. There is no such thing as a 32-amp hot tub. 32 amps is the amount of power that is required to run a standard hot tub that will have a heater and a couple of pumps running simultaneously. With a 32 amp you could use it for three or four hours and your heater won't turn off and the temperature will remain the same.

How many seats do I need?

This is different for each customer depending on who will be using it – a couple, family or friends. Even if there will only be two people using the hot tub, different options of seats will allow you to soothe different muscles. You may also require a greater number of loungers rather than seats. We have varying options and can help you decide.

How often should I drain my hot tub?

How often you drain your hot tub depends on a number of factors, including how frequently the spa is used, the quality of the water used to fill it, and how well the water is maintained. For optimum performance, we generally advise draining, cleaning, and refilling the hot tub every three to four months.

I would like to sink my hot tub into the decking, is this possible?

We do not advise you to position your hot tub with decking built around it or underground as it can significantly impact future maintenance requirements. If you wish to do this, we advise you consult a structural engineer to ensure that your decking is capable of safely and adequately supporting the full weight of your hot tub when in use. The hot tub should be 200mm proud of the top of the decking to allow for the cover to clip onto the side.

What are the access requirements?

It is the customer's responsibility to ascertain whether there is adequate space for the delivery of the hot tub. You must have a minimum width of 1m and a minimum height of 2.4m. Please check the full access requirements with your hot tub retailer.

Swim spa FAQs

Does my swim spa come with a drainage outlet?

Yes, your swim spa does come with a drainage outlet that is located at the bottom of the swim spa. However, a quicker way to drain your swim spa would be with a submersible pump.

How hot does a swim spa get?

The water temperature can be set up to 40 degrees. The ideal water temperature for swimming is around 30 degrees but aquatic therapy should be up to 33 degrees. If you want to lounge in the therapy seats and relax then we recommend you set it to 37.5 degrees.

In the swim spas which have dual temperature units, where there is a barrier between the swim area and the hot tub; the hot tub side of the unit can be heated to 40 degrees.

Can someone sit in a seat whilst another person is swimming?

Yes, you may get a little wet from any splashes but sit back, relax and enjoy watching them swim or workout.







Real customers, Real relaxation

At Platinum spas, we're proud to see our hot tubs becoming the centrepiece of so many homes. Whether it's a stylish city garden, a cosy countryside retreat, or a modern outdoor living space, our hot tubs bring a touch of luxury and relaxation to any setting. These real-life installations showcase just how versatile and beautifully integrated a Platinum Spa can be in your personal space.

Each Platinum Spa is designed with innovation and craftsmanship, transforming your outdoor area into a private haven for wellness and rejuvenation. Our customers continue to inspire us with how they've made our spas their own, creating spaces for relaxation, entertainment, and family time.

What our customers say

"We couldn't be happier with our Platinum Spa. It's the perfect way to unwind after a long day, and the jets are incredible for soothing sore muscles. The whole family loves it, and it looks stunning in our garden!"

Sophie and James T.

"Our hot tub has truly transformed our outdoor space. We installed it on our decking, and it's become the focal point for gatherings with friends. The build quality is exceptional, and the massage functions are beyond anything we've experienced before."

- Darren P., Surrey

"I love how the Platinum Spa has enhanced our wellness routine. We use it almost every evening to relax, and the water is always crystal clear with minimal effort. It's the best investment we've made for our home."

– Laura M.

"I was amazed at how seamlessly the spa integrated into our patio. It looks elegant and offers a five-star experience right in our garden. The customisable jets are a real game changer for getting the perfect massage."

– Rebecca and David H.





















Experience relaxation worldwide with our products

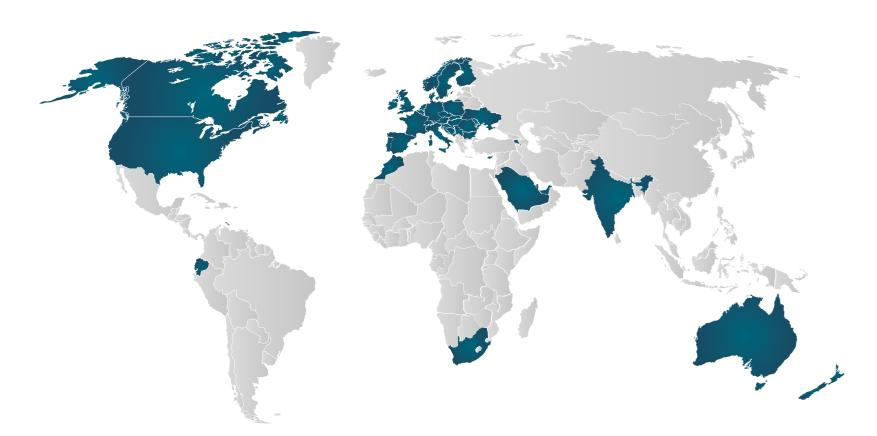
With our hot tubs, you're never far from a slice of pure relaxation. Whether

you're in the rolling hills of the UK, the bustling cities of the United States, or the
scenic landscapes of Norway, you're in good company – and fully supported

ilica	Trance	rolana	Cround	rilliana	1 tol way
ngdom	Spain	Portugal	Denmark	Romania	Czech
nited States	Netherlands	Belgium	Canada	Morocco	Cyprus
ermany	Austria	Slovenia	Australia	Switzerland	Ireland

We take pride in offering reliable hot tub experiences across the globe. Our team stands by your side every step of the way, bringing you the best in comfort, quality, and service. Join the countless happy customers in over 40 countries who've found their perfect escape with us, including:

Greece	Bosnia	Ecuador	Armenia	Luxemborg
India	Malta	Dubai	Czech	Latvia
Sweden	Morocco	Moldova	Republic	Macedonia
Slovakia	New Zealand	Serbia	Bulgaria	Lithuania



Rediscover relaxation with a brand you can trust – no matter where you are. Let us bring comfort to your corner of the world

Getting in touch

For more information please speak to our friendly and dedicated team members.

Find & follow us on





Retailer information

